

PDM: Rev:B STATUS:Rele

STATUS: Released Pr

NO. OF	CAT.	DIMEN	ISIONS (NO	OTE1)	
CONTACTS (n)	RIGHT ANGLE TYPE	STRAIGHT TYPE	A ± 0.3	B ± 0.1	C ± 0.3
4	HLW 4 R-2A7LF	HLW 4 S-2A7LF	6.6	5.12	3.0
5	HLW 5 R-2A7LF	HLW 5 S-2A7LF	7.6	6.12	4.0
6	HLW 6 R-2A7LF	HLW 6 S-2A7LF	8.6	7.12	5.0
7	HLW 7 R-2A7LF	HLW 7 S-2A7LF	9.6	8.12	6.0
8	HLW 8 R-2A7LF	HLW 8 S-2A7LF	10.6	9.12	7.0
9	HLW 9 R-2A7LF	HLW 9 S-2A7LF	11.6	10.12	8.0
10	HLW 10 R-2A7LF	HLW 10S-2A7LF	12.6	11.12	9.0
11	HLW 11 R-2A7LF	HLW 11S-2A7LF	13.6	12.12	10.0
12	HLW 12 R-2A7LF	HLW 12S-2A7LF	14.6	13.12	11.0
13	HLW 13 R-2A7LF	HLW 13S-2A7LF	15.6	14.12	12.0
14	HLW 14 R-2A7LF	HLW 14S-2A7LF	16.6	15.12	13.0
15	HLW 15 R-2A7LF	HLW 15 S-2A7LF	17.6	16.12	14.0
16	HLW 16 R-2A7LF	HLW 16S-2A7LF	18.6	17.12	15.0
17	HLW 17 R-2A7LF	HLW 17 S-2A7LF	19.6	18.12	16.0
18	HLW 18 R-2A7LF	HLW 18S-2A7LF	20.6	19.12	17.0
19	HLW 19 R-2A7LF	HLW 19 S-2A7LF	21.6	20.12	18.0
20	HLW 20 R-2A7LF	HLW 20 S-2A7LF	22.6	21.12	19.0
21	HLW 21 R-2A7LF	HLW 21 S-2A7LF	23.6	22.12	20.0
22	HLW 22 R-2A7LF	HLW 22S-2A7LF	24.6	23.12	21.0
23	HLW 23 R-2A7LF	HLW 23S-2A7LF	25.6	24.12	22.0
24	HLW 24 R-2A7LF	HLW 245-2A7LF	26.6	25.12	23.0
25	HLW 25 R-2A7LF	HLW 25 S-2A7LF	27.6	26.12	24.0
26	HLW 26 R-2A7LF	HLW 26S-2A7LF	28.6	27.12	25.0
27	HLW 27 R-2A7LF	HLW 27 S-2A7LF	29.6	28.12	26.0
28	HLW 28 R-2A7LF	HLW 28S-2A7LF	30.6	29.12	27.0
29	HLW 29 R-2A7LF	HLW 29 S-2A7LF	31.6	30.12	28.0
30	HLW 30 R-2A7LF	HLW 30S-2A7LF	32.6	31.12	29.0
31	HLW 31 R-2A7LF	HLW 31 S-2A7LF	33.6	32.12	30.0
32	HLW 32 R-2A7LF	HLW 32 S-2A7LF	34.6	33.12	31.0

CAT. NO. HLW (n) R - 2A7 LF SERIES -NO. OF CONTACTS R: RIGHT ANGLE TYPE S: STRAIGHT TYPE VARIATION LEAD FREE -

1. SEE PART DRAWINGS FOR DIMENSIONS A~C.

surface 58 mat'l. code projection product family CODE 58PF/QF JΡ ISO 1302 V tolerances unless otherwise specified title ecn no dr date CAT NO. TABLE FOR J05-0775 11/16/'05 H.T mm 1mm SPACING CONNECTOR angles J06-0449 H.T 11/2/'05 linear (Cat. No. HLW__R/S-2A7LF) scale sheet 1 of 1 size dwg no 11/2/66 11/2/26 JSA 96830 Α4 chr Shouji 11/2/06 type Product Customer Drawing appd Rev sheet revision В index sheet

PDM: Rev:B

NOTES

JSA96831,96832,93382,93383

STATUS: Released

Printed: Feb 20, 2008

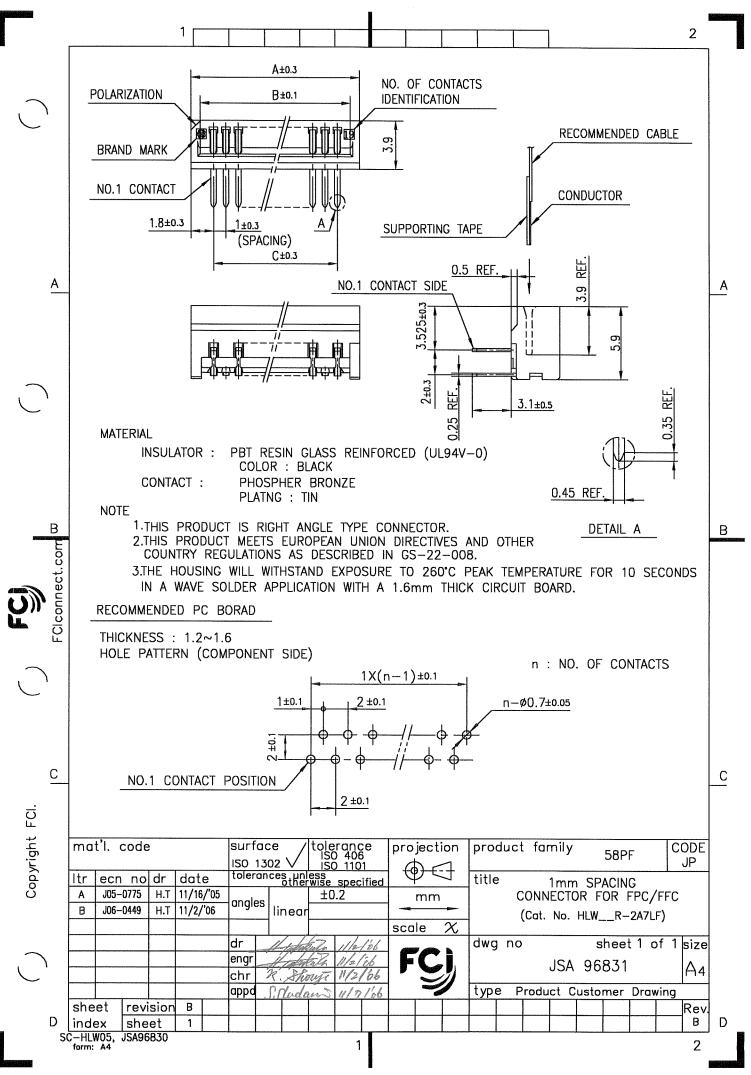
2

С

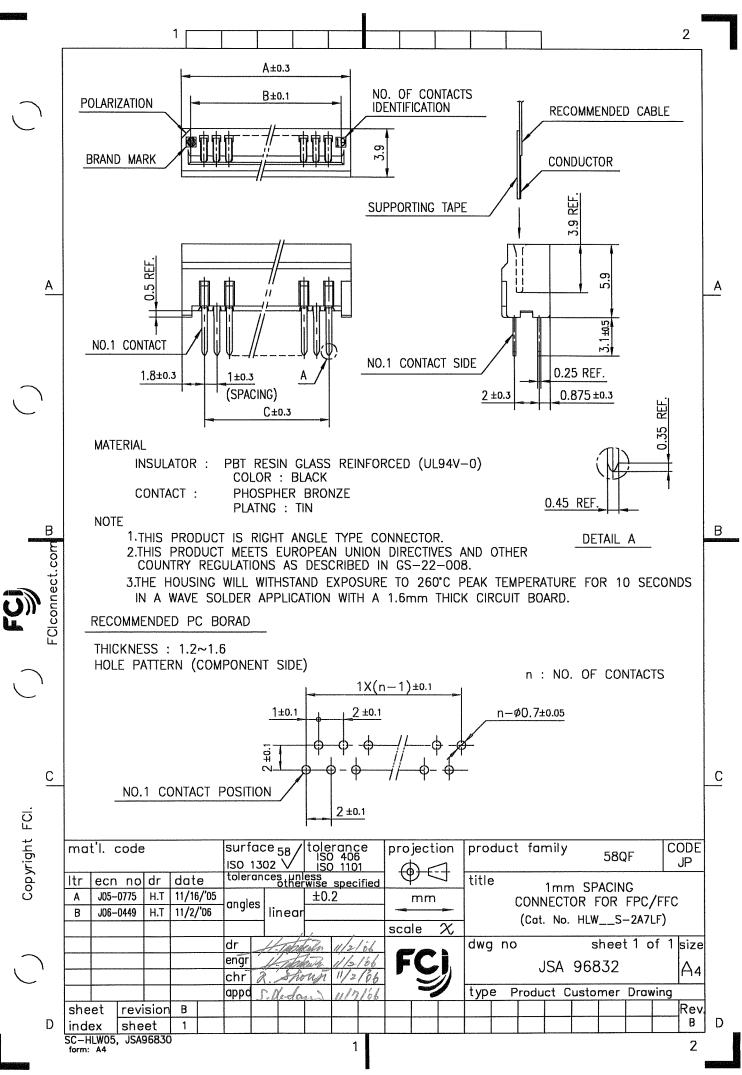
В

С

Α



PDM: Rev:B STATUS: Released Printed: Feb 20, 2008



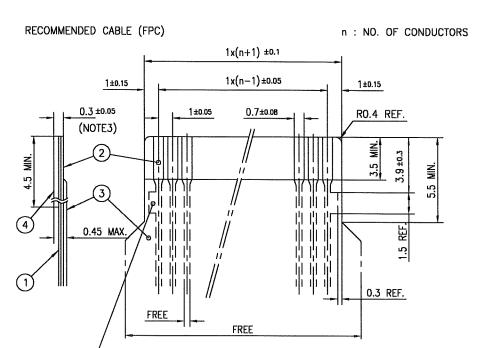
PDM: Rev:B STATUS: Released

ΓUS:**Released** Printed: Feb 20, 2008



Α

В



PT. NO.	DESCRIPTION	MATERIAL	THICKNESS (μm)
1	BASE FILM	POLYIMIDE OR POLYESTER OR EQUIVALENT	25
2	CONDUCTOR	COPPER FOIL (PLATING : SOLDER 1 µm MIN.)	35
3	OVERLAY	POLYIMIDE OR POLYESTER OR EQUIVALENT	
4	SUPPORTING TAPE	POLYESTER OR POLYMIDE OR EQUIVALENT	188

INSERTION INSPECTION MARK

NOTES

Α

<u>C</u>

D

Copyright FCI.

- 1. NO BURR AT EACH PORTION.
- 2. NO PEELING IN COMMON USE.
- 3. TOTAL THICKNESS LIMIT OF EACH MATERIAL (INCLUDING ADHESIVE AGENT) IS SPECIFIED.

ma	t'l. code	•		surfac ISO 13		tole ISC ISC	rance 0 406 0 1101	projec	tion	produ	ıct fam	ily	58PF,	/QF	CODE JP
ltr	ecn no	dr	date	toleran	ces un other	ess wise	specified	\P_	\Box	title			***************************************		
AA	J05-0270	H.T	5/11/'05	angles				mr	n]	RECOM	MENDE	D CAE	BLE (FI	PC)
AB	J06-0449	H.T	11/2/'06	ullyles	linear						(Cat. N	lo. HL	WR/	S)
						,		scale	χ						,
				dr	4-1116	RATER	11/2/06		B. A.	dwg	no		shee	t 1 of	1 size
				engr	f-nich	leste.	11/2/68	FC			.1	SA 9	3382		\ \ \ \ .
				chr /	R. 8/10	rye	11/2/66					J/\ J	0002		A4
				appd	P. Unda	hans	117/66	400		type	Produc	t Cus	tomer	Drawir	g
she	et rev	ision	AB												Rev
inde	ex she	et	1												AB

form: A4

PDM: Rev:AB

STATUS: Released

Printed: Feb 20, 2008

С

D



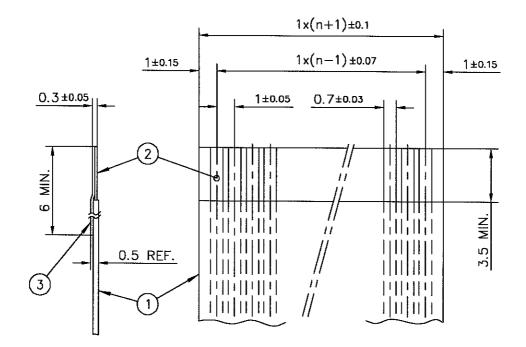
<u>A</u>

В

<u>C</u>

RECOMMENDED CABLE (FFC)

n: NO. OF CONDUCTORS



FC FCIconnect.com

Ç

Copyright FCI.

()

D

A

PT. NO.	DESCRIDTION	MATERIAL	NOTE
1	INSULATOR	FLAME RESISTING POLYESTER OR EQUIVALENT	
2	CONDUCTOR	COPPER FOIL	PLATING : TIN OR SOLDER 1 µm MIN.
3	SUPPORTING TAPE	FLAME RESISTING POLYESTER OR EQUIVALENT	

NOTES

- 1. NO BURR AT EACH PORTION.
- 2. NO PEELING IN COMMON USE.

ma	t'l. code)		surfac		tolerar ISO 40 ISO 11	nce 06 01	projec	tion	prod	uct 1	family		58PF/	'QF	CODE
ltr	ecn no	dr	date			less rwise spe	cified	(4) (\exists	title						I 9'
AA	J050270	H.T	5/11/'05					mn	n		REC	OMMEN	NDED	CABL	E (FI	FC)
AB	J06-0449	H.T	11/2/'06	angles	linear				-		(Ca	ıt. No.	HLW	R/S-	_ `)
						,		scale	χ							,
				dr	Herbi	teals 11/-	2/06			dwg	no		5	heet	1 of	1 size
				engr /	Ktofee R. shi	ruje 11/2	2/06	FÇ				JSA	93	383		Α4
				appd	S. Oleda	m 111	7/66	_		type	Pro	duct C	Custo	mer C	rawir	ıg
she	et revi	sion	AB												-	Rev.
inde	ex she	et	1													AB

orm: A4

2

PDM: Rev:AB

STATUS: Released

Printed: Feb 20, 2008

<u>A</u>

В

C

D

CAT. NO. & DIMENSIONS

NO. OF	CAT.	NO.	DIMEN	ISIONS (NO	TE1)
CONTACTS (n)	RIGHT ANGLE TYPE	STRAIGHT TYPE	A ± 0.3	B ± 0.1	C ± 0.3
4	HLW 4 R-6A7LF	HLW 4 S-6A7LF	6.6	5.12	3.0
5	HLW 5 R-6A7LF	HLW 5 S-6A7LF	7.6	6.12	4.0
6	HLW 6 R-6A7LF	HLW 6 S-6A7LF	8.6	7.12	5.0
7	HLW 7 R-6A7LF	HLW 7 S-6A7LF	9.6	8.12	6.0
8	HLW 8 R-6A7LF	HLW 8 S-6A7LF	10.6	9.12	7.0
9	HLW 9 R-6A7LF	HLW 9 S-6A7LF	11.6	10.12	8.0
10	HLW 10 R-6A7LF	HLW 10S-6A7LF	12.6	11.12	9.0
11	HLW 11 R-6A7LF	HLW 11 S-6A7LF	13.6	12.12	10.0
12	HLW 12 R-6A7LF	HLW 12 S-6A7LF	14.6	13.12	11.0
13	HLW 13R-6A7LF	HLW 13S-6A7LF	15.6	14.12	12.0
14	HLW 14 R-6A7LF	HLW 14 S-6A7LF	16.6	15.12	13.0
15	HLW 15 R-6A7LF	HLW 15 S-6A7LF	17.6	16.12	14.0
16	HLW 16 R-6A7LF	HLW 16 S-6A7LF	18.6	17.12	15.0
17	HLW 17 R-6A7LF	HLW 17 S-6A7LF	19.6	18.12	16.0
18	HLW 18R-6A7LF	HLW 18S-6A7LF	20.6	19.12	17.0
19	HLW 19 R-6A7LF	HLW 19 S-6A7LF	21.6	20.12	18.0
20	HLW 20 R-6A7LF	HLW 20S-6A7LF	22.6	21.12	19.0
21	HLW 21 R-6A7LF	HLW 21 S-6A7LF	23.6	22.12	20.0
22	HLW 22 R-6A7LF	HLW 22 S-6A7LF	24.6	23.12	21.0
23	HLW 23R-6A7LF	HLW 23S-6A7LF	25.6	24.12	22.0
24	HLW 24R-6A7LF	HLW 24 S-6A7LF	26.6	25.12	23.0
25	HLW 25 R-6A7LF	HLW 25 S-6A7LF	27.6	26.12	24.0
26	HLW 26 R-6A7LF	HLW 26 S-6A7LF	28.6	27.12	25.0
27	HLW 27 R-6A7LF	HLW 27 S-6A7LF	29.6	28.12	26.0
28	HLW 28 R-6A7LF	HLW 28 S-6A7LF	30.6	29.12	27.0
29	HLW 29 R-6A7LF	HLW 29 S-6A7LF	31.6	30.12	28.0
30	HLW 30 R-6A7LF	HLW 30 S-6A7LF	32.6	31.12	29.0
31	HLW 31 R-6A7LF	HLW 31 S-6A7LF	33.6	32.12	30.0
32	HLW 32 R-6A7LF	HLW 32S-6A7LF	34.6	33.12	31.0

CAT. NO. HLW (n) R - 6A7 LF SERIES -NO. OF CONTACTS -R: RIGHT ANGLE TYPE S: STRAIGHT TYPE VARIATION -LEAD FREE -

NOTES

1. SEE PART DRAWINGS FOR DIMENSIONS A~C.

			116																i
ma	t'l. coc	le			surfaction 13		tolei ISO ISO	rance 406 1101		project	ion	prod	luct	famil	У	58PI	F/QF	- (JP
ltr	ecn n	o dr	dat	е	tolerar	ces unl	ess wise	specific	ed	\$	7	title		CAT N	NO.	TARLI	F FC)R	
Α	J05-0775	H.T	11/16	5/'05	angles			-		mm	1		1mn	n SPA					
В	J06-0449	H.T	11/2/	'' 06	ungles	linear								t. No.					
										scale	χ		(Cu	t. NO.	I I L. VY	'\/	3-01	17 LF)	
					dr	11-ristrati	ET.	11/2/01	6			dwg	no			she	et 1	of 1	size
					engr chr	<u> 1-74</u> R. Sh	nyr	11/2/6	ć ć	FC				JSA	4 9	6833	3		A4
					appd	S. aud	and	11/4/6	16			type	Pro	oduct	Cus	tome	r Dr	awing	
she	et re	vision	В																Rev.
inde	ex sh	eet	1																В

PDM: Rev:B

SC-HLW06, JSA96834,96835,93626 form: A4

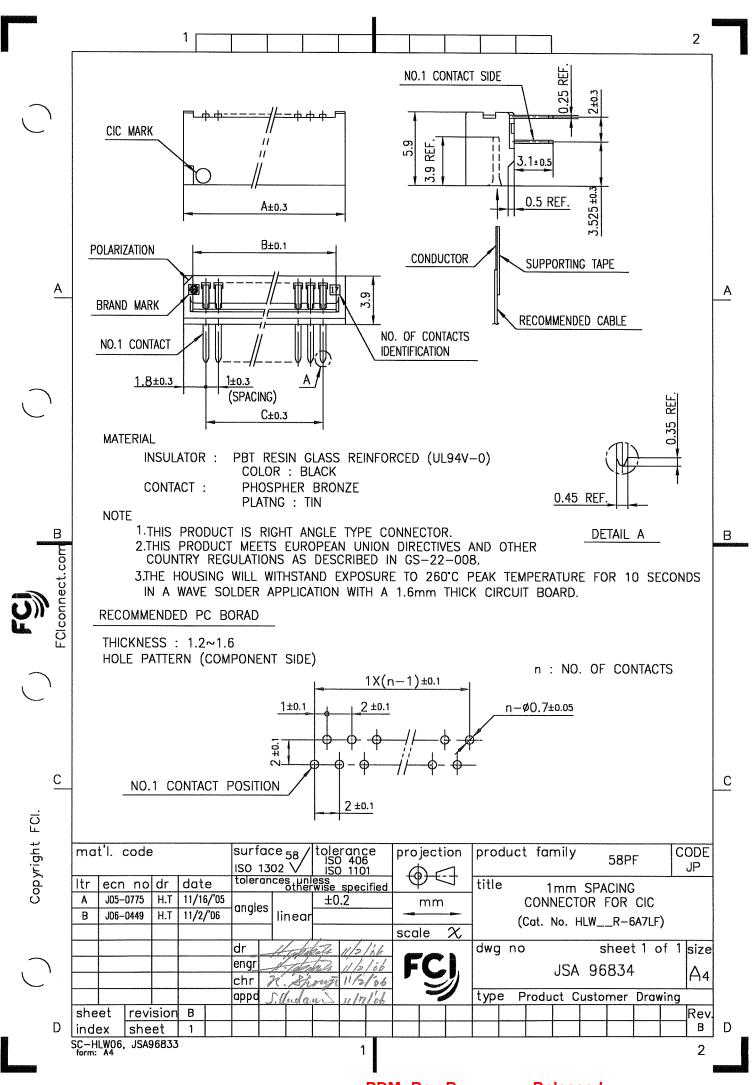
STATUS: Released

Printed: Feb 20, 2008

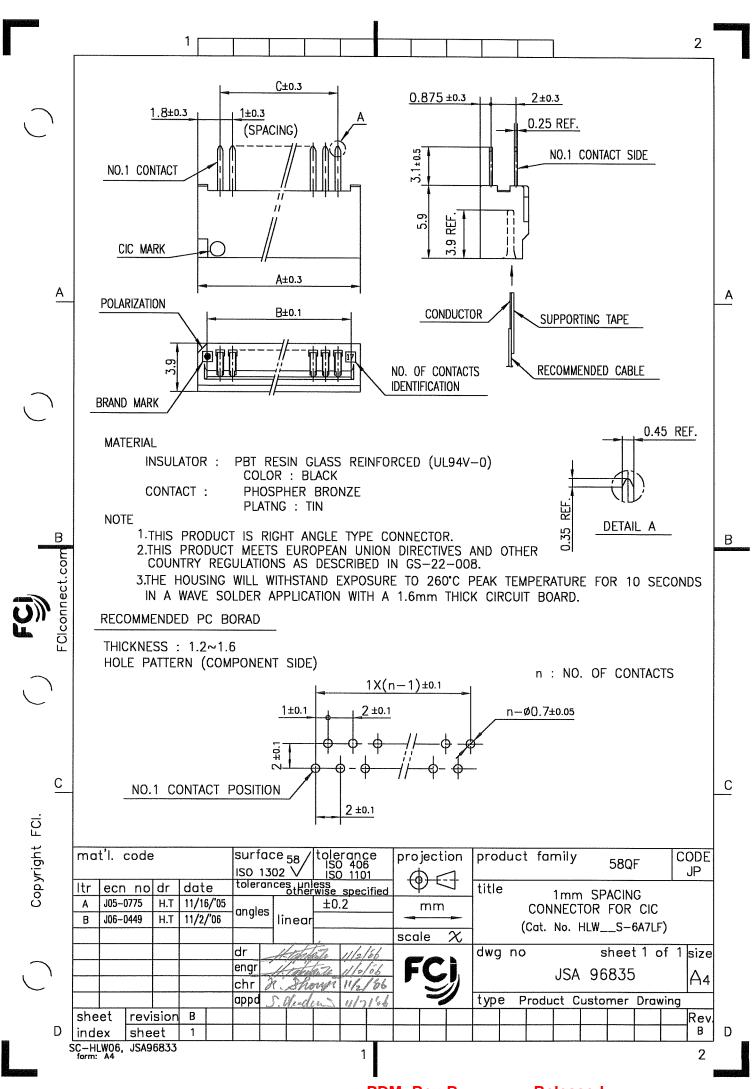
С

Α

Copyright FCI.



PDM: Rev:B STATUS: Released Printed: Feb 20, 2008

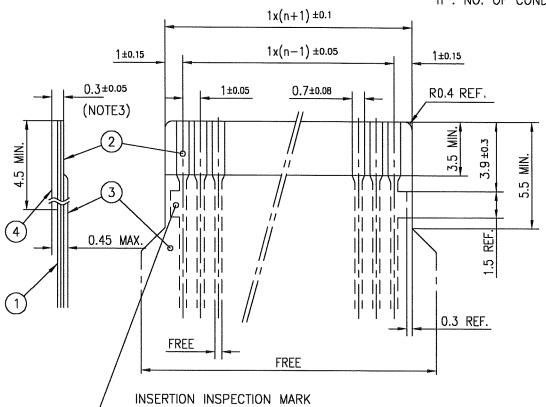


PDM: Rev:B STATUS: Released Printed: Feb 20, 2008





n: NO. OF CONDUCTORS



Α

 \bigcirc

PT. NO.	DESCRIPTION	MATERIAL	THICKNE	SS (µm)
1	BASE FILM	POLYESTER OR EQUIVALENT	75	25
2	CONDUCTOR	CARBON PASTE OVER SILVER PASTE	10	MIN.
3	OVERLAY	POLYIMIDE OR POLYESTER OR EQUIVALENT		***************************************
4	SUPPORTING TAPE	POLYESTER OR POLYMIDE OR EQUIVALENT	188	250

NOTES

- 1. NO BURR AT EACH PORTION.
- 2. NO PEELING IN COMMON USE.
- 3. TOTAL THICKNESS LIMIT OF EACH MATERIAL (INCLUDING ADHESIVE AGENT) IS SPECIFIED.

ma	t'l. cod	е		surf		/	tole	eranc 3 406	e	proje	ectio	on	pro	duc	t far	nily	5	 8PF/	OF.		ODE
<u> </u>				ISO			150	D 110	1	ーゆ		1					Ŭ	0117	U (1		JP
ltr	ecn no	dr	date	toler	anc	es unl	ess wise	spec	ified			J	title	•							
AA	J05-0270	H.T	5/11/1	05 .	- 1					ļ.	nm			F	RECO	мме	NDEC) CA	BLE	(CIC))
AB	J06-0449	H.T	11/2/1	angl	53	linear									(Cat.	No.	HLW.	R/	′S)	l
							,			scale	, 2	$\overline{\chi}$									
				dr	والموسيدي	Latio	teville	11/27	166	4		,	dwg	no	1		S	hee	t 1 o	of 1	size
				engr		Lako k	tur	11/21	166	F (C					.15/	<i>a</i> -	3626	3		١, ١
				chr	X	Shi	rist	11/2	106							0.5/	1 3	JUZ (A4
				appo	J.	Reden	Ens.	11/7	166			,	typ	e F	rodu	ict C	usto	mer	Draw	/ing	
she	et rev	ision	AB																		Rev.
inde	ex sh	eet	1																		AB

form: A4

PDM: Rev:AB

STATUS: Released

Printed: Feb 20, 2008

В

<u>C</u>

Copyright FCI.

С

 \bigcirc

D

Mouser Electronics

Authorized Distributor

Click to View Pricing, Inventory, Delivery & Lifecycle Information:

FCI / Amphenol:

<u>HLW12S-2A7LF HLW13S-2A7LF HLW15S-2A7LF HLW20S-2A7LF HLW21S-2A7LF HLW22S-2A7LF HLW23S-2A7LF HLW24S-2A7LF HLW25S-2A7LF HLW30S-2A7LF HLW32S-2A7LF HLW4R-2A7LF HLW7R-2A7LF HLW7S-2A7LF</u>