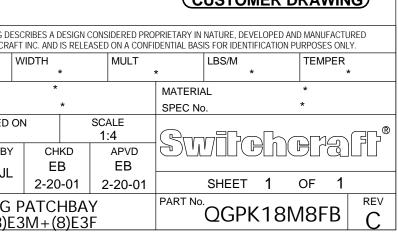
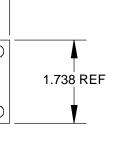
		SEE NOTE 2									
Φ		19.00 REF									
	——E3MSCB (8)——							E3FSCB (8)			
								$\stackrel{\Lambda}{\searrow}$ star symbol denotes critical dimension		TCHCRAFT	
	NOTES:							UNLESS OTHERWISE SPECIFIED 1. ALL DIMENSIONS IN INCHES - TWO PLACE DECIMALS +0.01	SIZE *	W	
	1. SAME AS QGPK116MB EXCEPT (8) PIN + (8) RECEPTACLE CONNECTORS 2. COVER AND MARKING STRIP SHIPPED UNASSEMBLED							- TWO PLACE DECIMALS ±0.01 - THREE PLACE DECIMALS ±0.005 - ANGLES ±1° - ALL DIA. CONCENTRIC WITHIN 0.005 T.I.R.	SPEC No.	USED ON	
			C B	25074 24984	8-10-05 5-4-05	JL JL	TJK JF		DATE DRAWN	*	
			A	23719 RELEASE TO PROD.	2-20-01	JL	EB	3. REMOVE ALL BURRS	2-20-01	JL	
				ECO NUMBER REVISION	DATE NS	BY	APVD	DO NOT SCALE DRAWING	NAME	QG P (8)E3	
	SolidWorks CAD File B										

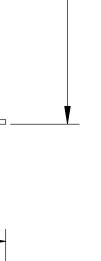
 \forall







 $\left| \right|$





Mouser Electronics

Authorized Distributor

Click to View Pricing, Inventory, Delivery & Lifecycle Information:

Switchcraft: QGPK18M8FB