

# HMC636ST89 / 636ST89E

v02.0311

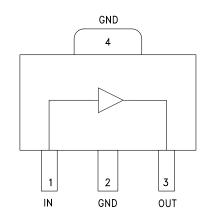


## **Typical Applications**

The HMC636ST89(E) is ideal for:

- Cellular / PCS / 3G
- WiMAX, WiBro, & Fixed Wireless
- CATV & Cable Modem
- Microwave Radio

### **Functional Diagram**



## GaAs PHEMT HIGH LINEARITY Gain Block, 0.2 - 4.0 GHz

#### Features

Low Noise Figure: 2.2 dB High P1dB Output Power: +22 dBm High Output IP3: +40 dBm Gain: 13 dB 50 Ohm I/O's - No External Matching Industry Standard SOT89 Package

### **General Description**

The HMC636ST89(E) is a GaAs pHEMT, High Linearity, Low Noise, Wideband Gain Block Amplifier covering 0.2 to 4.0 GHz. Packaged in an industry standard SOT89, the amplifier can be used as either a cascadable 50 Ohm gain stage, a PA Pre-Driver, a Low Noise Amplifier, or a Gain Block with up to +23 dBm output power. This versatile Gain Block Amplifier is powered from a single +5V supply and requires no external matching components The internally matched topology makes this amplifier compatible with virtually any PCB material or thickness.

### Electrical Specifications, Vs = 5.0 V, $T_A = +25^{\circ} C$

Parameter	Min	Тур.	Max	Min.	Тур.	Max.	Units
Frequency Range	0.2 - 2.0		2.0 - 4.0			GHz	
Gain	10	13		5	10		dB
Gain Variation Over Temperature		0.01	0.02		0.01	0.02	dB/ °C
Input Return Loss		10			10		dB
Output Return Loss		13			15		dB
Reverse Isolation		22			20		dB
Output Power for 1 dB Compression (P1dB)	19	22		20	23		dBm
Output Third Order Intercept (IP3)	36	39		36	39		dBm
Noise Figure		2.5			2		dB
Supply Current (Icq)		155			155	175	mA

Note: Data taken with broadband bias tee on device output.

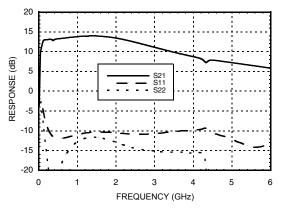
Information furnished by Analog Devices is believed to be accurate and reliable. However, no responsibility is assumed by Analog Devices for its use, nor for any infringements of patents or other rights of third parties that may result from its use. Specifications subject to change without notice. No license is granted by implication or otherwise under any patent or patent rights of Analog Devices. Trademarks and registered trademarks are the property of their respective owners.

For price, delivery, and to place orders: Analog Devices, Inc., One Technology Way, P.O. Box 9106, Norwood, MA 02062-9106 Phone: 781-329-4700 • Order online at www.analog.com Application Support: Phone: 1-800-ANALOG-D

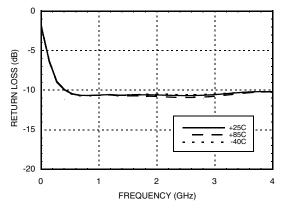




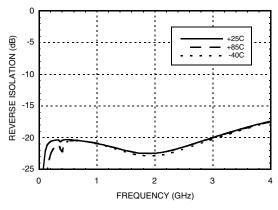
### **Broadband Gain & Return Loss**



Input Return Loss vs. Temperature



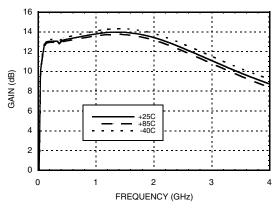
**Reverse Isolation vs. Temperature** 



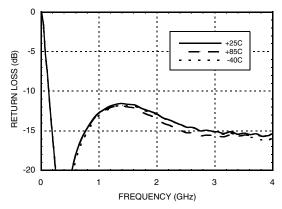
# HMC636ST89 / 636ST89E

## GaAs PHEMT HIGH LINEARITY Gain Block, 0.2 - 4.0 GHz

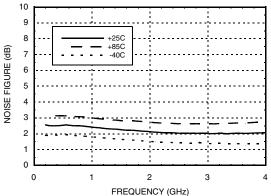
#### Gain vs. Temperature



### Output Return Loss vs. Temperature



### Noise Figure vs. Temperature

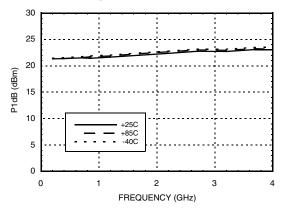


2 1 0 0 1 2 3 4 FREQUENCY (GHz) For price, delivery, and to place orders: Analog Devices, Inc., One Technology Way, P.O. Box 9106, Norwood, MA 02062-9106 Phone: 781-329-4700 • Order online at www.analog.com Application Support: Phone: 1-800-ANALOG-D

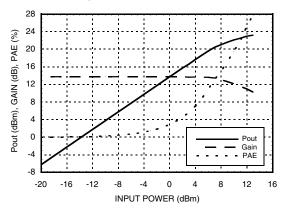




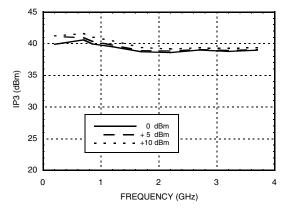
#### P1dB vs. Temperature



Power Compression @ 850 MHz

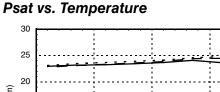


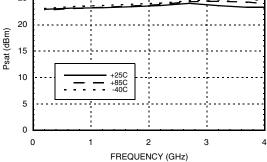
**Output IP3 vs. Input Tone Power** 



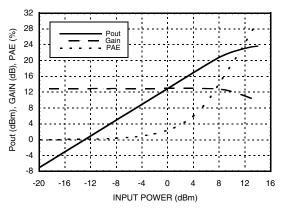
# HMC636ST89 / 636ST89E

## GaAs PHEMT HIGH LINEARITY Gain Block, 0.2 - 4.0 GHz

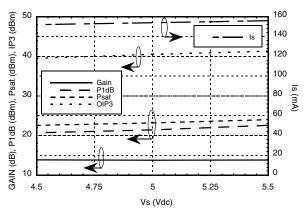




### Power Compression @ 2200 MHz



Gain, Power, Output IP3 & Supply Current vs. Supply Voltage @ 850 MHz



Information furnished by Analog Devices is believed to be accurate and reliable. However, no responsibility is assumed by Analog Devices for its use, nor for any infringements of patents or other rights of third parties that may result from its use. Specifications subject to change without notice. No license is granted by implication or otherwise under any patent or patent rights of Analog Devices. Trademarks and registered trademarks are the property of their respective owners.

For price, delivery, and to place orders: Analog Devices, Inc., One Technology Way, P.O. Box 9106, Norwood, MA 02062-9106 Phone: 781-329-4700 • Order online at www.analog.com Application Support: Phone: 1-800-ANALOG-D



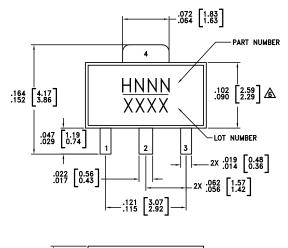


## Absolute Maximum Ratings

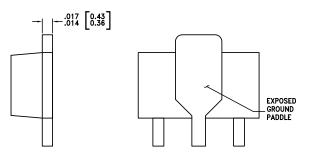
•
+5.5 Volts
+16 dBm
150 °C
0.86 W
75.6 °C/W
-65 to +150 °C
-40 to +85 °C
Class 1A



## **Outline Drawing**







NOTES:

1. PACKAGE BODY MATERIAL:

MOLDING COMPOUND MP-180S OR EQUIVALENT.

2. LEAD MATERIAL: Cu w/ Ag SPOT PLATING.

3. LEAD PLATING: 100% MATTE TIN.

4. DIMENSIONS ARE IN INCHES [MILLIMETERS]

DIMENSION DOES NOT INCLUDE MOLDFLASH OF 0.15mm PER SIDE. DIMENSION DOES NOT INCLUDE MOLDFLASH OF 0.25mm PER SIDE. 7. ALL GROUND LEADS MUST BE SOLDERED TO PCB RF GROUND.

### Package Information

Part Number	Package Body Material	Lead Finish	MSL Rating	Package Marking [3]
HMC636ST89	Low Stress Injection Molded Plastic	Sn/Pb Solder	MSL1 <sup>[1]</sup>	H636 XXXX
HMC636ST89E	RoHS-compliant Low Stress Injection Molded Plastic	100% matte Sn	MSL1 <sup>[2]</sup>	<u>H636</u> XXXX

[1] Max peak reflow temperature of 235 °C

[2] Max peak reflow temperature of 260 °C

[3] 4-Digit lot number XXXX

Information furnished by Analog Devices is believed to be accurate and reliable. However, no responsibility is assumed by Analog Devices for its use, nor for any infringements of patents or other rights of third parties that may result from its use. Specifications subject to change without notice. No license is granted by implication or otherwise under any patent or patent rights of Analog Devices. Trademarks and registered trademarks are the property of their respective owners.

For price, delivery, and to place orders: Analog Devices, Inc., One Technology Way, P.O. Box 9106, Norwood, MA 02062-9106 Phone: 781-329-4700 • Order online at www.analog.com Application Support: Phone: 1-800-ANALOG-D

# HMC636ST89 / 636ST89E

## GaAs PHEMT HIGH LINEARITY Gain Block, 0.2 - 4.0 GHz



# HMC636ST89 / 636ST89E

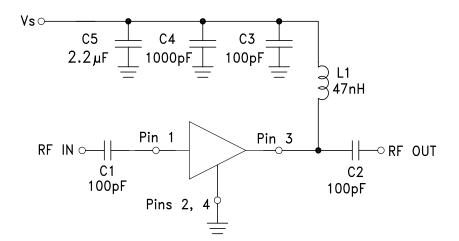
## GaAs PHEMT HIGH LINEARITY Gain Block, 0.2 - 4.0 GHz



### **Pin Descriptions**

Pin Number	Function	Description	Interface Schematic	
1	RFIN	This pin is DC coupled. An off-chip DC blocking capacitor is required.		
3	RFOUT	RF Output and DC BIAS for the amplifier. See Application Circuit for off-chip components.		
2, 4	GND	These pins and package bottom must be connected to RF/DC ground.		

## **Application Circuit**



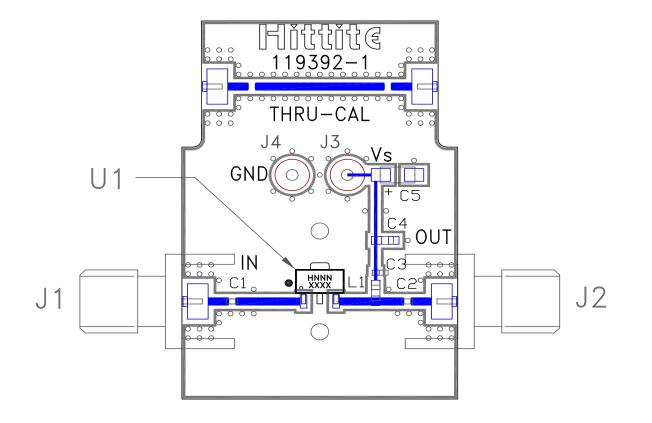


# HMC636ST89 / 636ST89E

## GaAs PHEMT HIGH LINEARITY Gain Block, 0.2 - 4.0 GHz



## **Evaluation PCB**



### List of Materials for Evaluation PCB 119394<sup>[1]</sup>

Item	Description	
J1 - J2	PCB Mount SMA Connector	
J3 - J4	DC Pin	
C1 - C3	100 pF Capacitor, 0402 Pkg.	
C4	1000 pF Capacitor, 0603 Pkg.	
C5	2.2 µF Capacitor, Tantalum	
L1	47 nH Inductor, 0603 Pkg.	
U1	HMC636ST89(E)	
PCB [2]	119392 Evaluation PCB	

[1] Reference this number when ordering complete evaluation PCB

[2] Circuit Board Material: FR4

The circuit board used in the final application should use RF circuit design techniques. Signal lines should have 50 Ohm impedance while the package ground leads and package bottom should be connected directly to the ground plane similar to that shown. A sufficient number of via holes should be used to connect the top and bottom ground planes. The evaluation board should be mounted to an appropriate heat sink. The evaluation circuit board shown is available from Hittite upon request.

Information furnished by Analog Devices is believed to be accurate and reliable. However, no responsibility is assumed by Analog Devices for its use, nor for any infringements of patents or other rights of third parties that may result from its use. Specifications subject to change without notice. No license is granted by implication or otherwise under any patent or patent rights of Analog Devices. Trademarks and registered trademarks are the property of their respective owners.

For price, delivery, and to place orders: Analog Devices, Inc., One Technology Way, P.O. Box 9106, Norwood, MA 02062-9106 Phone: 781-329-4700 • Order online at www.analog.com Application Support: Phone: 1-800-ANALOG-D

# **Mouser Electronics**

Authorized Distributor

Click to View Pricing, Inventory, Delivery & Lifecycle Information:

Analog Devices Inc.:

HMC636ST89E HMC636ST89TR HMC636ST89ETR 119394-HMC636ST89 HMC636ST89