
Tactile Switch (SMD)

Surface-mounting Switches Ideal for High-density Mounting

- Tape packing style also available
- Allows reflow soldering
- 3 actuator heights for design flexibility; Projected plunger versions allow installation of B32-series keytops
- RoHS Compliant



Ordering Information

		Model						
Туре	Plunger	Height	Operating force (OF)		Bag packaging		Embossed tape packaging	
.,,,,					(qty/bag)			(qty/reel)
Standard 6 x 6 mm	Flat	3.1 mm	General-purpose:	100 gf	B3FS-1000		B3FS-1000P	0.000
			High-force:	150 gf	B3FS-1002		B3FS-1002P	3,000
	Flat	4.3 mm	General-purpose:	100 gf	B3FS-1010		B3FS-1010P	
			High-force:	150 gf	B3FS-1012	100	B3FS-1012P	
	Projected	7.3 mm	General-purpose:	100 gf	B3FS-1050		B3FS-1050P	1,000
			High-force:	150 gf	B3FS-1052		B3FS-1052P	-

Note: Order in multiples of the quantities given for each package

Important Note: Switches cannot be water-washed.

Specifications

■ Characteristics

Contact form		SPST-NO		
Switching capacity		50 mA, 24 VDC (resistive load)		
Contact resistance		100 mΩ max. (rated: 1 mA, 5 VDC)		
Insulation resistance		100 MΩ min. (at 100 VDC)		
Dielectric strength		250 VAC, 50/60 Hz for 1 min.		
Bounce time		5 ms max.		
Vibration resistance		Malfunction: 10 to 55 Hz, 1.5-mm double amplitude		
Shock resistance		Destruction: 1,000 m/s ² max. (approx. 100G max.) Malfunction: 100 m/s ² max. (approx. 10G max.)		
Life expectancy General-purpose 1,000		1,000,000 operations min.		
	High-force type	300,000 operations min.		
Ambient operating temperature		-25°C to +70°C (at 60% RH max.) with no icing or condensation		
Ambient operating humidity		35% to 85% (at 5 to 35°C)		
Weight		Approx. 0.2 g		

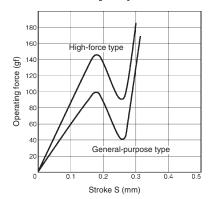
Note: Data shown are of initial value

Engineering Data

■ Operating Characteristics

Characteristics	B3FS-1000 series				
	General-purpose	High-force			
Operating force (OF)	100 ± 30 gf	150 ± 50 gf			
Releasing force (RF)	20 gf	50 gf			
Pretravel (PT)	0.25 ^{+0.2} / _{-0.1} mm				

■ Operating Force vs Stroke (Typical Example)



■ Accessories

See "B32" Tactile Switch Key Top data sheet for keycaps that fit projected plunger B3FS models.

Dimensions

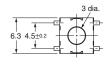
Note: 1. Unless otherwise specified, all units are in millimeters and a tolerance of \pm 0.4 mm applies to all dimensions.

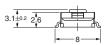
2. Terminal numbers are not indicated on this switch. With the switch turned over so that the logo mark "OMRON" is visible on the upper part of the rear side of the switch base, the terminal on the right of the logo mark is numbered "1" and that on the bottom right is "3." Accordingly, two terminals on the left side are numbered "2" and "4" respectively.

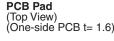
Flat Type

B3FS-1000 B3FS-1002 B3FS-1000P B3FS-1002P











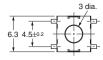
Terminal Arrangement/ Internal Connection (Top View)



Flat Type

B3FS-1010 B3FS-1012 B3FS-1010P B3FS-1012P

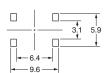








PCB Pad (Top View) (One-side PCB t= 1.6)



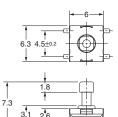
Terminal Arrangement/ Internal Connection (Top View)



Projected Type

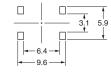
B3FS-1050 B3FS-1052 B3FS-1050P B3FS-1052P







PCB Pad (Top View) (One-side PCB t= 1.6)




Terminal Arrangement/ Internal Connection (Top View)



Precautions

Be sure to read the precautions common to all Tactile Switches, contained in the Technical User's Guide, "Tactile Switches, Technical Information" for correct use.

OMRON





All sales are subject to Omron Electronic Components LLC standard terms and conditions of sale, which can be found at http://www.components.omron.com/components/web/webfiles.nsf/sales_terms.html

ALL DIMENSIONS SHOWN ARE IN MILLIMETERS.To convert millimeters into inches, multiply by 0.03937. To convert grams into ounces, multiply by 0.03527.

OMRON

OMRON ELECTRONIC COMPONENTS LLC 55 E. Commerce Drive, Suite B Schaumburg, IL 60173

847-882-2288

Cat. No. X303-E-1

11/10

OMRON ON-LINE

Global - http://www.omron.com USA - http://www.components.omron.com

Specifications subject to change without notice Printed in USA

Tactile Switch (SMD) B3FS

Mouser Electronics

Authorized Distributor

Click to View Pricing, Inventory, Delivery & Lifecycle Information:

Omron:

B3FS-1002P B3FS-1000P B3FS-1000 B3FS-1050 B3FS-1002 B3FS-1012 B3FS-1010 B3FS-1052 B3FS-1010P
B3FS-1012P B3FS-1050P B3FS-1002PCHN B3FS-1002P-SUS B3FS-1052P B3FS-1002 BY OMZ B3FS-1015P
BY OMZ B3FS-1010P BY OMZ B3FS-1005P BY OMZ B3FS-1052P BY OMZ B3FS-1015P B3FS-1005P