Detailed Specifications & Technical Data

ENGLISH MEASUREMENT VERSION



5499X5 Composite - Surveillance and CCTV Applications



For more Information please call

1-800-Belden1



General Description:

PTZ (CCTV+Power) Cable, Rated-CM, 1-RG59 20 AWG solid bare copper with foam polyolefin, 95% bare copper braid, water resistant tape, 2-18 AWG stranded bare copper conductors with PVC insulation and water resistant tape, Overall PVC jacket

Usage (Overall)	
Suitable Applications:	Siamese, Low Voltage, CCTV, Sunlight Resistant, Moisture Resistant
Coax	
Physical Characteristics Conductor AWG: # Coax AWG Stranding Conductor Material Dia. (in.) 1 20 Solid BC - Bare Copper 0.032	
Insulation Insulation Material:	
Insulation Material Dia. (in.)	
Gas-injected FHDPE - Foam High Density Polyethylene 0.145	
Separator	
Outer Jacket Separator Material:	Water resistant tape over braid, under jacket
Inner Shield Inner Shield Material: Type Inner Shield Material % Coverage (%) Braid BC - Bare Copper 95 Overall Diameter	
Overall Nominal Diameter:	0.249 in.
Applicable Specifications and Agency Compliance Applicable Standards & Environmental Programs EU CE Mark:	Yes
Nom. Characteristic Impedance: Impedance (Ohm) 75 Nom. Inductance: Inductance (µH/ft) 0.097 Nom. Capacitance Conductor to Shield: Capacitance (pF/ft) 16.300 Nominal Velocity of Propagation: VP (%) 83.000 Nominal Delay: Delay (ns/ft) 1.220 Nom. Conductor DC Resistance: DCR @ 20°C (Ohm/1000 ft) 10.000 Nom. Inner Shield DC Resistance:	
DCR @ 20°C (Ohm/1000 ft) 3.500 Nom. Attenuation:	

Page 1 of 3 01-05-2017

Detailed Specifications & Technical Data

ENGLISH MEASUREMENT VERSION



5499X5 Composite - Surveillance and CCTV Applications

Freq. (MHz)	Attenuation (dB/100 ft.)
1.000	0.300
5.000	0.650
10.000	0.900
50.000	1.900
100.000	2.600
200.000	3.600
400.000	5.000
700.000	7.000
900.000	8.000
1000.000	8.500

Max. Operating Voltage - UL:


300 V RMS

Twisted Pair

Physical Characteristics


Conductor

AWG:




Insulation

Insulation Material:



Twisted Pair Color Code Chart:



Separator

Separator Material:

Water resistant tape (over pair, under jacket)

Overall Diameter

Overall Nominal Diameter:

0.222 in.

Electrical Characteristics

Max. Capacitance Conductor to Conductor:

Capacitance (pF/ft) 30.000

Physical Characteristics (Overall)

Conductor

Outer Shield

Outer Shield Material:

Outer Shield Material Unshielded

Outer Jacket

Outer Jacket Material:

Outer Jacket Material
PVC - Polyvinyl Chloride

Overall Cable

Overall Nominal Diameter:

0.249 x 0.506 in.

Mechanical Characteristics (Overall)

Operating Temperature Range:	-30°C To +80°C
UL Temperature Rating:	75°C
Bulk Cable Weight:	55 lbs/1000 ft.
Max. Recommended Pulling Tension:	102 lbs.
Min. Bend Radius/Minor Axis:	2.500 in.

Applicable Specifications and Agency Compliance (Overall)

Applicable Standards & Environmental Programs

NEC/(UL) Specification:	CM
NEC Articles:	800
CEC/C(UL) Specification:	CM
EU Directive 2011/65/EU (ROHS II):	Yes

Page 2 of 3 01-05-2017

Detailed Specifications & Technical Data





5499X5 Composite - Surveillance and CCTV Applications

	EU Directive 2000/53/EC (ELV):	Yes
	EU Directive 2002/95/EC (RoHS):	Yes
	EU RoHS Compliance Date (mm/dd/yyyy):	01/22/2007
	EU Directive 2002/96/EC (WEEE):	Yes
	EU Directive 2003/11/EC (BFR):	Yes
	CA Prop 65 (CJ for Wire & Cable):	Yes
	MII Order #39 (China RoHS):	Yes
Fla	me Test	
	UL Flame Test:	UL1685 UL Loading
	UL Flame Test: C(UL) Flame Test:	UL1685 UL Loading FT1
	C(UL) Flame Test:	
	C(UL) Flame Test:	FT1
	C(UL) Flame Test: tability Suitability - Indoor:	FT1 Yes
Sui	C(UL) Flame Test: tability Suitability - Indoor: Suitability - Outdoor:	Yes Yes
Sui	C(UL) Flame Test: tability Suitability - Indoor: Suitability - Outdoor: Sunlight Resistance:	Yes Yes

Put Ups and Colors:

Item #	Putup	Ship Weight	Color	Notes	Item Desc
5499X5 0101000	1,000 FT	66.000 LB	BLACK	С	RG59 + 2C18 WB CM SIAM

Notes: C = CRATE REEL PUT-UP.

Revision Number: 1 Revision Date: 09-26-2013

© 2017 Belden, Inc All Rights Reserved

All Rights Reserved.

Although Belden makes every reasonable effort to ensure their accuracy at the time of this publication, information and specifications described herein are subject to error or omission and to change without notice, and the listing of such information and specifications does not ensure product availability.

Belden provides the information and specifications herein on an "AS IS" basis, with no representations or warranties, whether express, statutory or implied. In no event will Belden be liable for any damages (including consequential, indirect, incidental, special, punitive, or exemplary damages) whatsoever, even if Belden has been advised of the possibility of such damages, whether in an action under contract, negligence or any other theory, arising out of or in connection with the use, or inability to use, the information or specifications described herein.

All sales of Belden products are subject to Belden's standard terms and conditions of sales of Belden product to be in compliance with EU RoHS (Directive 2002/95/EC, 27-Jan-2003). Material manufactured prior to the compliance date may be in stock at Belden facilities and in our Distributor's inventory. The information provided in this Product Disclosure, is correct to the best of Belden's knowledge, information, and belief at the date of its bublication. The information provided in this Product Disclosure is designed only as a general guide for the safe handling, storage, and any other operation of the product itself or the one that it becomes a part of. This Product Disclosure is not to be considered a warranty or quality specification. Regulatory information is for guidance purposes only. Product users are responsible for determining the applicability of legislation and regulations based on their individual usage of the product.

Page 3 of 3

Mouser Electronics

Authorized Distributor

Click to View Pricing, Inventory, Delivery & Lifecycle Information:

Belden Wire & Cable: 5499X5 0101000