
Effective June 2017 Supersedes January 2011

# PHB Supercapacitors Cylindrical pack





#### Description

Eaton supercapacitors are unique, ultra-high capacitance devices utilizing electrochemical double layer capacitor (EDLC) construction combined with new, high performance materials. This combination of advanced technologies allows Eaton to offer a wide variety of capacitor solutions tailored to specific applications that range from a few micro-amps for several days to several amps for milliseconds.

### Features

- Large capacitance for high energy density
- Low ESR for high power density

#### Applications

- Bridging or hold-up power
- Memory back-up
- Battery Swap out



# Technical Data 4402 Effective June 2017

# Ratings

Capacitance	1.5 F to 5.0 F
Maximum working voltage	5.0 V
Surge voltage	5.5 V
Capacitance tolerance	-10% to +30% (+20 °C)
Operating temperature range	-25 °C to +70 °C
Extended operating temperature range	-25 °C to +85 °C (with linear derating to 4.0 V @ +85 °C

# **Specifications**

Nominal Capacitance (F)	Vertical Part Number	Horizontal Part Number	Maximu (Ω) (Equi Resistar @ 1 kHz	ivalent Series	Nominal leakage current (µA) after 100 hours @ 5 V,+20 °C	Nominal dimensions (mm)	Typical mass (grams/piece)
1.5	PHB-5R0V155-R	PHB-5R0H155-R	0.31	0.33	10	8.5 x 16.8 x 21.5	3.3
2.5	PHB-5R0V255-R	PHB-5R0H255-R	0.19	0.20	14	10.5 x 20.8 x 22.5	5.0
3.0	PHB-5R0V305-R	PHB-5R0H305-R	0.19	0.20	16	8.5 x 16.8 x 31.5	5.3
5.0	PHB-5R0V505-R	PHB-5R0H505-R	0.12	0.13	25	10.5 x 20.8 x 32	7.5

# Performance

Parameter	Capacitance change (% of initial value)	ESR (% of max. initial value)
Life (1000 hours @ +70 °C @ 5.0 Vdc)	< 30%	≤ 200%
Storage - Low and High Temperature (1000 hours @ -25 °C and +85 °C)	< 30%	< 200% <sup>−</sup>

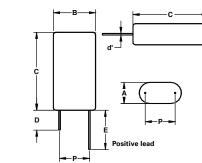
# **Dimensions (mm)**

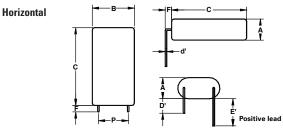
Vertical Part Number	Horizontal Part Number	Α	В	С	ď	D	D'	Е	E'	F	Р
PHB-5R0V155-R	PHB-5R0H155-R	9.0	17.3	22.0	0.5	20	15	25	20	2.0	11.8
PHB-5R0V255-R	PHB-5R0H255-R	11.0	21.3	23.0	0.6	20	15	25	20	2.0	5.3
PHB-5R0V305-R	PHB-5R0H305-R	9.0	17.3	32.5	0.5	20	15	25	20	2.0	11.8
PHB-5R0V505-R	PHB-5R0H505-R	11.0	21.3	32.5	0.6	20	15	25	20	2.0	5.3
Tolerances		Maximu	ım	I	± 0.02	Minimu	m	I	I	± 0.5	I

Ş

Note: Longer lead is positive.

Vertical





# Part numbering system

Р	НВ	_	5R0	v	15	5	-R
					Capacitance (µF)		
Family Code	y Code Version Voltage (V) R = Decimal		Configuration	Value	Multiplier	Standard product	
P= Pack			5R0 = 5.0 V	V = Vertical H = Horizontal	Example: 155 = 15 x 10 <sup>5</sup> or 1.	.5 F	

# **Packaging information**

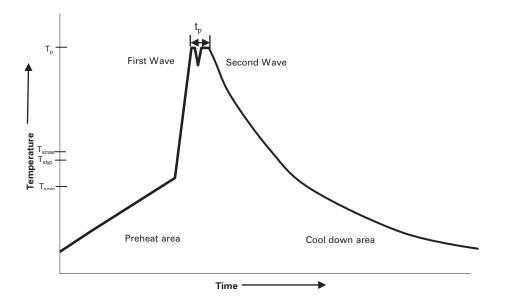
- Standard packaging: Bulk, 100 units per bag • •
  - Larger bulk packages available on request

# Part marking

- Manufacturer
- Capacitance (F)
- Family code (or part number)
- Polarity marking
- Maximum operating voltage (V)

www.eaton.com/electronics

# Wave solder profile



Profile Feature	Standard SnPb Solder	Lead (Pb) Free Solder	
Preheat and soak • Temperature max. (T <sub>smax</sub> )	100 °C	100 °C	
• Time max.	60 seconds	60 seconds	
$\Delta$ preheat to max Temperature	160 °C max.	160 °C max.	
Peak temperature (T <sub>P</sub> )*	220 °C – 260 °C	250 °C – 260 °C	
Time at peak temperature (t <sub>p</sub> )	10 seconds max 5 seconds max each wave	10 seconds max 5 seconds max each wave	
Ramp-down rate	~ 2 K/s min ~3.5 K/s typ ~5 K/s max	~ 2 K/s min ~3.5 K/s typ ~5 K/s max	
Time 25 °C to 25 °C	4 minutes	4 minutes	

# Manual solder

+350 °C, 4-5 seconds. (by soldering iron), generally manual, hand soldering is not recommended.

#### **Reflow soldering**

Do not use reflow soldering using infrared or convection oven heating methods.

# **Cleaning/Washing**

Avoid cleaning of circuit boards, however if the circuit board must be cleaned use static or ultrasonic immersion in a standard circuit board cleaning fluid for no more than 5 minutes and a maximum temperature of +60 °C. Afterwards thoroughly rinse and dry the circuit boards. In general, treat supercapacitors in the same manner you would an aluminum electrolytic capacitor.

Life Support Policy: Eaton does not authorize the use of any of its products for use in life support devices or systems without the express written approval of an officer of the Company. Life support systems are devices which support or sustain life, and whose failure to perform, when properly used in accordance with instructions for use provided in the labeling, can be reasonably expected to result in significant injury to the user.

Eaton reserves the right, without notice, to change design or construction of any products and to discontinue or limit distribution of any products. Eaton also reserves the right to change or update, without notice, any technical information contained in this bulletin.

#### Eaton

Electronics Division 1000 Eaton Boulevard Cleveland, OH 44122 United States www.eaton.com/electronoics



© 2017 Eaton All Rights Reserved Printed in USA Publication No. 4402 BU-SB11021 June 2017

Eaton is a registered trademark.

All other trademarks are property of their respective owners.

# **Mouser Electronics**

Authorized Distributor

Click to View Pricing, Inventory, Delivery & Lifecycle Information:

# Eaton:

PHB-5R0H155-R
PHB-5R0H255-R
PHB-5R0H305-R
PHB-5R0H505-R
PHB-5R0V155-R
PHB-5R0V255-R
PHD-5R4V255-R
PHD-5R4V