


Type CRG Series

Key Features

- Thick film resistors with a high power to size ratio,ideally suited to industrial and general purpose use. A range from 1 ohm to 10M and tolerances of 1% and 5%. Also including zero ohm links.
- Suitable for most applications, including high frequency operation, owing to the short lead structure and low capacitance.
- Seven Package Sizes
- Terminal finish: Matte Sn



Precious metal terminations are screen printed onto a ceramic base and fired. The resistive element is screen printed and fired and the passivation layer added. Each resistor is trimmed to tolerance by laser. The pre-scribed tile is broken into strips, the end plating is fired on and the strips broken into individual components. Final termination is made by electroplating.

Characteristics - Electrical

			0201			0402			060	0.3			08	05	
Rated Power @ 70 °	C (W)		0.05			0.063			0.				0.1		
Resistance Range	Min	10	1	11	10	1	11	1	101	1	11	1	101	1	11
(Ohms)	Max	1M0	10	1M0	2M0	10	3M3	100	1 MO	10	10M	100	1M0	10	10N
Tolerance (%)		1	5	5	1	5	5	1	1	5	5	1	1	5	5
Code letter		F	J	J	F	J	J	F	F	J	J	F	F	J	J
Selection Series		E24	E24	E24	E24	E24	E24	E24	E24	E24	E24	E24	E24	E24	E24
		E96			E96				E96				E96		
Temp. Coefficient (p	pm/°C)	±200	±400	±200	±100	±400	±200	±200	±100	±200	±200	±200	±100	±400	±200

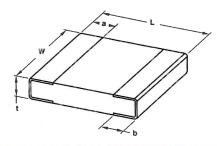
			1206				2010				2512			
Rated Power @ 70 °	C (W)		0.2	25			0	.5			1			
Resistance Range	Min	1	101	1	11	1	101	1	11	1	101	1	11	
Ohms	Max	100	1M0	10	10M	100	1M0	10	10M	100	1M0	10	10M	
Tolerance (%)		1	1	5	5	1	1	5	5	1	1	5	5	
Code letter		F	F	J	J	F	F	J	J	F	F	J	J	
Selection Series		E24												
			E96				E96				E96			
Temp. Coefficient (p	opm/°C)	±200	±100	±400	±200	±200	±100	±400	±200	±200	±100	±400	±200	

	0201	0402	0603	0805	1206	2010	2512
Working Voltage (V)	25	50	50	150	200	200	200
Max. Overload Voltage (V)	50	100	100	300	400	400	400
Operating Temp. Range (°C)				-55 to +125			
Climatic Category (°C)				55/125/56			
Insulation Resistance Dry Min (Mohms)				1000			
Stability (%)				3			
Zerohm (A) Current Max	0.5	1	1	2	2	2	2
Resistance Max	<50 mOhm			<50 n	nOhm		



Type CRG Series

Dimensions



Style	L	W	t	a	b
0201	0.6 ±0.03	0.3 ±0.03	0.23 ±0.03	0.10 ±0.05	0.15 ±0.05
0402	1.0 ±0.1	0.5 ±0.05	0.35 ±0.05	0.2 ±0.1	0.25 ±0.1
0603	1.6 ±0.1	0.8 ±0.15	0.45 ±0,1	0.3 ±0.2	0.3 ±0.1
0805	2.0 ±0.15	1.25 ±0.15	0.55 ±0.1	0.4 ±0.2	0.4 ±0.2
1206	3.1 ±0.15	1.55 ±0.15	0.55 ±0.1	0.45 ±0.2	0.45 ±0.2
2010	5.0 ±0.1	2.5 ±0.15	0.55 ±0.1	0.6 ±0.25	0.5 ±0.2
2512	6.35 ±0.1	3.2 ±0.15	0.55 ±0.1	0.6 ±0.25	0.5 ±0.2

Marking Codes - Case Sizes 0805 to 2512

IEC 4 Digit Marking

Resistance	100Ω	2.2ΚΩ	10ΚΩ	49. 9 ΚΩ	100ΚΩ
Marking Code	1000	2201	1002	4992	1003

Case Sizes 0603

E24 3 Digit Marking - Example: $101=100\Omega$ $102=1K\Omega$

E24	10	11	12	13	15	16	18	20	22	24	27	30
	33	36	39	43	47	51	56	62	68	75	82	91

E96 3 Digit Marking - Examples: 14C=13K7 Ω , 13C=13K3 Ω , 68B=4K99 Ω , 68X=49.9 Ω



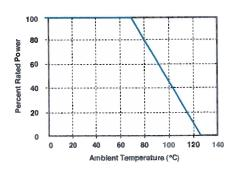
0603 E96 Marking Code Table

Code	E9	16	Code	E9	16	Code	E	36	Code	E	96
01	10	0	25	17	8	49	31	6	73	50	32
02	10	2	26	18	2	50	32	24	74	5	76
03	10	5	27	18	17	51	33	32	75	59	90
04	10	7	28	19	11	52	34	10	76	6)4
05	11	0	29	19	6	53	34	18	77	6	19
06	11	3	30	20	10	54	38	57	78	6	34
07	11	5	31	20)5	55	36	35	79	6-	49
08	11	8	32	21	0	56	37	74	80	6	65
09	12	21	33	21	5	57	38	33	81	6	81
10	12	24	34	22	21	58	39	92	82	6	98
11	12	7	35	22	26	59	41)2	83	7	15
12	13	30	36	23	32	60	4	12	84	7:	32
13	13	33	37	23	37	61	4:	22	85	7.	50
14	13	37	38	24	13	62	4:	32	86	7	68
15	14	10	39	24	19	63	4	12	87	7	87
16	14	13	40	25	55	64	4	53	88	8	06
17	14	17	41	26	31	65	4	64	89	8	25
18	15	50	42	26	57	66	4	75	90	8	45
19	15	54	43	27	74	67	4	87	91	8	66
20	15	58	44	28	30	68	4	99	92	8	87
21	16	32	45	28	37	69	5	11	93	9	09
22	16	35	46	29	94	70	5	23	94	9	31
23	16	59	47	30	01	71	5	36	95	9	53
24	17	74	48	30	09	72	5	49	96	9	76
Code	Α	В	С	D	Е	F	G	Н	Х	Υ	Z
Multiplier	10°	10'	10²	10³	10 ⁴	10 ⁵	10 ^s	10 ⁷	10-1	10-2	10°



Type CRG Series

Derating Curve



Mounting

The resistors are suitable for processing on automatic insertion equipment.

Marking

CRG0805, CRG1206, CRG2010, CRG2512

E24 series resistors are marked with a three digit code. E96 series resistors are marked with a four digit code. Zerohm components are marked '0'.

CRG0603

E24 5% series are marked with a three digit code.

E24 1% series are marked with a three digit code.

E96 series are marked with the international alphanumeric three character code (available on request).

EXCEPT 10, 11, 13, 15, 20 & 75 decades which are marked as the E24 series.

Performance Characteristics

CRG0201 & CRG0402 series unmarked.

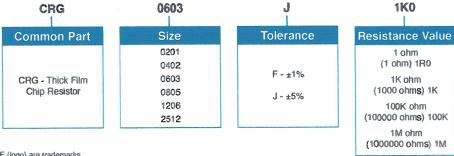
The evaluation of the performance characteristics is carried out with reference to IECQ specifications QC 400 000 and QC 400 100.

TEST REF	Long Term Tests ±(3% + 0.1 ohm)	
4.23	Climatic sequence	
4.24	Damp heat, steady state	
4.25.1	Endurance at 70 °C	
4.25.3	Endurance at 125 °C	
TEST REF	Short Term Tests ±(1% + 0.05 ohm)	
4.13	Overload	
4.32	Adhesion	
4.33	Bond strength of end face plating	
4.19	Rapid change of temperature	
4.18	Resistance to soldering heat	

Storage

Unopened reels should be stored within a temperature range of +5 °C to +25 °C, separated from any dust, chemicals and solvent based materials. Non-adherence to this procedure could effect the solderability of this product.

How to Order



TE Connectivity, TE connectivity (logo) and TE (logo) are trademarks.

Other logos, product and Company names mentioned herein may be trademarks of their respective owners.

Mouser Electronics

Authorized Distributor

Click to View Pricing, Inventory, Delivery & Lifecycle Information:

TE Connectivity: