#### IEC Appliance Inlet C14 with Fuseholder 1- or 2-pole and Voltage Selector





IEC connector C14 with fuse holder 1- or 2-pole Screw-on mounting from front side

Fuse drawer must be ordered separately (see accessories).



with voltage selector Snap-in mounting from front side Fuse drawer must be ordered separately (see accessories).

IEC connector C14 with fuse holder 1- or 2-pole

## Description

Panel mount :

- Screw-on version from front or rear side, snap-in version from front side
- 3 Functions :
- Appliance Inlet Protection class I , Fuseholder with interchangeable fuse drawer for Fuse-links 5x20 mm or 6.3x32 mm 1- or 2-pole , with or without voltage selector (step switch)
- Meets the requirements of IEC 60335-1 for appliances in unattended use. This includes the enhanced requirements of glow wire tests acc. to IEC 60695-2-12 and -13.
- Quick connect terminals 4.8 x 0.8 mm

See below: Approvals and Compliances

#### **Characteristics**

- Available with or without internal connections
- The fuse drawer "Fingergrip" can be removed by hand
- Suitable for use in equipment according to IEC/UL 62368-1

#### Other versions on request

- Fuse drawer with other voltage values
- For protection class II
- Variant with notch for V-Lock mating Cordsets

#### References

Alternative: version with line filter KFC

#### Weblinks

pdf data sheet, html datasheet, General Product Information, Approvals, Distributor-Stock-Check, Accessories, Detailed request for product, Landing Page

Newly available variants corresponding to V-Lock mating cordset. The connector is equipped with a notch intended for use with the latching cordset. The cord latching system prevents against accidental removal of the cordset.

#### **Technical Data**

Technical Data			
Ratings IEC Ratings UL/CSA	10A / 250VAC; 50Hz 10A / 250VAC; 60Hz	Appliance inlet/-outlet	C14 acc. to IEC 60320-1, UL 60320-1, CSA C22.2 no. 60320-1 (for cold conditions) pin-temperature 70
Dielectric Strength	> 3 kVAC between L-N > 4 kVAC between L/N-PE		°C, 10A, Protection Class I
	(1 min/50 Hz)	Fuseholder	1 or 2 pole, Shocksafe category PC2
Allowable Operation Tempe- rature	-25 °C to 70 °C		acc. to IEC 60127-6, for fuse-links 5 x 20 or 6.3 x 32mm
IP-Protection	from front side IP40 acc. to IEC 60529	Rated Power Acceptance @	5 x 20: 2.5W (1 pole)/ 2W (2-pole) per
Protection against electric shock	Suitable for appliances with protection class I acc. to IEC 61140	Ta 23 °C	pole 6.3 x 32: 3.15W (1 pole)/ 2.5W (2-pole)
Terminal	Quick connect terminals 4.8 x 0.8 mm		per pole
Panel Thickness S	Screw: max 8mm Mounting screw torgue max 0.5 Nm	Power Acceptance @ Ta > 23°C	Admissible power acceptance at higher ambient temperature see derating cur-
	Snap-in: 1.5/2/2.5 mm		Ves
Material: Housing	Thermoplastic, black, UL 94V-0	Voltage Selector	optional, step, 2-4 digits

#### **Approvals and Compliances**

Detailed information on product approvals, code requirements, usage instructions and detailed test conditions can be looked up in Details about Approvals

SCHURTER products are designed for use in industrial environments. They have approvals from independent testing bodies according to national and international standards. Products with specific characteristics and requirements such as required in the automotive sector according to IATF 16949, medical technology according to ISO 13485 or in the aerospace industry can be offered exclusively with customer-specific, individual agreements by SCHURTER.

### Approvals

The approval mark is used by the testing authorities to certify compliance with the safety requirements placed on electronic products. Approval Reference Type: KEC

Approval Logo	Certificates	Certification Body	Description
10	VDE Approvals	VDE	Certificate Number: 40046766
c <b>A</b> us	UL Approvals	UL	UL File Number: E93617
	CCC Approvals	CCC	CCC Certificate Number: 2010010204409773

## **Product standards**

Product standards that are referenced

Organization	Design	Standard	Description
IEC,	Designed according to	IEC 60320-1	Appliance couplers for household and similar general purposes
IEC,	Designed according to	IEC 60127-6	Miniature fuses. Part 6. Fuse-holders for miniature fuse-links
(h)	Designed according to	UL 60320-1	Standard for Attachment Plugs and Receptacles
GE Group	Designed according to	CSA C22.2 no. 60320-1	General Use Receptacles, Attachment Plugs, and Similar Wiring Devices

#### **Application standards**

Application standards where the product can be used

Organization	Design	Standard	Description
I <u>EC</u>	Designed for applications acc.	IEC/UL 62368-1	IEC 62368-1 includes the basic requirements for safety of audio, video, information technology and office equipment.
IEC.	Designed for applications acc.	IEC 60601-1	Medical electrical equipment - Part 1: General requirements for basic safety and essential performance
IEC.	Designed for applications acc.	IEC 60335-1	Safety of electrical appliances for household and similar purposes. Meets the requirements for appliances in unattended use. This includes the enhanced requirements of glow wire tests acc. to IEC 60695-2-11 or -12 & -13.

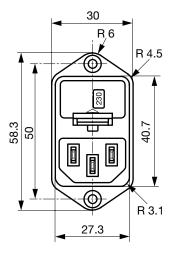
## Compliances

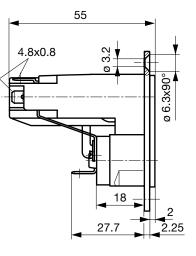
The product complies with following Guide Lines

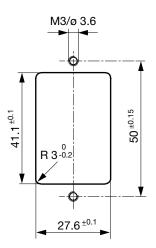
Identification	Details	Initiator	Description
CE	CE declaration of conformity	SCHURTER AG	The CE marking declares that the product complies with the applicable requirements laid down in the harmonisation of Community legislation on its affixing in accordance with EU Regulation 765/2008.
RoHS	RoHS	SCHURTER AG	Directive RoHS 2011/65/EU, Amendment (EU) 2015/863
6	China RoHS	SCHURTER AG	The law SJ / T 11363-2006 (China RoHS) has been in force since 1 March 2007. It is similar to the EU directive RoHS.
REACH	REACH	SCHURTER AG	On 1 June 2007, Regulation (EC) No 1907/2006 on the Registration, Evaluation, Authorization and Restriction of Chemicals 1 (abbreviated as "REACH") entered into force.
<b>√</b> -Lock	Landing Page V-Lock	SCHURTER AG	V-Lock system are based on a matching plug-dose combination. The connector is equipped with a notch intended for use with the latching cordset. The cord latching system prevents against accidental removal of the cordset.
00	White Paper Glow wire test	SCHURTER AG	Meets the requirements of IEC 60335-1 for appliances in unattended use. This includes the enhanced requirements of glow wire tests acc. to IEC 60695-2-11 or -12 &-13.
T	Medical Technology	SCHURTER AG	Suitable for use in medical equipment according to IEC/UL 60601-1

## Dimensions [mm]

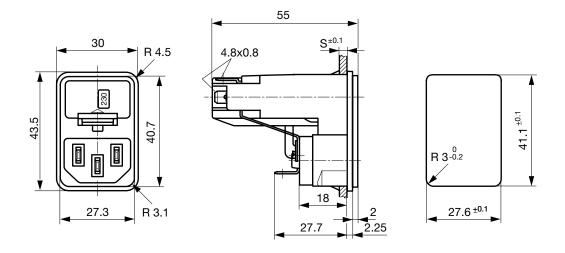
Screw-on mounting



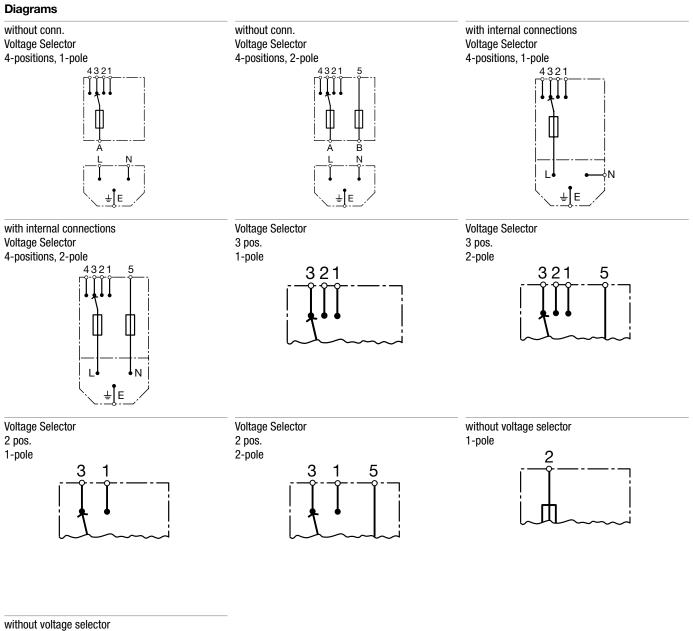




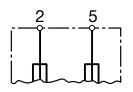
Snap-in mounting



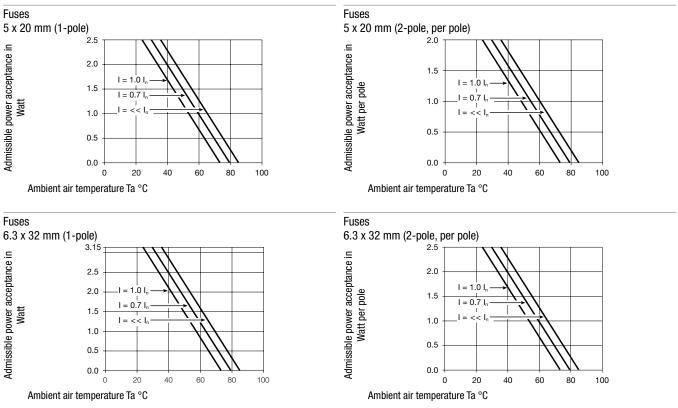
# KEC



2-pole



## **Derating Curves**



#### **All Variants**

Panel mounting	Panel Thickness s [mm]	Fuseholder	Voltage Selector	Internally wired	V-Lock	Order Number
Snap-in	1.5	1-pole	-	•		4303.0032
Snap-in	1.5	1-pole	3/4 digits	•		4303.0092
Snap-in	1.5	1-pole	2 pos.	•		4303.0212
Snap-in	2	1-pole	-	•		4303.0033
Snap-in	2	1-pole	3/4 digits	•		4303.0093
Snap-in	2	1-pole	2 pos.	•		4303.0213
Snap-in	2.5	1-pole	-	•		4303.0034
Snap-in	2.5	1-pole	3/4 digits	•		4303.0094
Snap-in	2.5	1-pole	2 pos.	•		4303.0214
Snap-in	1.5	1-pole	-			4303.1032
Snap-in	1.5	1-pole	3/4 digits			4303.1092
Snap-in	1.5	1-pole	2 pos.			4303.1212
Snap-in	2	1-pole	-			4303.1033
Snap-in	2	1-pole	3/4 digits			4303.1093
Snap-in	2	1-pole	2 pos.			4303.1213
Snap-in	2.5	1-pole	-			4303.1034
Snap-in	2.5	1-pole	3/4 digits			4303.1094
Snap-in	2.5	1-pole	2 pos.			4303.1214
Snap-in	1.5	2-pole	-	•		4303.0002
Snap-in	1.5	2-pole	3/4 digits	•		4303.0062
Snap-in	1.5	2-pole	2 pos.	•		4303.0182
Snap-in	2	2-pole	-	•		4303.0003

Panel mounting	Panel Thickness s [mm]	Fuseholder	Voltage Selector	Internally wired	V-Lock	Order Number
Snap-in	2	2-pole	3/4 digits	٠		4303.0063
Snap-in	2	2-pole	2 pos.	•		4303.0183
Snap-in	2.5	2-pole	-	•		4303.0004
Snap-in	2.5	2-pole	3/4 digits	•		4303.0064
Snap-in	2.5	2-pole	2 pos.	•		4303.0184
Snap-in	1.5	2-pole	-			4303.1002
Snap-in	1.5	2-pole	3/4 digits			4303.1062
Snap-in	1.5	2-pole	2 pos.			4303.1182
Snap-in	2	2-pole	-			4303.1003
Snap-in	2	2-pole	3/4 digits			4303.1063
Snap-in	2	2-pole	2 pos.			4303.1183
Snap-in	2.5	2-pole	-			4303.1004
Snap-in	2.5	2-pole	3/4 digits			4303.1064
Snap-in	2.5	2-pole	2 pos.			4303.1184
Screw	-	1-pole	-	•		4303.0031
Screw	-	1-pole	3/4 digits	•		4303.0091
Screw	-	1-pole	2 pos.	٠		4303.0211
Screw	-	1-pole	-			4303.1031
Screw	-	1-pole	3/4 digits			4303.1091
Screw	-	1-pole	2 pos.			4303.1211
Screw	-	2-pole	-	•		4303.0001
Screw	-	2-pole	3/4 digits	•		4303.0061
Screw	-	2-pole	2 pos.	•		4303.0181
Screw	-	2-pole	-			4303.1001
Screw	-	2-pole	3/4 digits			4303.1061
Screw	-	2-pole	2 pos.			4303.1181

#### Most Popular.

Availability for all products can be searched real-time:https://www.schurter.com/en/Stock-Check/Stock-Check-SCHURTER

## Packaging unit 50 Pcs

#### **Required Accessory**

#### Description



Fusedrawer 3 Fusedrawer for Fuse Links 5x20 mm resp. 6.3x32 mm

Fingergrip, 5 x 20, 2-pole, Voltage Selector	4303.2014.00
Fingergrip, 5 x 20, 2-pole, Voltage Selector, 100, 120, 220, 240	4303.2014.01
Fingergrip, 5 x 20, 2-pole, Voltage Selector, 110, 150, 220	4303.2014.02
Fingergrip, 5 x 20, 2-pole, Voltage Selector, 110, 220	4303.2014.03

#### Accessories

**KEC** 

0859.0072

4700.0001



Cord retaining kits Cord retaining strain relief

Flat head, A

Assorted Covers Rear Cover

#### Mating Outlets/Connectors

Category / Description

#### Appliance Outlet Overview complete



4787, Mounting: Screw-on mounting, Appliance Outlet: IEC Solder terminals, 10 A, Suitable for appliances with pro-<br/>tection class I47874788, Mounting: Snap-in version, Appliance Outlet: IEC Solder terminals or quick connect terminals, 10 A, Suitable for<br/>appliances with protection class I4788IEC Appliance Outlet F or H, Screw-on Mounting, Front Side, Solder, PCB or Quick-connect Terminal5091Appliance Outlet further types to KEC5091

#### Connector Overview complete

4782 Mounting: Power Cord, 3 x 1 mm <sup>2</sup> / 3 x 18 AWG, Cable, Connector: IEC C13	4782
4785 Mounting: Power Cord, 3 x 1 mm <sup>2</sup> / 3 x 18 AWG, Cable, Connector: IEC C13	4785
4012 Mounting: Power Supply Cord, 3 x 1 mm <sup>2</sup> , Screw clamps, Connector: IEC C13	4012
4300-06 Mounting: Power Cord, 3 x 1 mm <sup>2</sup> / 3 x 18 AWG, Cable, Connector: IEC C13	4300-06
4781 Mounting: Power Cord, 3 x 1 mm <sup>2</sup> / 3 x 18 AWG, Cable, Connector: IEC C15	4781
Connector further types to KEC	

#### Mating Outlets/Connectors shuttered



#### Connector Overview complete

4783 Mounting: Power Cord, 3 x 1 mm <sup>2</sup> / 3 x 18 AWG, Cable, Connector: IEC C13	4783
Connector further types to KEC	



#### Power Cord Overview complete

VAC13KS, Overview, V-Lock cord retaining, diverse Connector IEC C13, diverse, black	VAC13KS
VAC17KS, V-Lock cord retaining, diverse m, Connector IEC C17, diverse, black / grey / white	VAC17KS
Power Cord further types to KEC	

# **Mouser Electronics**

Authorized Distributor

Click to View Pricing, Inventory, Delivery & Lifecycle Information:

## Schurter:

4303.1063	4303.0001	4303.0091	4303.0003	4303.0004	4303.0031	4303.0032	4303.0033	4303.0034	4303.0061
4303.0062	4303.0063	4303.0064	4303.0093	4303.0181	4303.0182	4303.0183	4303.0184	4303.0211	4303.0212
4303.0213	4303.1001	4303.1003	4303.1031	4303.1032	4303.1061	4303.1062	4303.1064	4303.1092	4303.1093
4303.1181	4303.1182	4303.1184	4303.1211	4303.1212	4303.1495	4303.0092	4303.0002	4303.1091	4303.1034