OP130 Series



Π

"W"

Features:

- TO-46 hermetically sealed package
- Focused and non-focused optical light pattern
- Enhanced temperature range
- Mechanically and spectrally matched to other OPTEK devices
- Choice of power ranges
- Choice of narrow or wide irradiance pattern

Description:

Each **OP130** series device is a 935 nm gallium arsenide (GaAs) infrared LED mounted in a hermetically sealed TO-46 package that provides an enhanced temperature range with a variety of power ranges The TO-46 housing also offers high power dissipation and superior protection for hostile environments.

Each **OP130** device has a narrow beam with an inclusive angle at half power points of 18°. Each **OP130W** series device has a broad irradiance pattern of 50° at half power points, providing relatively even illumination over a large area. *These devices are designed to efficiently operate with OP800, OP593, OP598 and OP599 phototransistors or the OP830 photodarlington.*

Please refer to Application Bulletins 208 and 210 for additional design information and reliability (degradation) data.

Custom electrical, wire and cabling and connectors are available. Contact your local representative or OPTEK for more information.

Applications:

- Non-contact reflective object sensor
- Assembly line automation
- Machine automation
- Machine safety
- End of travel sensor

Ordering Information							
Part Number	LED Peak Wavelength	Output Power (mW/cm ²) Min / Max	Lens Type	Total Beam Angle	Lead Length (Min)		
OP130	-	1.0 / NA	Dome	18°			
OP131		3.0 / NA					
OP132		4.0 / NA					
OP133	935 nm	5.0 / NA			0.50"		
OP130W		1.0 / NA					
OP132W		4.0 / NA	Flat	50°			
OP133W		5.0 / NA					



General Note

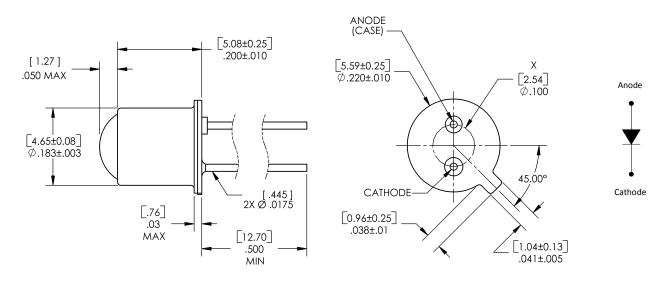
TT Electronics reserves the right to make changes in product specification without notice or liability. All information is subject to TT Electronics' own data and is considered accurate at time of going to print.

OP130 Series



Electrical Specifications

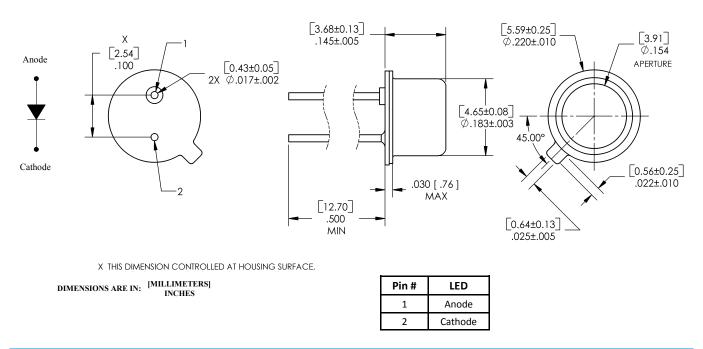
OP130, OP131, OP132, OP133



X THIS DIMENSION CONTROLLED AT HOUSING SURFACE.

DIMENSIONS ARE IN: [MILLIMETERS] INCHES

OP130W, OP132W, OP133W



General Note

TT Electronics reserves the right to make changes in product specification without notice or liability. All information is subject to TT Electronics' own data and is considered accurate at time of going to print.

OP130 Series



Electrical Specifications

Absolute Maximum Ratings ($T_A = 25^{\circ}$ C unless otherwise noted)	
Storage Temperature Range	-65° C to +150° C
Operating Temperature Range	-65° C to +125° C
Reverse Voltage	2.0 V
Continuous Forward Current	100 mA
Peak Forward Current (2 us pulse width, 0.1% duty cycle)	10.0 A
Lead Soldering Temperature [1/16 inch (1.6 mm) from case for 5 seconds with soldering iron]	260° C ⁽¹⁾⁽²⁾
Power Dissipation	200 mW ⁽³⁾

Electrical Characteristics (T_A = 25° C unless otherwise noted)

SYMBOL	PARAMETER	MIN	ТҮР	MAX	UNITS	TEST CONDITIONS
	Radiant Power Output					
Po	OP130, OP130W	1.0	-	-		
	OP131	3.0	-	-	mW	$I_{\rm F} = 100 {\rm mA}^{(3)}$
	OP132, OP132W	4.0	-	-		
	OP133, OP133W	5.0	-	-		
V _F	Forward Voltage	-	-	1.75	V	I _F = 100 mA ⁽³⁾
I _R	Reverse Current	-	-	100	μΑ	V _R = 2.0 V
λ_{P}	Wavelength at Peak Emission	-	935	-	nm	I _F = 10 mA
β	Spectral Bandwidth between Half Power Points	-	50	-	nm	I _F = 10 mA

Notes:

1. RMA flux is recommended. Duration can be extended to 10 seconds maximum when flow soldering.

2. Derate linearly 2.0 mW/° C above 25° C.

3. Measurement made with 100 μ s pulse measured at the trailing edge of the pulse with a duty cycle of 0.1% and an I_F = 100 mA.

Electrical Characteristics (T _A = 25° C unless otherwise noted—for reference only)							
SYMBOL	PARAMETER	MIN	ТҮР	МАХ	UNITS	TEST CONDITIONS	
$\Delta\lambda_P/\Delta T$	Spectral Shift with Temperature	-	+0.30	-	nm/°C	I _F = Constant	
θ_{HP}	Emission Angle at Half Power Points OP130 series OP130W series		18 50	- -	Degree	I _F = 100 mA	
t _r	Output Rise Time	-	1000	-	ns	I _{F(PK)} =100 mA, PW=10 μs, and D.C.=10.0%	
t _f	Output Fall Time	-	500	-	ns		

General Note

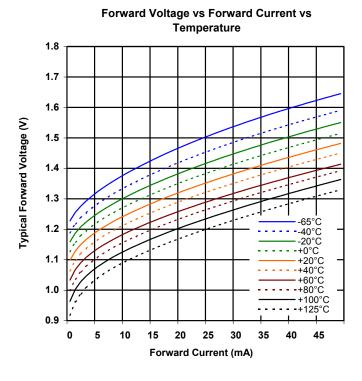
TT Electronics reserves the right to make changes in product specification without notice or liability. All information is subject to TT Electronics' own data and is considered accurate at time of going to print.

OP130 Series

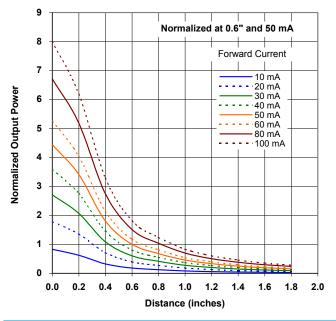


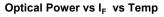
Performance

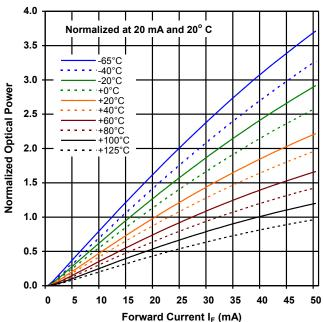
OP130 Series (including "W" devices)



Distance vs Output Power vs Forward Current







TT Electronics reserves the right to make changes in product specification without notice or liability. All information is subject to TT Electronics' own data and is considered accurate at time of going to print.

General Note

Mouser Electronics

Authorized Distributor

Click to View Pricing, Inventory, Delivery & Lifecycle Information:

TT Electronics:

OP133 OP133W OP130 OP130W OP131 OP131W OP132 OP132W