## Product data sheet Characteristics

## **XB5AT842**

red Ø40 Emergency stop, switching off Ø22 latching push-pull 1NC



#### Main

Range of product Harmony XB5				
Product or component type	Complete emergency stop push-button Complete emergency switching off push-button			
Device short name	XB5			
Bezel material	Plastic			
Fixing collar material	Plastic			
Mounting diameter	22 mm			
Sale per indivisible quantity	1			
Shape of signaling unit head	Round			
Type of operator	Mechanical latching			
Reset	Push-pull			
Operator profile	Red mushroom Ø 40 mm unmarked			
Contacts type and composition	1 NC			
Contacts operation	Slow-break			
Connections - terminals	Screw clamp terminals : <= 2 x 1.5 mm² with cable end conforming to EN 60947-1 Screw clamp terminals : >= 1 x 0.22 mm² without cable end conforming to EN 60947-1			

## Complementary

Main				
Range of product	Harmony XB5			
Product or component type	Complete emergency stop push-button Complete emergency switching off push-button			
Device short name	XB5			
Bezel material	Plastic			
Fixing collar material	Plastic			
Mounting diameter	22 mm			
Sale per indivisible quantity	1			
Shape of signaling unit head	Round			
Type of operator	Mechanical latching			
Reset	Push-pull			
Operator profile	Red mushroom Ø 40 mm unmarked			
Contacts type and composition	1 NC			
Contacts operation	Slow-break			
Connections - terminals	Screw clamp terminals : <= 2 x 1.5 mm <sup>2</sup> with cable end conforming to EN 60947-1 Screw clamp terminals : >= 1 x 0.22 mm <sup>2</sup> without cable end conforming to EN 60947-1			
Complementary				
Height	43 mm			
Width	40 mm			
Depth	82 mm			
Terminals description ISO n°1	(11-12)NC			
Product weight	0.065 kg			
Resistance to high pressure washer	7000000 Pa at 55 °C,distance: 0.1 m			
Contacts usage	Standard contacts			
Positive opening	With positive opening conforming to EN/IEC 60947-5-1 appendix K			
Operating travel	1.5 mm (NC changing electrical state) 4.3 mm (total travel)			
May 45, 2047				

Mechanical durability	300000 cycles				
Tightening torque	0.81.2 N.m conforming to EN 60947-1				
Shape of screw head	Cross head compatible with Philips no 1 screwdriver Cross head compatible with pozidriv No 1 screwdriver Slotted head compatible with flat Ø 4 mm screwdriver Slotted head compatible with flat Ø 5.5 mm screwdriver				
Contacts material	Silver alloy (Ag/Ni)				
Short circuit protection	10 A cartridge fuse type gG conforming to EN/IEC 60947-5-1				
[lth] conventional free air thermal current	10 A conforming to EN/IEC 60947-5-1				
[Ui] rated insulation voltage	600 V (degree of pollution: 3) conforming to EN 60947-1				
[Uimp] rated impulse withstand voltage	6 kV conforming to EN 60947-1				
[le] rated operational current	3 A at 240 V, AC-15, A600 conforming to EN/IEC 60947-5-1 6 A at 120 V, AC-15, A600 conforming to EN/IEC 60947-5-1 0.1 A at 600 V, DC-13, Q600 conforming to EN/IEC 60947-5-1 0.27 A at 250 V, DC-13, Q600 conforming to EN/IEC 60947-5-1 0.55 A at 125 V, DC-13, Q600 conforming to EN/IEC 60947-5-1 1.2 A at 600 V, AC-15, A600 conforming to EN/IEC 60947-5-1				
Electrical durability	1000000 cycles, AC-15, 2 A at 230 V, operating rate: 3600 cyc/h, load factor: 0.5 conforming to EN/ IEC 60947-5-1 appendix C 1000000 cycles, AC-15, 3 A at 120 V, operating rate: 3600 cyc/h, load factor: 0.5 conforming to EN/ IEC 60947-5-1 appendix C 1000000 cycles, AC-15, 4 A at 24 V, operating rate: 3600 cyc/h, load factor: 0.5 conforming to EN/ IEC 60947-5-1 appendix C 1000000 cycles, DC-13, 0.2 A at 110 V, operating rate: 3600 cyc/h, load factor: 0.5 conforming to EN/IEC 60947-5-1 appendix C 1000000 cycles, DC-13, 0.5 A at 24 V, operating rate: 3600 cyc/h, load factor: 0.5 conforming to EN/ IEC 60947-5-1 appendix C				
Electrical reliability IEC 60947-5-4	$\Lambda$ < 10exp(-6) at 5 V, 1 mA in clean environment conforming to EN/IEC 60947-5-4 $\Lambda$ < 10exp(-8) at 17 V, 5 mA in clean environment conforming to EN/IEC 60947-5-4				

#### Environment

Environment				
Protective treatment	TH			
Ambient air temperature for storage	-4070 °C			
Ambient air temperature for operation	-4070 °C			
Overvoltage category	Class II conforming to IEC 60536			
IP degree of protection	IP69 IP67 IP66 conforming to IEC 60529 IP69K			
NEMA degree of protection	NEMA 13 NEMA 4X			
IK degree of protection	IK03 conforming to IEC 50102			
Standards	EN/ISO 13850 UL 508 EN/IEC 60204-1 EN/IEC 60947-5-5 IEC 60364-5-53 EN/IEC 60947-1 EN/IEC 60947-5-4 CSA C22.2 No 14 JIS C 4520 EN/IEC 60947-5-1			
Product certifications	CSA DNV RINA LROS (Lloyds register of shipping) UL listed BV GL			
Vibration resistance	5 gn 2500 Hz IEC 60068-2-6			
Shock resistance 30 gn (duration = 18 ms) for half sine wave acceleration conforming to IEC 60068-2 50 gn (duration = 11 ms) for half sine wave acceleration conforming to IEC 60068-2				

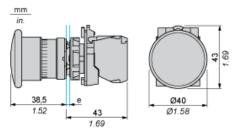
## Offer Sustainability

Sustainable offer status	Not Green Premium product	
RoHS (date code: YYWW)	Compliant - since 0914 - Schneider Electric declaration of conformity	
	Schneider Electric declaration of conformity	
REACh	Reference not containing SVHC above the threshold	
	Reference not containing SVHC above the threshold	
Product end of life instructions	Need no specific recycling operations	

# XB5AT842

# Product data sheet Dimensions Drawings

## Dimensions

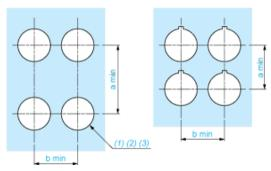


e: clamping thickness: 1 to 6 mm / 0.04 to 0.24 in.

## **XB5AT842**

Panel Cut-out for Pushbuttons, Switches and Pilot Lights (Finished Holes, Ready for Installation)

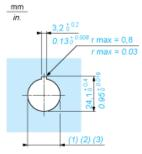
Connection by Screw Clamp Terminals or Plug-in Connectors or on Printed Circuit Board



- Diameter on finished panel or support
- For selector switches and Emergency stop buttons, use of an anti-rotation plate type ZB5AZ902 is recommended.  $\emptyset$ 22.5 mm recommended ( $\emptyset$ 22.3  $_0$  <sup>+0.4</sup>) /  $\emptyset$ 0.89 in. recommended ( $\emptyset$ 0.88 in.  $_0$  <sup>+0.016</sup>) (2)

Connections	a in mm	a in in.	b in mm	b in in.
By screw clamp terminals or plug-in connector	40	1.57	30	1.18
By Faston connectors	45	1.77	32	1.26
On printed circuit board	30	1.18	30	1.18

#### **Detail of Lug Recess**



- Diameter on finished panel or support
- For selector switches and Emergency stop buttons, use of an anti-rotation plate type ZB5AZ902 is recommended.  $\emptyset$ 22.5 mm recommended ( $\emptyset$ 22.3  $_0$  <sup>+0.4</sup>) /  $\emptyset$ 0.89 in. recommended ( $\emptyset$ 0.88 in.  $_0$  <sup>+0.016</sup>)

# **Mouser Electronics**

**Authorized Distributor** 

Click to View Pricing, Inventory, Delivery & Lifecycle Information:

Schneider Electric: XB5AT842