

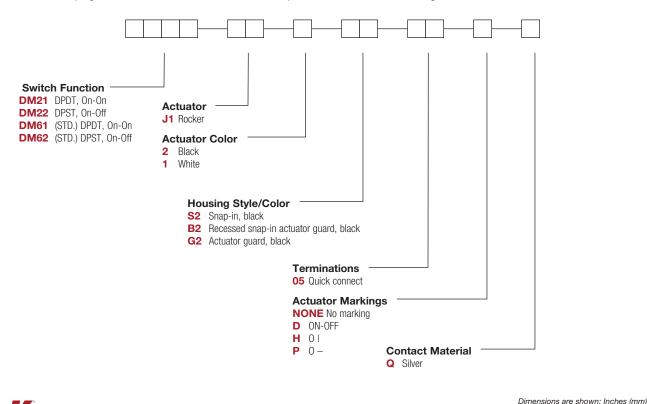
### **Typical Applications**

- Computers
- Appliances
- Electric tools
- UL 61058-1 c 🕄 us 🛣 15

#### **Specifications Materials** CONTACT RATING: HOUSING & ACTUATOR: 6/6 nylon (UL94V-2), black. DM21, DM22: MOVABLE CONTACTS: DM2X Models: Copper, silver plated. DM6X Models: Coin silver, silver plated. GP (general purpose) 3 AMPS 125 VAC 50/60 Hz T85 10,000 cycles STATIONARY CONTACTS & TERMINALS: Copper or brass, silver plated. 2 AMPS 250 VAC 50/60 Hz T85 10,000 cycles CONTACT SPRING: Music wire or stainless steel. R (resistive) 3 AMPS 30 VDC T85 10,000 cycles DM61, DM62: NOTE: Any models supplied with Q contact material are RoHS compliant. GP (general purpose) NOTE: Specifications and materials listed above are for standard switches. 10 AMPS 125 VAC 50/60 Hz T85 10,000 cycles For information on specific and custom switches, consult Customer Service Center. 5 AMPS 250 VAC 50/60 Hz T85 10,000 cycles R (resistive) 10 AMPS 30 VDC T85 10,000 cycles ELECTRICAL LIFE: 10,000 make-and-break cycles at full load. INSULATION RESISTANCE: $10^9 \Omega$ min. DIELECTRIC STRENGTH: 1,000 Vrms min. @ sea level. OPERATING TEMPERATURE: -20°C to +65°C

### **Build-A-Switch**

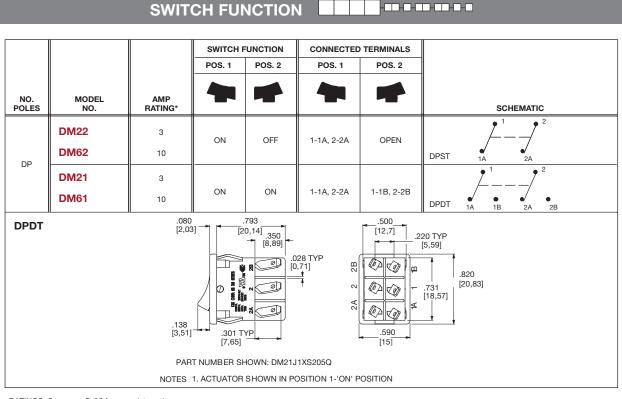
To order, simply select desired option from each category and place in the appropriate box. Available options are shown and described on pages G–66 and G–68. For additional options not shown in catalog, consult Customer Service Center.







Specifications and dimensions subject to change



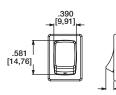
RATINGS: See page G-65 for complete ratings.



UL 61058-1 tested to 30C temperature rise @ 6,000 cycles.



J1 ROCKER



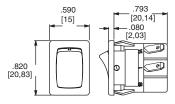
OPTION CODE	ACTUATOR COLOR
2	BLACK
1	WHITE

**NOTE:** Actuator finish: matte. Other colors available, consult Customer Service Center.

-----

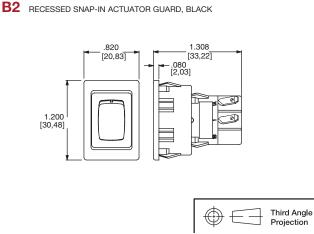
# HOUSING STYLE/COLOR

S2 SNAP-IN, BLACK



**NOTE:** Housing finish: matte. Other colors available, consult Customer Service Center.





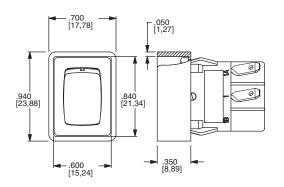
Dimensions are shown: Inches (mm) Specifications and dimensions subject to change Rocker

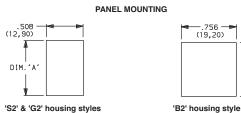
TTT

G

#### HOUSING STYLE/COLOR ----

G2 ACTUATOR GUARD, BLACK







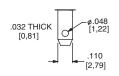
NOTE: Blank insert available for SP models only, see page H-76.

PANEL THICKNESS	DIM 'A' 'S2' & 'G2' HOUSING STYLES	DIM 'A' 'G2' OPTION SP MODELS ONLY	DIM 'A' 'B2' HOUSING STYLES
.030–.049	.756	0.764	1.068
(0,76) (1,24)	(19,20)	(19,41)	(27,13)
.049–.079	.764	0.780	1.076
(1,24) (2,01)	(19,41)	(19,81)	(27,33)
.079–.118	.780	n/a	1.092
(2,01) (3,00)	(19,81)		(27,74)

-0-0

### **TERMINATIONS**

05 QUICK CONNECT



	ACTUATOR			
NONE NO MARKING	D ON-OFF	Ηοι	<b>P</b> o-	
	ON OFF	<b>–</b> <b>0</b>		

NOTE: Orientation of actuator markings and terminals.

<sup>1</sup>D & P' marking options: marking color white, standard for all actuator colors except white actuators. Black marking color standard for white actuators. Consult Customer Service Center for other available marking colors.

### **CONTACT MATERIAL**

OPTION CODE	CONTACT AND TERMINAL MATERIAL	RATINGS				
•	SILVER <sup>1,2</sup>	DM21, DM22:	GP (general purpose)	3 AMPS 125 VAC 50/60 Hz T85 10,000 cycles		
Q	GIEVEN			2 AMPS 250 VAC 50/60 Hz T85 10,000 cycles		
			R (resistive)	3 AMPS 30 VDC T85 10,000 cycles		
		DM61, DM62:	GP (general purpose)	10 AMPS 125 VAC 50/60 Hz T85 10,000 cycles		
				5 AMPS 250 VAC 50/60 Hz T85 10,000 cycles		
			R (resistive)	10 AMPS 30 VDC T85 10,000 cycles		

\* Note: See Technical Data section of this catalog for RoHS compliant and compatible definitions and specifications.

<sup>1</sup> MOVABLE CONTACT: DM2X Models: Copper, silver plated. DM6X Models: Coin silver, silver plated.

<sup>2</sup> STATIONARY CONTACTS & TERMINALS: Copper or brass, silver plated.

NOTE: Any models supplied with Q contact material are RoHS compliant.



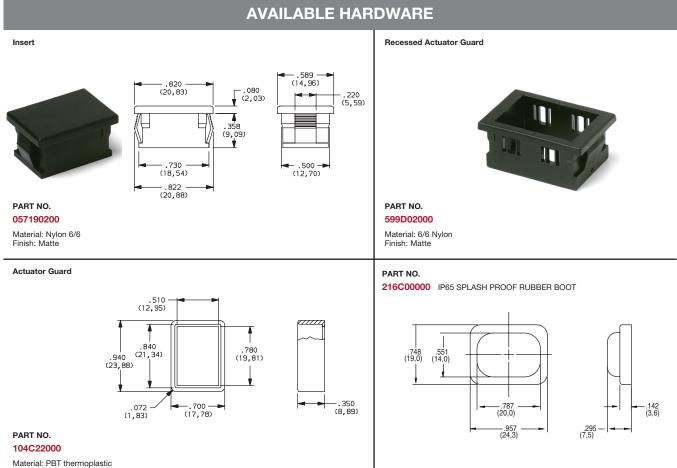
Dimensions are shown: Inches (mm)

Specifications and dimensions subject to change



-2

c 91 US (15



Finish: Matte

CeK 2 aug 16

G



Dimensions are shown: Inches (mm)

Specifications and dimensions subject to change







### Features/Benefits

- 3 AMPS to 10 AMPS
- Illuminated LED
- Positive detent
- **RoHS** compliant

## **Typical Applications**

- Instrumentation
- Industrial
- Office machines

c <b>AJ</b> <sup>15</sup> (	JL 61058-1
-----------------------------	------------

3 AMPS 30 VDC 10,000 cycles

10 AMPS 30 VDC 10,000 cycles

DIELECTRIC STRENGTH: 1.000 Vrms min. @ sea level.

INSULATION RESISTANCE: 10<sup>9</sup> Ω min.

**Specifications** 

CONTACT RATING:

GP (general purpose)

R (resistive)

R (resistive)

DM14 and DM24 Models:

DM54 and DM64 Models:

GP (general purpose)

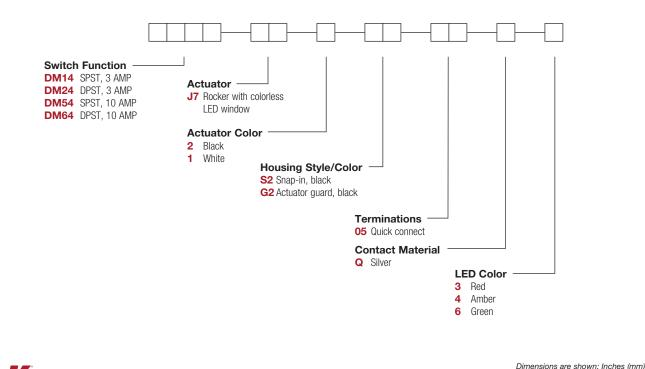
#### **Materials**

HOUSING: 6/6 nylon (UL94V-2), black. ACTUATOR: 6/6 nylon (UL94V-2), black. MOVABLE CONTACTS: DM14 and DM24 Models: Copper, silver plated. DM54 and DM64 Models: Coin silver, silver plated. 3 AMPS @ 125 V AC; 2 AMPS @ 250 V AC. STATIONARY CONTACTS & TERMINALS: Copper or brass, silver plated. LED TERMINALS: Brass, unplated. CONTACT SPRING: Music wire or stainless steel. OPERATING TEMPERATURE: -20°C to +65°C 10 AMPS @ 125 V AC; 5 AMPS @ 250 V AC (UL). NOTE: Any models supplied with Q contact material are RoHS compliant. ELECTRICAL LIFE: 10,000 make-and-break cycles at full load.

NOTE: Specification and materials listed above are for standard switches. For information on specific and custom switches, consult Customer Service Center.

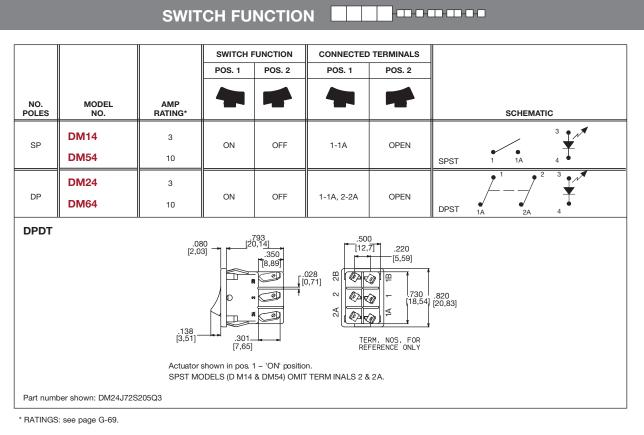
### **Build-A-Switch**

To order, simply select desired option from each category and place in the appropriate box. Available options are shown and described on pages G-70 and G-72. For additional options not shown in catalog, consult Customer Service Center.






Specifications and dimensions subject to change



c 🕄 US 🔣 15

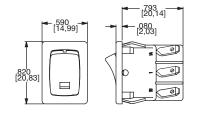


J7 ROCKER WITH COLORLESS LED WINDOW



### HOUSING STYLE/COLOR

S2 SNAP-IN, BLACK



NOTE: Housing finish: matte. Other colors available, consult Customer Service Center.





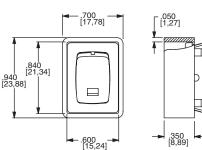
-----

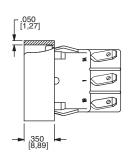
Dimensions are shown: Inches (mm) Specifications and dimensions subject to change Rocker

G

### HOUSING STYLE/COLOR

G2 ACTUATOR GUARD, BLACK







NOTE: Blank insert available for SP models only, see page H-80.

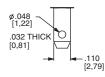
PANEL THICKNESS	DIM 'A' 'S2' & 'G2' HOUSING STYLES	DIM 'A' with 'G2' option SP MODELS ONLY
.030–.049	0.756	0.764
(0,76) (1,24)	(19,20)	(19,41)
.049–.079	0.764	0.780
(1,24) (2,01)	(19,41)	(19,81)
.079–.118 (2,01) (3,00)	.780 (19,81)	

-0-0

NOTE: Any models supplied with Q contact material are RoHS compliant.

## TERMINATIONS

05 QUICK CONNECT



# CONTACT MATERIAL

OPTION CODE	CONTACT AND TERMINAL MATERIAL	RATINGS				
	SILVER 1,2	DOWED	DM14, DM24:	GP (general purpose)	3 AMPS @ 125 V AC; 2 AMPS @ 250 V AC.	
Q	OILVEIT	POWER	POWER	R (resistive)	3 AMPS 30 VDC 10,000 cycles	
			DM54, DM64:	GP (general purpose)	10 AMPS @ 125 V AC; 5 AMPS @ 250 V AC.	
				R (resistive)	10 AMPS 30 VDC 10,000 cycles	

\* Note: See Technical Data section of this catalog for RoHS compliant and compatible definitions and specifications.

<sup>1</sup> MOVABLE CONTACTS: DM14 and DM24 models: Copper, silver plated. DM54 and DM64 models: Coin silver, silver plated.

<sup>2</sup> STATIONARY CONTACTS & TERMINALS: Copper or brass, silver plated.



### \_\_\_\_

## LED COLOR

						RECOMMENDED RESISTOR @ VOLTAGE		
OPTION CODE	LED COLOR	FORWARD V <sub>FD</sub>	CURRENT LLED	REVERSE V <sub>R</sub>	INTENSITY M <sub>CD</sub>	5V	12V	24V
3	Red	2.1	10	4V	1.6 typ.	270	1K	2.2K
4	Amber	2.2	20	4V	2.5 typ.	150	510	1.2K
6	Green	2.1	20	4V	2.0 typ.	150	510	1.2K

G–72

**End** Rocker

G

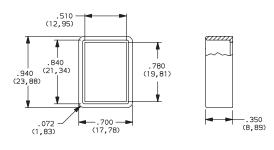


Dimensions are shown: Inches (mm) Specifications and dimensions subject to change

Third Angle Projection

#### **AVAILABLE HARDWARE** Blank Insert Recessed Bracket — .589 — (14,96) -.820 -(20,83) (2,03) -.220 (5,59) .358 (9,09) 730 - .500 -(18,54) -.822 -(20,88) PART NO. PART NO. 057190200 599D02000 Material: Zinc nylon 6/6 Material: 6/6 Nylon Finish: Matte Finish: Matte

Actuator Guard




PART NO. 104C22000

Material: PBT thermoplastic Finish: Matte

Rocker





Specifications and dimensions subject to change



G









CeK 6 jul 17

# **Mouser Electronics**

Authorized Distributor

Click to View Pricing, Inventory, Delivery & Lifecycle Information:

# C&K Switches:

DM24J72S205Q6
DM54J72S205Q3
DM14J72S205Q3
DM62J12S205Q
DM61J12S205PQ
DM61J12S205PQ
DM61J12S205Q
DM62J12S205Q
DM62J12S205Q
DM62J12S205Q
DM62J12S205Q
DM62J12S205Q
DM62J12S205Q
DM61J12S205Q
DM61J12S205Q
DM61J12S205Q
DM62J12S205Q
DM62J12S205Q
DM62J12S205Q
DM61J12S205Q
DM61J12S205Q
DM14J72S205Q
DM14J72S205Q
DM14J72S205Q

DM62J12S205DQ
DM62J12S205DQ
DM62J12S205DQ
DM62J12S205Q
DM14J72S205Q</td