D Series

Miniature Snap-in Power Rocker Switches

Features/Benefits

- Momentary and maintained models
- PC and quick connect terminals
- Recessed bracket available prevents accidental actuation
- RoHS compliant
- Gold plated options available

Typical Applications

- Small appliances
- Computers and peripherals
- Medical instrumentation



UL 61058-1





Specifications

CONTACT RATING:

D101, D102, D103, D105, D108, D201, D202, D203

GP (general purpose)

4 AMPS 125 VAC 50/60 Hz T85 10,000 cycles

2 AMPS 250 VAC 50/60 Hz T85 10,000 cycles

R (resistive)

4 AMPS 30 VDC T85 10,000 cycles D501, D502, D503, D508, D601, D602, D608

GP (general purpose)

10 AMPS 125 VAC 50/60 Hz T85 10,000 cycles

5 AMPS 250 VAC 50/60 Hz T85 10,000 cycles

R (resistive)

10 AMPS 30 VDC T85 10,000 cycles

0.4VA @ 20V AC/DC (gold plating) available upon request

ELECTRICAL LIFE: 10,000 make-and-break cycles at full load.

INSULATION RESISTANCE: $10^9 \Omega$ min.

DIELECTRIC STRENGTH: 1.000 Vrms min. @ sea level.

Materials

ACTUATOR & HOUSING: 6/6 nylon (UL 94V-2), color black, finish: matte.

MOVABLE CONTACTS: D10X and D20X Models: Copper, silver plated. D50X and D60X Models: Coin silver, silver plated.

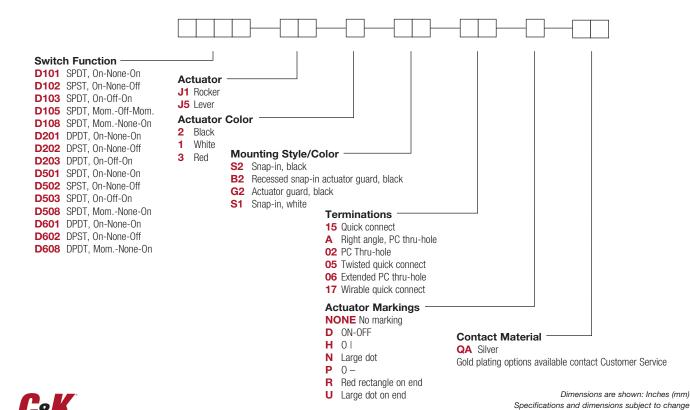
STATIONARY CONTACTS AND TERMINALS: Copper or brass, silver plated. Gold plating available.

CONTACT SPRING: Music wire or stainless steel. OPERATING TEMPERATURE: -30°C to +65°C

NOTE: Specifications and materials listed above are for standard switches. For information on specific and custom switches, consult Customer Service Center,

Build-A-Switch

To order, simply select desired option from each category and place in the appropriate box. Available options are shown and described on pages G-61 through G-65. For additional options not shown in catalog, consult Customer Service Center.







D Series Miniature Snap-in Power Rocker Switches

SWITCH FUNCTION

			SWITCH FUNCTION		CONNECTED TERMINALS				
			POS. 1	POS. 2	POS. 3	POS. 1	POS. 2	POS. 3	
NO. POLES	MODEL NO.	AMP RATING*		4	4		4	4	SCHEMATIC
	D102 D502	4 10	ON	NONE	OFF			OPEN	SPST 1 1A
	D101 D501	4 10		NONE			N/A		- 1
SP	D103 D503	4 10	ON	OFF	ON	1-1A	OPEN	1-1B	<i>.</i>
	D105	4	мом.	OFF	мом.				SPDT ^{1A} ^{1B}
	D108 D508	4 10	мом.	NONE	ON		N/A		
SPDT	er shown: D101J12S2		actuator sho	.031 x . (0,79) (4,75)	. 220 (20, 8 . 218 (5, 54	1A TYP	05.	
	D202 D602	4 10	ON	NONE	OFF		N/A	OPEN	DPST 1A 2A
DP	D201 D601	4 10	ON	NONE	- ON	1-1A, 2-2A		1-1B, 2-2B	
	D203 D608	10	MOM.	OFF NONE	_		OPEN N/A	_	1A 1B 2A 2B DPDT
DPDT		.138 ————————————————————————————————————	.715 (18,16	(2, .26 (7, .2 (1, .2 (20) 34	.820 (20,83) 2 (22,83) 2	.874 (22,20) .400 (10,16) .339 (23,85)	155 TYP (3,94) 18 1730 1(18,54) 11A 1,050 (1,27)	II.
Part num	ber shown: D201J12S	215QA					TERMINAL NOS. FOR REF. ONLY		

MOM. = Momentary *AMP RATING: see G-60 See CONTACT MATERIALS, page G-64.



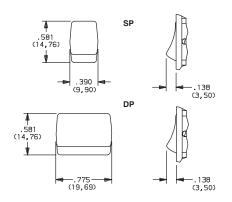


D Series

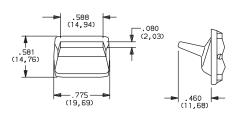
Miniature Snap-in Power Rocker Switches



J1 ROCKER



J5 LEVER



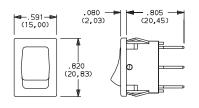
OPTION CODE	ACTUATOR COLOR		
2	BLACK		
1	WHITE		
3	RED		

NOTE: Actuator finish: matte. Other colors available, consult Customer Service Center.

'J5' actuator available only with DP models D201, D202, D601 and D602.

MOUNTING STYLE/COLOR

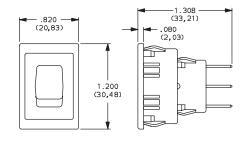
S SNAP-IN



	OPTION CODE	HOUSING COLOR		
	2	(STD.) BLACK		
_	1	WHITE		

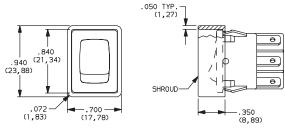
NOTE: Frame finish on housing: matte. Other colors available, consult Customer Service Center.

B2 RECESSED SNAP-IN ACTUATOR GUARD, BLACK



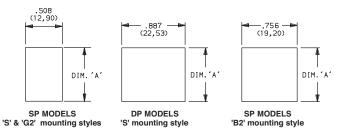
NOTE: Vertical mount, SP models only.

G2 ACTUATOR GUARD, BLACK



NOTE: Vertical mount, SP models only.

PANEL MOUNTING



PANEL THICKNESS	DIM 'A' SP & DP MODELS 'S' MOUNTING STYLE	DIM 'A' WITH 'G2" OPTION SP MODELS ONLY	DIM 'A' SP MODELS 'B' MOUNTING STYLE	
.030049	.756	.764	1.068	
(0,76) (1,24)	(19,20)	(19,41)	(27,13)	
.049079	.764	.780	1.076	
(1,24) (2,01)	(19,41)	(19,81)	(27,33)	
.079118 (2,01) (3,00)	.780 (19,81)	n/a		

NOTE: Blank insert available for SP models only, see page G-64.





D Series Miniature Snap-in Power Rocker Switches

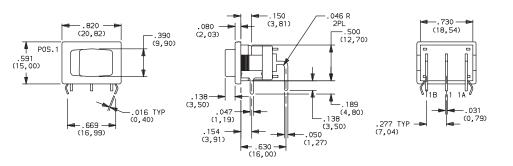
DP

400

(10, 16)

TERMINATIONS

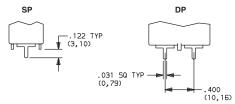
A RIGHT ANGLE, PC THRU-HOLE

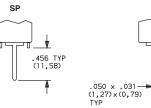


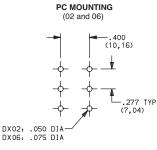
PC MOUNTING .476 (12,09) .059-669 (16,99) -.277 (7**,**04) .063 DIA-.075 DIA (1,91ø)3PL

Available with D101, D102, D501, D502 SP models only.









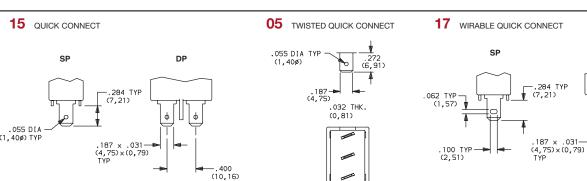
DP

-.400 (10,16)

φ

Available with DX01 and DX02 models only.

Available with DX01 and DX02 models only.



Available with DX01 and DX02 models only.

NOTE: Terminals are twisted

Available with DX01 and DX02 models only.

ACTUATORS

















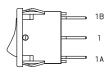












'D, H, P & U' marking options: marking color white, standard for all actuator colors except white. Black marking color, standard for white actuators. 'R & N' marking option: red marking color, standard. Consult Customer Service Center for other available marking colors. NOTE: Orientation of actuator markings and terminals.





D Series

Miniature Snap-in Power Rocker Switches

CONTACT MATERIAL

OPTION CODE	CONTACT AND TERMINAL MATERIAL		RATINGS		
		D101, D102, D103, D105, D108, D201, D202, D203			
QA	SILVER ¹	GP (general purpose)	4 AMPS 125 VAC 50/60 Hz T85 10,000 cycles		
			2 AMPS 250 VAC 50/60 Hz T85 10,000 cycles		
		R (resistive)	4 AMPS 30 VDC T85 10,000 cycles		
		D501, D502, D503, D508, D601, D602, D608			
		GP (general purpose)	10 AMPS 125 VAC 50/60 Hz T85 10,000 cycles		
			5 AMPS 250 VAC 50/60 Hz T85 10,000 cycles		
		R (resistive)	10 AMPS 30 VDC T85 10,000 cycles		

¹MOVABLE CONTACT: D10X and D20X MODELS: Copper, silver plated. D50X and D60X MODELS: Coin silver, silver plated. STATIONARY CONTACTS & TERMINALS: Copper or brass, silver plated.

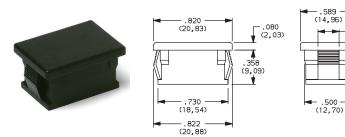


0.4VA @ 20V AC/DC Gold plated options avilable contact Customer Service.

AVAILABLE HARDWARE

-.220 (5,59)

SP Only



Recessed Actuator Guard, SP Only



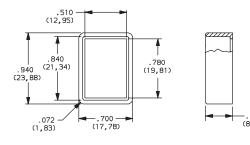
PART NO. 057190200 BLACK

Material: Nylon 6/6 Finish: Matte

599D02000 BLACK

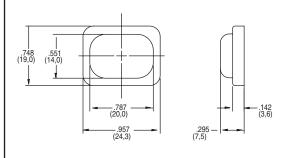
Material: 6/6 Nylon Finish: Matte

Actuator Guard



PART NO.

216C00000 IP54 SPLASH PROOF RUBBER BOOT



PART NO. 104C22000

Material: PBT thermoplastic

Finish: Matte





Mouser Electronics

Authorized Distributor

Click to View Pricing, Inventory, Delivery & Lifecycle Information:

C&K Switches:

D602J11S202PQF D501J12S215PQF D501J12S215PQF D501J12S2APQF D501J12S21TNQF D502J12S215PQF D601J12S215PQF D602J12S215PQF D502J12S217PQF D101J12S205QF D101J12S202QF D602J12S215PQF D102J12S215PQF D102J12S215PQF D101J12S205QF D602J12S217PQF D101J12S215PQF D101J12S215PQF D102J12S215PQF D102J12S205PQF D501J12S205PQF D501J12S205PQF D501J12S205PQF D501J12S205PQF D501J12S205PQF D502J12S215PQF D502J12S215PQF D502J12S215PQF D502J12S215PQF D502J12S215PQF D502J12S215PQF D502J12S205PQF D602J12S205PQF D602J12S205PQA D101J12G215PQA D602J12S207PQA