# C87, Cylindrical Aluminum Case, Overpressure Protection, 420 VAC/470 VAC



#### **Overview**

C87 is a polypropylene metallized film, with a cylindrical aluminium can-type construction filled with resin. It uses faston, plastic deck or cable terminals, and an overpressure safety device.

## **Applications**

Typical applications include motor run S2 safety class: single-phase motors, low power electric motors and compressors.

#### **Benefits**

- · Self-healing
- · VDE, CQC and UL810 approved
- · Rated frequency of 50 Hz and 60 Hz
- · High capacitance density
- · Safety device protection

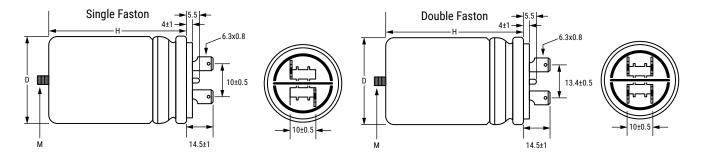


## **Part Number System**

C87	8	В	F	3	4300	AA	4	J
	Series	Marking	Case & Fixing Bolt Code	Terminal Style	Capacitance Code (pF)	Packaging	Internal Use	Tolerance
C87 = Motor Run Capacitors	0 = 10,000 hours/ 420 VAC (Class B) or 3,000 hours/ 470 VAC (Class C) 8 = 30,000 hours/ 420 VAC (Class A) or 10,000 hours/ 470 VAC (Class B)	C870: C = Standard D = UL Z = Special C878: A = Standard B = UL Z = Special	with M8 bolt G = Cylindrical aluminum can	1 = Single faston 2.8 x 0.8 (hole) 2 = Single faston 6.3 x 0.8 3 = Double faston 6.3 x 0.8 4 = Single faston 2.8 x 0.8 (slot) 5 = Single faston 2.8 x 0.5 (hole)	Digits 2 - 4 indicate the first three digits of the capacitance value. First digit indicates the number of zeros to be added.	AA = Standard	0, 1, 2, 4, 5 = Standard	



## **Dimensions - Millimeters**



D	Н	Mounting
+1/-0	±2	Stud (M)
25	48	M8 x 10
25	60	M8 x 10
25	78	M8 x 10
30	48	M8 x 10
30	60	M8 x 10
30	78	M8 x 10
35	48	M8 x 10
35	60	M8 x 10
35	78	M8 x 10
35	98	M8 x 10
40	78	M8 x 10
40	98	M8 x 10
45	78	M8 x 10
45	98	M8 x 10
45	133	M8 x 10
50	133	M12 x 12.5
55	133	M12 x 12.5
60	98	M12 x 12.5
60	133	M12 x 12.5

# Qualification

Reference Standards	IEC 252;EN 60252-1:2011/A1/2013, VDE, CQC, UL810 (construction only), approved up to 500 VAC
Vibration Test	IEC 68-2-6



## **Performance Characteristics**

Type of Service	Continuous
Operating Class	
C87/8	Class B 10,000 hours at 470 VAC, Class A 30,000 hours at 420 VAC
C87/0	Class B 10,000 hours at 420 VAC, Class C 3,000 hours at 470 VAC
Temperature Range	-25 to +85°C
Rated Voltage	470 VAC
Rated Frequency	50 – 60 Hz
Voltage Rise/Fall Time (Maximum)	0 = 15 V/μs 8 = 20 V/μs
Maximum Permissible Voltage	1.10 x rated voltage
Maximum Permissible Current	1.30 x rated current
Dissipation Factor (DF)	20 x 10 <sup>-4</sup> at +20°C, 50 Hz
Safety Class	S2
Maximum Altitude	2,000 m
Capacitance Tolerance	±5%
Mounting	Any position
Case	Aluminium
Disk	Thermoplastic Polymer V0 (UL 94) Plastic deck with: - self-extinguishing features V0 (UL94) - GWT-GWFI-GWIT value in conformity with the Standard IEC60335-1 ed. 4 par. 30/EN60335-1 ed.3 par.30
Filling Resin	Polyurethane
Dielectric	Polypropylene
Plates	Self-healing metal layer
Test Voltage Terminal to Terminal $(V_{_{TT}})$	2 V <sub>n</sub> for 2 seconds
Test Voltage Terminal to Can $(V_{TC})$	2,000 V for 2 seconds
Total Harmonic Distortion	Up to 10%
Fire Load	40 MJ/kg
Air Distance Between Live Parts	≥ 5 mm
Air Distance Between Live Parts and Case	≥ 6 mm
Vibration Test	IEC 68-2-6
Maximum Tightening Torque	5 Nm (M8), 10 Nm (M12)



# **Table 1 – Ratings & Part Number Reference**

Capacitance		<b>Maximum Dim</b>	ensions in mm	dV/dt	Packaging		
Value (µF)	VAC	D	Н	(V/µs)	Quantity	Termination	Part Number
1	470	25	48	20	162	Single faston	C878AF24100AA5J
1.5	470	30	48	20	115	Single faston	C878AF24150AA4J
2	470	30	48	20	115	Single faston	C878AF24200AA4J
2.5	470	30	48	20	115	Single faston	C878AF24250AA4J
3	470	30	48	20	115	Single faston	C878AF24300AA4J
4	470	35	48	20	86	Single faston	C878AF24400AA4J
5 6	470 470	35 30	48 78	20 20	86 115	Single faston	C878AF24500AA4J
6.3	470 470	35	60	20	115 86	Single faston Single faston	C878AF24600AA0J C878AF24630AA2J
7	470	30	78	20	115	Single faston	C878AF24700AA0J
7.5	470	30	78	20	115	Single faston	C878AF24750AA0J
8	470	30	78	20	115	Single faston	C878AF24800AA0J
10	470	35	78	20	86	Single faston	C878AF25100AA0J
12	470	35	78	20	86	Single faston	C878AF25120AA0J
16	470	40	78	20	62	Single faston	C878AF25160AA0J
20	470	45	78	20	50	Single faston	C878AF25200AA0J
25	470	45	98	20	50	Single faston	C878AF25250AA0J
30	470	45	98	20	50	Single faston	C878AF25300AA0J
40	470	45	133	20	50	Single faston	C878AF25400AA0J
1	470	30	48	20	115	Double faston	C878AF34100AA4J
1.8	470	30	48	20	115	Double faston	C878AF34180AA0J
2 2.5	470 470	30	48	20	115 115	Double faston	C878AF34200AA4J
3	470 470	30 30	48 48	20 20	115	Double faston Double faston	C878AF34250AA4J C878AF34300AA4J
3.5	470	35	48	20	86	Double faston	C878AF34350AA4J
4	470	35	48	20	86	Double faston	C878AF34400AA4J
5	470	35	48	20	86	Double faston	C878AF34500AA4J
6	470	30	78	20	115	Double faston	C878AF34600AA0J
7.5	470	30	78	20	115	Double faston	C878AF34750AA0J
8	470	30	78	20	115	Double faston	C878AF34800AA0J
10	470	35	78	20	86	Double faston	C878AF35100AA0J
12	470	35	78	20	86	Double faston	C878AF35120AA0J
12.5	470	35	78	20	86	Double faston	C878AF35125AA0J
14	470	40	78	20	62	Double faston	C878AF35140AA0J
15	470	40	78	20	62	Double faston	C878AF35150AA0J
16 18	470 470	40 45	78 78	20 20	62 50	Double faston Double faston	C878AF35160AA0J C878AF35180AA0J
20	470	45	78 78	20	50	Double faston	C878AF35200AA0J
25	470	45	98	20	50	Double faston	C878AF35250AA0J
30	470	45	98	20	50	Double faston	C878AF35300AA0J
31.5	470	45	98	20	50	Double faston	C878AF35315AA0J
35	470	45	133	20	50	Double faston	C878AF35350AA0J
40	470	45	133	20	50	Double faston	C878AF35400AA0J
1	470	30	48	20	115	Double faston	C878BF34100AA4J
1.5	470	30	48	20	115	Double faston	C878BF34150AA4J
2	470	30	48	20	115	Double faston	C878BF34200AA0J
2.5	470	30	48	20	115	Double faston	C878BF34250AA4J
3	470	30	48	20	115	Double faston	C878BF34300AA4J
3.5 4	470 470	35 35	48 48	20 20	86 86	Double faston Double faston	C878BF34350AA4J C878BF34400AA0J
5	470	30	60	20	115	Double faston	C878BF34500AA0J
6	470	30	78	20	115	Double faston	C878BF34600AA0J
7.5	470	30	78	20	115	Double faston	C878BF34750AA0J
8	470	30	78	20	115	Double faston	C878BF34800AA0J
10	470	35	78	20	86	Double faston	C878BF35100AA0J
11	470	35	78	20	86	Double faston	C878BF35110AA0J
12	470	35	78	20	86	Double faston	C878BF35120AA0J
15	470	40	78	20	62	Double faston	C878BF35150AA0J
16	470	40	78	20	62	Double faston	C878BF35160AA0J
20	470	45	78	20	50	Double faston	C878BF35200AA0J
23	470	45	78	20	50	Double faston	C878BF35230AA0J
Capacitance Value (µF)	VAC	B (mm)	H (mm)	dV/dt (V/μs)		Termination	Part Number



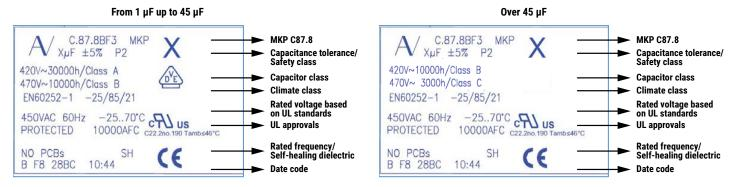
# Table 1 – Ratings & Part Number Reference cont'd

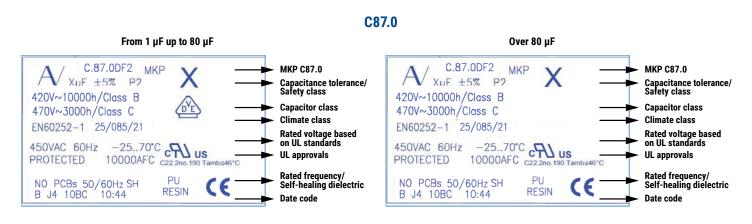
Capacitance	VAC	Maximum Dimensions in mm		dV/dt	Packaging	Towningtion	Don't Number
Value (μF)	VAC	D	Н	(V/µs)	Quantity	Termination	Part Number
25	470	45	98	20	50	Double faston	C878BF35250AA0J
29	470	45	98	20	50	Double faston	C878BF35290AA0J
30	470	45	98	20	50	Double faston	C878BF35300AA0J
35	470	45	133	20	50	Double faston	C878BF35350AA0J
40	470	45	133	20	50	Double faston	C878BF35400AA0J
46	470	50	133	20	40	Double faston	C878BF35460AA0J
55	470	50	133	20	40	Double faston	C878BF35550AA0J
60	470	50	133	20	40	Double faston	C878BF35600AA0J
3	470	30	48	15	115	Single faston	C870CF24300AA4J
4	470	30	48	15	115	Single faston	C870CF24400AA4J
5	470	35	48	15	86	Single faston	C870CF24500AA4J
6	470	30	60	15	115	Single faston	C870CF24600AA1J
8	470	30	78	15	115	Single faston	C870CF24800AA0J
10	470	30	78	15	115	Single faston	C870CF25100AA0J
12	470	35	78	15	86	Single faston	C870CF25120AA0J
12.5	470	35	78	15	86	Single faston	C870CF25125AA0J
14	470	35	78	15	86	Single faston	C870CF25140AA0J
16	470	35	78	15	86	Single faston	C870CF25160AA0J
18	470	40	78	15	62	Single faston	C870CF25180AA0J
20	470	40	78	15	62	Single faston	C870CF25200AA0J
25	470	40	98	15	62	Single faston	C870CF25250AA1J
30	470	40	98	15	62	Single faston	C870CF25300AA1J
40	470	45	98	15	50	Single faston	C870CF25400AA0J
5	470	35	48	15	86	Double faston	C870CF34500AA4J
8	470	30	78	15	115	Double faston	C870CF34800AA0J
9	470	30	78	15	115	Double faston	C870CF34900AA0J
10	470	30	78	15	115	Double faston	C870CF35100AA0J
14	470	35	78	15	86	Double faston	C870CF35140AA0J
15	470	35	78	15	86	Double faston	C870CF35150AA0J
16	470	35	78	15	86	Double faston	C870CF35160AA0J
18	470	40	78	15	62	Double faston	C870CF35180AA0J
20	470	40	78	15	62	Double faston	C870CF35200AA0J
22	470	40	78	15	62	Double faston	C870CF35220AA0J
25	470	45	78	15	50	Double faston	C870CF35250AA0J
30	470	40	98	15	62	Double faston	C870CF35300AA1J
35	470	45	98	15	50	Double faston	C870CF35350AA0J
40	470	45	98	15	50	Double faston	C870CF35400AA0J
45	470	45	133	15	50	Double faston	C870CF35450AA0J
50	470	50	133	15	40	Double faston	C870CG35500AA1J
60	470	60	98	15	28	Double faston	C870CG35600AA5J
70	470	55	133	15	32	Double faston	C870CG35700AA1J
75	470	60	133	15	28	Double faston	C870CG35750AA0J
80	470	50	133	15	40	Double faston	C870CG35800AA2J
100	470	55	133	15	32	Double faston	C870CG36100AA0J
110	470	60	133	15	28	Double faston	C870CG36110AA0J
Capacitance Value (µF)	VAC	B (mm)	H (mm)	dV/dt (V/µs)		Termination	Part Number



## **Marking**

#### C87.8







# Marking (cont.d)

Mar	Manufacturing Date Code (IEC-60062)						
	Y = Year, Z = Month						
Year	Code	Month	Code				
2010	Α	January	1				
2011	В	February	2				
2012	С	March	3				
2013	D	April	4				
2014	Е	May	5				
2015	F	June	6				
2016	Н	July	7				
2017	J	August	8				
2018	K	September	9				
2019	L	October	0				
2020	М	November	N				
2021	N	December	D				
2022	Р						
2023	R						
2024	S						
2025	T						
2026	U						
2027	V						
2028	W						
2029	Х						
2030	Α						



### **Environmental Compliance**

As a leading global supplier of electronic components and an environmentally conscious company, KEMET continually aspires to improve the environmental effects of our manufacturing processes and our finished electronic components.

In Europe (RoHS Directive) and in some other geographical areas such as China (China RoHS), legislation has been enacted to prevent or otherwise limit the use of certain hazardous materials including lead (Pb), in electronic equipment. KEMET monitors legislation globally to ensure compliance and endeavors to adjust our manufacturing processes and/or electronic components as may be required by applicable law.

For military, medical, automotive, and some commercial applications, the use of lead (Pb) in the termination is necessary and/or required by design. KEMET is committed to communicating RoHS compliance to our customers. Information related to RoHS compliance will be provided in datasheets and using specific identifiers on the packaging labels.

All KEMET power film capacitors are RoHS compliant.

#### **Materials & Environment**

The selection of raw materials used by KEMET for the production of its electronic components is the result of extensive experience and with specific attention toward environmental protection. KEMET selects its suppliers according to ISO 9001 standards and performs statistical analysis on the raw materials purchased before acceptance for use in the manufacture of our electronic components. All materials are, to the best of KEMET's knowledge, non-toxic and free from cadmium, mercury, chrome and compounds, polychlorine triphenyl (PCB), bromide and chlorinedioxins bromurate clorurate, CFC and HCFC, and asbestos.

#### **Insulation Resistance**

As the capacitor temperature increases, the insulation resistance decreases. This is due to the increased electron activity. Low insulation resistance can also be the result of moisture trapped in the windings, caused by a prolonged exposure to excessive humidity.

## **Dissipation Factor**

Dissipation factor is a complex function involved with the inefficiency of the capacitor. The  $tg\delta$  may change up and down with increased temperature. For more information, please refer to Performance Characteristics.



## **Sealing**

#### **Hermetically Sealed Capacitors**

As the temperature increases, the pressure inside the capacitor increases. If the internal pressure is high enough, it can cause a breach in the capacitor, which can result in leakage, impregnation, filling fluid or moisture susceptibility.

#### **Resin Encased/Wrap & Fill Capacitors**

The resin seals on resin-encased and wrap-and-fill capacitors will withstand short-term exposure to high humidity environments without degradation. Resins and plastic tapes will form a pseudo-impervious barrier to humidity and chemicals. These case materials are somewhat porous and through osmosis can cause contaminants to enter the capacitor. The second area of contaminated absorption is the lead-wire/resin interface. Since resins cannot bond 100% to tinned wires, there can be a path formed up to the lead wire into the capacitor section. Aqueous cleaning of circuit boards can aggravate this condition.

#### **Barometric Pressure**

The altitude at which hermetically sealed capacitors are operated, controls the voltage rating of the capacitor. As the barometric pressure decreases, the susceptibility to terminal arc-over increases. Non-hermetic capacitors can be affected by internal stresses due to pressure changes. This can be in the form of capacitance changes, or dielectric arc-over, as well as low insulation resistance. Heat transfer can also be affected by altitude operation. Heat, generated in an operation, cannot be dissipated properly and can result in high RI2 losses and eventual failure.

#### Radiation

Radiation capabilities of capacitors must be taken into consideration. Electrical degradation in the form of dielectric embitterment can take place causing shorts or opens.



## **KEMET Electronics Corporation Sales Offices**

For a complete list of our global sales offices, please visit www.kemet.com/sales.

#### **Disclaimer**

All product specifications, statements, information and data (collectively, the "Information") in this datasheet are subject to change. The customer is responsible for checking and verifying the extent to which the Information contained in this publication is applicable to an order at the time the order is placed. All Information given herein is believed to be accurate and reliable, but it is presented without guarantee, warranty, or responsibility of any kind, expressed or implied.

Statements of suitability for certain applications are based on KEMET Electronics Corporation's ("KEMET") knowledge of typical operating conditions for such applications, but are not intended to constitute – and KEMET specifically disclaims – any warranty concerning suitability for a specific customer application or use. The Information is intended for use only by customers who have the requisite experience and capability to determine the correct products for their application. Any technical advice inferred from this Information or otherwise provided by KEMET with reference to the use of KEMET's products is given gratis, and KEMET assumes no obligation or liability for the advice given or results obtained.

Although KEMET designs and manufactures its products to the most stringent quality and safety standards, given the current state of the art, isolated component failures may still occur. Accordingly, customer applications which require a high degree of reliability or safety should employ suitable designs or other safeguards (such as installation of protective circuitry or redundancies) in order to ensure that the failure of an electrical component does not result in a risk of personal injury or property damage.

Although all product-related warnings, cautions and notes must be observed, the customer should not assume that all safety measures are indicted or that other measures may not be required.

# **Mouser Electronics**

**Authorized Distributor** 

Click to View Pricing, Inventory, Delivery & Lifecycle Information:

# KEMET:

C870CF35100AA0	U C870DF24800AA1	U C870DF35200AA0	J C870ZF35200ZC1	C878FE35225AA0R
C870CF35250AA1J	C877ZF25400ZA0J	C878AF24630TF2J	C870DG35600AA1J	C878HF44800SD0J
C878HF44200SD4J	C870ZG35650ZC0J	C878AE35250AA0J	C878HF44400SD1J	C870DF35350AA0J
C870DG36100AA0J	C878BF25150AA0J	C878BF35140AA0J	C878HF44400SD4J	C878BF35400SA0J
C878BF25200AA0J	C878BF25140AA0J	C878AF24250AA1J	C870DF35250AA1J	C878AF35160AA0J
C878BF35250SA0J	C870DF25400AA0J	C878AF35400AA0J	C878AF34350AA4J	C878AF25160AA1J
C878AE34630AA2J	C870ZG35700ZB0J	C870CF25400AA0J	C870CF35200AA1J	C878ZE24400TF6J
C878AF24400AA2J	C870CF24800AA1J	C878ZE35350AA0J	C878AF35140SG0J	C870ZF25140AA0J
C870ZF24630AA4J	C878AF24400TF1J	C878BF34200SA0J	C878BF35120SA0J	C878ZG35500AA1J
C878AF45160AA0J	C870CF25250AA1J	C878BF34400AA1J	C878ZF24400TG4J	C878BF34700AA0J
C878AF25120AA0J	C878HF45160SD0J	C878HF44300SD4J	C870ZF35600ZA2J	C878AF35150AA0J
C878HF44500SD4J	C878BF35150SA0J	C878AF44800AA1J	C878AF35225AA0J	C875CF35800AA0K
C878BF25315AA0J	C878BF25100SF1J	C878BF35200SA0J	C870DF45300AA0J	C870ZF25160AA0J
C878AF24600AA0J	C878BF35150AA0J	C878BF34400SA0J	C878BF25100AA0J	C878BF35100AA0J
C878AF24500AA1J	C878AF24200AA4J	C870CG36100AA0J	C878AF24400SD1J	C870CG35800AA2J
C870CF45400SG0J	C878AF24600AA1J	C878AF34500AA4J	C878AG35600AA0J	C870DF25300AA0J
C870ZF35500AA0J	C870ZF35600AA2J	C870CF35300AA1J	C870CF35400AA0J	C870DF35400AA0J
C870DF24400AA4J	C878AG35400AA2J	C878BF35200AA0J	C878AF35300AA0J	C878BF34400AA4J
C877NE25250AA2J	C877NF25250SC0J	C877NF25350AA0J	C878ZG35400AA2J	C870CF24400TU4J
C878AF24250AA4J	C878AF24150AA1J	C870CF35450AA0J	C878BF24800AA0J	C878BF35350SA0J