Model 91



Features:

- 3/8" diameter
- Single-turn
- Cermet



ELECTRICAL

Standard Resistance Range, Ohms	10 to 2Meg			
Standard Resistance Tolerance	±20%			
Input Voltage, Maximum	250 Vdc or rms not to exceed power rating			
Slider Current, Maximum	100mA or within rated power, whichever is less			
Power Rating, Watts	0.5 at 70°C derating to 0 at 125°C			
End Resistance, Maximum	2 Ohms			
Actual Electrical Travel, Nominal	174°			
Dielectric Strength	500 Vrms			
Insulation Resistance, Minimum	1,000 Megohms			
Resolution	Essentially infinite			
Contact Resistance Variation, Maximum	1% or 1 Ohm, whichever is greater			

ENVIRONMENTAL

Temperature Coefficient, Maximum	±100ppm/°C			
perating Temperature Range -55°C				
Thermal Shock	5 cycles, -55°C to +125°C (1% ΔRT, 1% ΔVR)			
Moisture Resistance	Ten 24 hour cycles (1% ∆RT, IR 100 Megohms Min.)			
Shock, 6ms Sawtooth	100G's (1% ΔRT, 1% ΔVR)			
Vibration	20G's, 10 to 2,000 Hz (1% ΔRT, 1% ΔVR)			
High Temperature Exposure	250 hours at 125°C (2% ΔRT, 2% ΔVR)			
Rotational Life	200 cycles (3% ΔRT)			
Load Life at 0.5 Watts	1,000 hours at 70°C (2% ΔRT)			
Resistance to Solder Heat	260°C for 10 sec. (1% ΔRT)			

MECHANICAL

Mechanical Stops	Solid
Stop Strength	12 ozin. (0.085 N-m)
Torque, Starting Maximum	5ozin. (0.042 N-m)
Weight, Nominal	.03 oz. (0.85 grams)


Specifications subject to change without notice.


Issue B 04/2019 Page 1

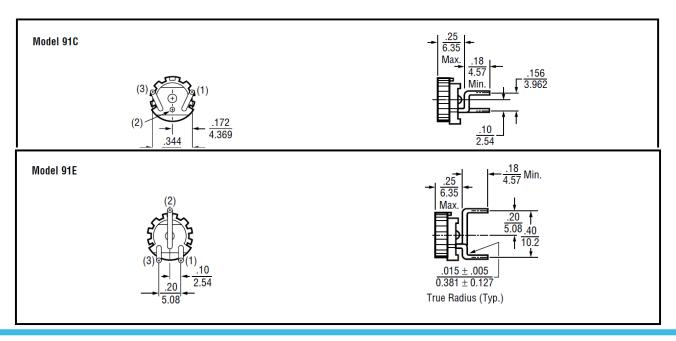
Model 91



TOP ADJUSTMENT (Inch/mm)



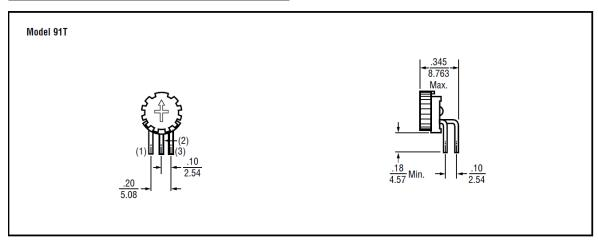




Model 91



SIDE ADJUSTMENT (Inch/mm)









Model 91



STANDARD RESISTANCE VALUES, OHMS

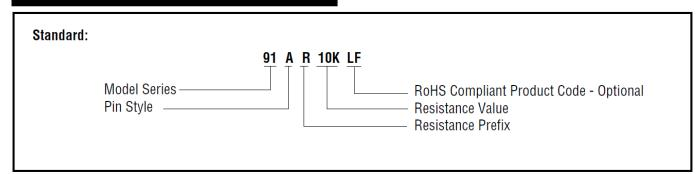
10	200	5K	50K	500K
20	500	10K	100K	1Meg
50	1K	20K	200K	2Meg
100	2K	25K	250K	

PACKAGING

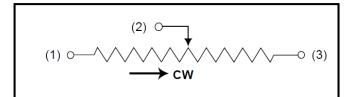
Standard: Boxes

Capacity = 100 Units

ORDERING INFORMATION




CIRCUIT DIAGRAM



NOTES

Metric equivalents, based on 1 inch = 25.4mm are rounded to the same number of significant figures as in the original English units and are provided for general information only.

Tolerances unless otherwise specified: Linear = \pm .01 inches (.25mm) Angular = \pm 2 degrees



Mouser Electronics

Authorized Distributor

Click to View Pricing, Inventory, Delivery & Lifecycle Information:

TT Electronics:

91AR100K 91AR10K 91AR1K 91AR200K 91AR250K 91AR25K 91AR5K 91CR100K 91CR25K 91AR10
91AR100 91AR1MEG 91AR20 91AR200 91AR20K 91AR25K 91AR2MEG 91AR50 91AR500 91AR500K
91AR50K 91BR100 91BR100K 91BR10K 91BR10K 91BR1K 91BR1MEG 91BR20 91BR200 91BR200K 91BR200K
91BR250K 91BR25K 91BR2K 91BR2MEG 91BR50 91BR500 91BR500K 91BR50K 91BR50K 91CR100
91CR10K 91CR1K 91CR1MEG 91CR20 91CR200 91CR200K 91CR20K 91CR250K 91CR2K 91CR2MEG
91CR50 91CR500 91CR500K 91CR50K 91CR5K 91ER100 91ER100K 91ER10K 91ER1K 91ER1MEG 91ER20
91ER200 91ER200K 91ER20K 91ER250K 91ER25K 91ER2K 91ER2MEG 91ER50 91ER500 91ER500K
91ER50K 91ER50K 91TR100 91TR100K 91TR10K 91TR1MEG 91TR20 91TR200 91TR200K 91TR200K
91TR250K 91TR25K 91TR20K 91TR2MEG 91TR50 91TR500K 91TR500K 91TR50K 9