

# **Quick Reference Guide**2-Piece Power Connectors

### THINGS TO CONSIDER WHEN CHOOSING POWER CONNECTORS

**Application.** Does the application require a board-to-board, wire-to-board, wire-to-wire, bus bar, card edge or a combination of these types of connectors?

**Current and Voltage.** Does the connector require power only, or a combination of power and signal? How much current is required in the application? Keep in mind that power connector performance is typically measured in amperes (or amps). The voltage is also very important as it defines the spacing between the contacts.

**Hot-Pluggability.** Will the application be mated while under electrical load? If so, a hot-pluggable connector is required. Many of the products in this guide have been approved for use in hot-plug applications.

### TYPICAL POWER CONNECTOR APPLICATIONS

- AC to DC and DC to DC
- Power Supplies
- High End Computers
- Servers
- Data Storage Equipment
- Telecommunications Switches

- High Density Power Distribution
- Uninterruptible Power Supplies (UPS)
- Removable Battery Packs
- Board Stacking
- Power Distribution



### **Application: Hot Swappable Power Supplies (500w-5KW)**



CHARACTERISTICS					
Connector	MULTI-BEAM XLE	FLATPAQ	MINIPAK HDL		
Current Rating	Up to 75 A*	32 Amps*	Up to 40 Amps*		
Vented Housings	I		I		
Licensed — Second source	I		I		
Height (mm)	12 mm	14 mm	8 mm - 9 mm		
Modular		I			
Active Guides		I			
Customizable	I	I	I		

<sup>\*</sup> Single contact current rating



te.com/products/multibeamxle

### MULTI-BEAM XLE Connector

- New 6 beam power contact offers up to 75 A current rating and delivers more than 200 Amps/linear inch
- New 25A low power contact occupies 50% less pcb space than MULTI-BEAM XL power contacts
- New slim guide sockets reduce the overall PCB footprint
- Vented housing allows for better heat dissipation
- Hot-plug capable

### **Reference Part Numbers\***

6450830-2 6450850-2



### **FLATPAQ Connectors**

- 32 Amp high-performance CROWN BAND power contacts
- True hot-plug power contacts available
- Versatile modular design allows low volume customized configurations to meet your specific application requirements
- Solder and compliant press-fit termination options available
- Rugged design features active guide pins

### Reference Part Numbers\*

6646597-1 6646722-1



te.com/products/minipakhdl

### **MINIPAK HDL Connector**

- High-density, low profile, power/signal, blind-mate connector
- Developed to meet next generation 1U application by reducing airflow impedance
- Hot-pluggable power supplies
- Contacts rated up to 40 amps and deliver more than 150 amps per linear inch

### Reference Part Numbers\*

2-1926732-5 2-1926733-5 1926845-6

### Rechargeable Batteries (for portable/hand-held electronic devices)



### **Battery Interconnects**

- Current capacity 7 Amps/single contact at 30° T-Rise
- Choice of right angle or vertical mount headers with left, right or keyless polarization
- 5 mm pitch headers available for 7.2, 10.8 and 12.0 volts rechargeable batteries

RECHARGEABLE BATTERIES					
Part Number	Pitch (mm)	No. of Positions	Mount	Style	
1827684-1	2	7	Vertical Surface Mount	Receptacle	
1827654-1	2	7	Right Angle Thru-Hole	Plug	
1-1123688-7	2.5	10	Vertical Surface Mount	Receptacle	
6123978-1	2.5	4	Right Angle Thru-Hole	Plug	
120591-1	/	1	Horizontal Thru-Hole	Coin Cell	
5787430-1	5	/	Vertical Solder	Right Hand Plug	
5787441-1	5	1	Right Angle Solder	Keyless Plug	

<sup>\*</sup>Part numbers listed are examples of some available samples, please visit website for additional and mating part numbers.



### **Application: Backplanes**





PRODUCTS					
Amps/Linear Inch	Universal Power Module	MULTIGIG RT	ICCON	MINIPAK HDE	Stacked ICCON
< 125	I.				
125 – 175		I	I		
175 – 225					I
> 225				I	



te.com/products/upm





te.com/products/iccon

### Universal Power Module (UPM) Connectors (Slim UPM shown)

- Varieties of UPM include: standard, high current, slim, low profile
- 2 performance levels
  - Standard 10 amp contact
  - High current 16 Amp contacts
- True hot-plug contacts
- High reliability up to 250 cycles
- Different configurations include right angle, vertical, coplanar and mezzanine

### Reference Part Numbers\*

1903977-1 (Slim UPM), 1645498-2 (Vertical Plug), 5646954-2 (R/A Plug)

### **MULTIGIG RT Connectors**

- 2 mm backplane connectors
- 20 Amp contacts
- Three contact mating lengths are available in 1.5 mm sequence levels
- 1 and 2 row versions to provide maximum trace routing flexibility
- True hot-plug contacts

### Reference Part Numbers\*


1-1410271-1 (Plug) 1410270-2 (Receptacle)

### **ICCON Connectors**

- · With and without locking feature
- 35A current rating
- Slimline version available, 30% smaller footprint
- Board-to-board, board-to-busbar, and wire-to-board application options
- Durable, quick connect/disconnect function for high current space constrained applications

### Reference Part Numbers\*

6643274-1 (Vertical Pin), 6643228-1 (R/A Pin), 6643220-1 (SLIMLINE Socket)



te.com/products/minipakhde

te.com/products/iccon

### **MINIPAK HDE Connectors**

- Designed to compliment other backplane connectors offered by TE including Z-PACK HM-Zd, Z-PACK TinMan and other connectors
- Very high current density 18 Amps per contact, over 250 Amps/linear inch
- Two levels of contact sequencing for mate-first-break-last operation

### **Reference Part Numbers\***

1926226-1 (2x6), 1926229-1 (2x9)

- **Stacked ICCON Connector**
- Very High Current Density Up to 200 Amps per inch
- Occupies less PCB edge space than separate ICCON power and guide modules
- Designed to compliment Z-PACK and other backplane connectors
- Right angle connector to mate motherboard-to-daughterboard power distribution systems
- Ground pin, power pin and mate-first-break-last pin options

### Reference Part Numbers\*

2085181-1 (R/A Socket) 1766663-1 (Vertical Pin)

\*Part numbers listed are examples of some available samples, please visit website for additional and mating part numbers.



### **Application: Cable Power**



CABLE POWER				
Products	Wire Size	Current Rating	Specialty	
MULTI-BEAM XLE	JLTI-BEAM XLE 26-8 AWG		Low, high power options in same connector	
ET POWER	14-10 AWG	up to 35 Amps	Low profile	
RAPID LOCK	12-0 AWG	50-250 Amps	BusBar Quick Connect/ Disconnect	
High Current Universal MATE-N-LOK	30-10 AWG	up to 35 Amps	Panel mount or free hanging versions	
AMP Power Series	300MCM-0 AWG	15-275 Amps	Single & 2 pole Quick Connect/Disconnect	
Wave Crimp	Flat Cable	40-110 Amps	Flat	



te.com/products/multibeamxle



te.com/products/wavecrimp



te.com/products/amppowerseries

### **MULTI-BEAM XLE Cable Receptacles**


- X, Y, Z float mount, blind-mate connectors for drawer type applications
- Allows more angular misalignment than the original MULTI-BEAM XL connector
- Modular design to meet any application
- · Hot-Pluggable
- Panel Mount, Slide-to-Lock and Squeeze-to-Release configurations are available

### **AMPOWER Wave Crimp System**

- Flat cable, dissipates heat better than round wire
- Termination of flat cable requires no stripping. Provides a reliable low resistance, gas tight interface
- Lower operating temperature than standard round/discrete wires
- Easily formed into shape, without cable ties
- · Lower cost than laminated bus bars

### **AMP Power Series Connectors**

- Single pole and 2-pole connector housings, crimp snap-in contacts, and accessories
- Rugged contact design
- Open barrel contacts 6-20AWG on reels for automatic and semiautomatic machine termination
- Compatible with industry alternate standard versions



te.com/products/universalmatenlok

te.com/products/rapidlock



te.com/products/etpower

## High Current Universal MATE-N-LOK II Connectors

- Available in 2-15 circuit sizes for free hanging, panel mount, or wire-to-board connection
- Louvertac band and screw machined contacts provide very high current with low contact resistance
- · No extraction tools required/economical
- Pin and sockets can be intermixed in the same housing

### **RAPID LOCK Bus Bar Connectors**

- Locking feature retains each contact to mating pin
- No installation tools required
- Fast, reliable replacement for power lugs
- Up to 250 Amps per contact; very low contact resistance

### **ET Power Connector**

- Up to 35Amps per contact
- End-to-end stackability
- Low profile, less than 8 mm above PCB
- Cable-to-PCB applications
- Positive latch retention
- Right angle and vertical mounts



### **Industry Standards**

PRODUCTS					
Standards	Z1 Power Connector	MINIPAK HD	Guide Hardware	MULTI-BEAM XLE	
Advanced TCA	1766500-1		1-1469373-1		
PICMG MicroTCA.0		1469920-1			
VITA 41			1410465-1		
VITA 46			1410956-1		
VITA 62				6450843-6	

Note: Part numbers listed in the above table are some available samples for each standard. There are other part numbers and configurations to choose from.



### AdvancedTCA The PICMG 3.0

AdvancedTCA standard defines architecture for modular computing components within communications network infrastructure. The standardization focuses on providing superior power and cooling capabilities in solutions that are cost effective, highly available and highly scalable.



### **MicroTCA** The PICMG

MicroTCA.O standard is complimentary to the AdvancedTCA standard. but is optimized for smaller scale and more price sensitive applications.



### **VITA 41**

Referred to as VXS-VME Switched Serial in the next generation of VME backplanes and introduces features like improved bandwidth. backward compatibility and increased power delivery into the existing VMEbus technology.

### **VITA 46**

Based on VMEbus technology, the standard is defined for 3U and 6U formats and merges the latest in connector and packaging technology with the latest in bus and serial fabric technology.

### VITA 62

The latest in VITA Standards, VITA 62 is currently being defined and will use the standard VPX 3V16U form factor and comply to requirements defined in VITA, 48.0, VITA 62 will define the power generation requirements for a module that can be used to power systems that support a VITA 62 slot on the VPX backplane.



te.com/products/guidehardware

### **Guide Hardware**

- · Guide modules are available for the AdvancedTCA, VITA 41.0 VXS and the VITA 46.0 VPX standards
- · Most guide modules are keyed to prevent misalignment during boardto-board mating
- ATCA guide modules are available for a variety of applications including front board, mid plane, backplane and rear transition modules as specified in the AdvancedTCA specification
- · MULTIGIG RT guide modules meet the VITA 46.0 VPX and VITA 41 VXS standards



te.com/products/multibeamxle

### **MULTI-BEAM XLE Connector**

- VITA 62 standard developed around MULTI-BEAM XLE connector
- · New 6 beam power contacts offer a 50A current rating and lower mating force
- New 20A low power contact occupies 50% less PCB space than MULTI-BEAM XL power contacts
- · Vented housing allows for better heat dissipation



te.com/products/atcapower

### **Z1 Power Connector**

- Designed to PICMG 3.0 AdvancedTCA standard
- · Combines 8 high conductivity size 16 pin & socket contacts with 22 size 22 pin & socket contacts
- Capable of carrying 20 Amps per contact and the signals are capable of carrying 2 Amps per contact



te.com/products/minipakhd

### **MINIPAK HD Connectors**

- · Designed to the MicroTCA.0 standard
- 30 microinches gold plating over
- Hot-plug contact design controls arc during hot-mate/un-mate cycles
- Available to carry up to 14.5 Amps per contact fully loaded

For more information on TE Industry AdvancedTCA, MicroTCA and PICMG are trademarks of Standard Products visit: PICMG-PCI Industrial Computer Manufacturers Group, Inc. VITA, VMEbus, VPX, and VXS are trademarks of VITA. te.com/products/atca



### **Application Diagram**

### **Integrated Backplane Power Systems**

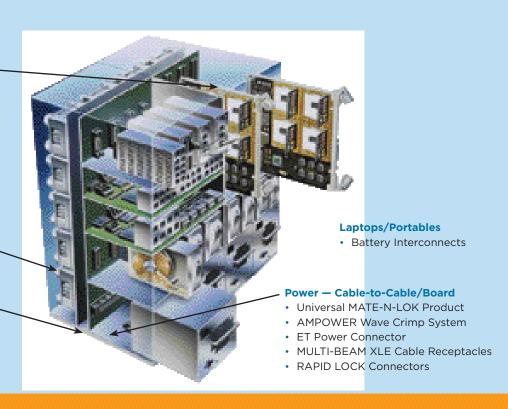
- Universal Power Modules (UPM)
- MINIPAK HDE Connectors
- MULTIGIG RT Power Modules
- · Guide Hardware
- Z1 Power (AdvancedTCA) Connectors

### **Bus Bar-to-Board** -

- ICCON Connectors
- RAPID LOCK Connectors

### Power - Board-to-Board -

- MULTI-BEAM XLE Connectors
- FLATPAQ Modular Connectors
- MINIPAK HDL Connectors
- MINIPAK HD (MicroTCA) Connectors



### FOR MORE INFORMATION

### **TE Technical Support Center**

USA: +1 (800) 522-6752 Canada: +1 (905) 475-6222 Mexico +52 (0) 55-1106-0800 Latin/S. America: +54 (0) 11-4733-2200 +49 (0) 6251-133-1999 Germany: UK: +44 (0) 800-267666 France: +33 (0) 1-3420-8686 Netherlands: +31(0)73-6246-999 China: +86 (0) 400-820-6015

Part numbers in this brochure are RoHS Compliant\*, unless marked otherwise. \*as defined www.te.com/leadfree

Most products in this brochure have been qualified by UL and/or CSA.





### te.com

© 2012 Tyco Electronics Corporation, a TE Connectivity Ltd. Company. All Rights Reserved. 4-1773458-1 CIS LUG FP 1M 02/2012

AMP AMPOWER CROWN BAND ELATPAG ICCON MATE-N-LOK MINIPAK HDE MINIPAK HDI MULTI-BEAM XL, MULTI-BEAM XLE, MULTIGIG RT, RAPID LOCK, Z-PACK, Z-PACK TINMAN, TE Connectivity. TE connectivity (logo) and TE (logo) are trademarks. Other logos, product and/or company names might be trademarks of their respective owners.

### Visit Us On the WEB!

For your power connector needs go to: te.com/products/powerconnectors Check out our selection of videos on YouTube!



### Refer to our catalog:

**Power Connectors & Interconnection Systems** Catalog # 1773096

### Sample Kits!

Sample kits are available for various Power Connectors. Contact your local TE Sales Representative for more information or visit www.te.com



# **Mouser Electronics**

**Authorized Distributor** 

Click to View Pricing, Inventory, Delivery & Lifecycle Information:

TE Connectivity: 6450849-5