
1.0mm Pitch, Board-to-Wire LCD Interface Connectors

MDF76 Series



Features

1. High-speed data transfer

Ground contacts opposite the signal contacts (Receptacle) provide superior impedance matching.

2. EMI protection

Metal shell provides shielding and ground connections.

3. Increased Plug / Receptacle retention force

Unique configuration of the receptacle ground contacts mating with the corresponding plug increases the retention force between them.

(MDF76-30P-1 Plug mated with MDF76KBW or MDF76LBRW Receptacles.)

4. Incorrect insertion prevention

Built-in polarizing features prevent reverse insertion of the plug in the receptacle.

5. High board retention force

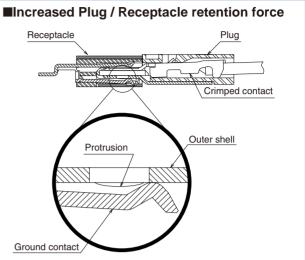
Metal shell is soldered directly to the PC board.

6. RoHS compliant

All components and materials comply with the requirements of EU Directive 2002/95/EC.

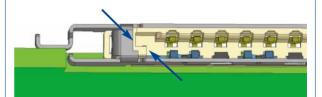
Applications

Notebook computers, desktop computers, Liquid Crystal Panels, LCD monitors and other devices requiring discrete wire connections with a lowprofile high performance connectors.

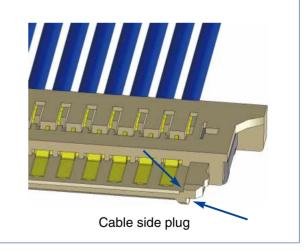


Incorrect insertion prevention

A vertically asymmetrical key form prevents reverse insertion.



Board side receptacle





Product Specifications

Ratings	Current rating (Note 1) Wire size	Wiro oizo	28 to 30 AWG : 1.0A 32 AWG : 0.8A 36 AWG : 0.5A 200V AC	Operating temperature range Operating humidity range	-40°C to +85°C (Note 2) RH 20% to 80%
Raings		WITC 512C		Storage temperature range	-10℃ to +60℃ (Note 3)
	Voltage rating			Storage humidity range	RH 40% to 70% (Note 3)

Item	Specification	Conditions
1. Insulation resistance	100MΩ min.	100V DC
2. Withstanding voltage	No flashover or insulation breakdown	500V AC / 1minute
3. Contact resistance	40mΩ max.	20mV max., at 1 mA.
4. Durability	Contact resistance : $80m\Omega$ max. No deformation of components affecting performance.	50 cycles
5. Vibration	No electrical discontinuity of 1μ s or longer No damage, cracks or parts dislocation.	Frequency : 10 to 55Hz, single amplitude of 0.75mm, 10 cycles in each of the 3 axial directions
6. Shock	No electrical discontinuity of 1μ s or longer No damage, cracks or parts dislocation.	Acceleration of 490m/s ² , 11ms duration, sine half-wave, 3 cycles in each of the 3 axis
7. Humidity	Contact resistance : 80mΩ max., Insulation resistance : 50MΩ min.	96 hours at 60 $\pm 2^\circ \! \mathbb{C},$ and humidity of 90% to 95%
8. Temperature cycle	Contact resistance : $80m\Omega$ max., Insulation resistance : $50M\Omega$ min. No damage, cracks or parts dislocation.	$-55\degreeC \rightarrow 5$ to $35\degreeC \rightarrow 85\degreeC \rightarrow 5$ to $35\degreeC$ Times : 30 min.→ 2 min. to 3 min. → 30 min. → 2min. to 3 min. 5 cycle
9. Resistance to soldering heat	No deformation of components affecting performance.	Reflow : At the recommended temperature profile Manual soldering : 300°C for 3 seconds

Note 1 : The current rating will differ depending on the wire size used.

Note 2 : Includes temperature rise caused by current flow.

Note 3 : The term "storage" refers to products stored for a long period prior to mounting and use.

The operating temperature and humidity range covers the non-conducting condition of connectors after board mounting and the temporary storage conditions of transportation, etc.

Material / Finish

Plug

Part	Material	Finish	Remarks
Insulator	Polyamide	Color : Beige	UL94V-0
Ground plate	Stainless steel	Tin plated	
Crimp contact	Phosphor bronze	Gold plated	

Part Material		Finish	Remarks			
Insulator Polyamide or LCP (Note 4) Color : Beige or black		Color : Beige or black (Note 5)	UL94V-0			
Contacts	Phosphor bronze	Gold plated				
Ground contact	Stainless steel	Tin plated				
Shell	Stall liess steel	Tin plated or gold plated (Note 6)	UL94V-0			

Note 4 : Low profile receptacles MDF76KBW and MDF76LBRW are polyamide. High profile receptacles MDF76TW, and MDF76GW are LCP.

Note 5 : Low profile receptacles MDF76KBW, MDF76TW, and MDF76GW are beige. Reverse mounting MDF76LBRW is black.

Note 6 : Low profile receptacles MDF76KBW and MDF76LBRW have tin plating on the solder leads. High profile receptacles MDF76TW and MDF76GW have gold plating on the solder leads.

Product Number Structure

Refer to the chart below when determining the product specifications from the product number. Please select from the product numbers listed in this catalog when placing orders.

Connector



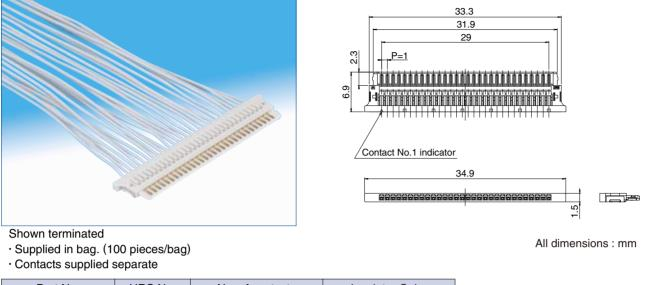
Series Name : MDF76	3 Number of contacts : 30		
2 Form type	Connector type		
Plug Blank : Standard	P : Plug		
Receptacle (Low profile)	S : Receptalce		
KBW : Standard, mid-mount	6 Contact pitch : 1mm		
LBRW : Reverse, mid-mount	6 Housing type		
Receptacle (High profile)	C : Crimp		
TW : Standard, mid-mount	H : Right angle SMT		
GW : Standard, top board			

Contacts

$MDF76 - \frac{2836}{10} \frac{PCF}{2} \frac{A}{3}$

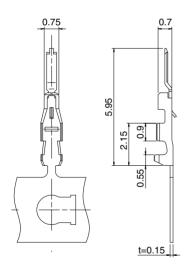
Applicable conductor	8 Plating
2836 : 28 to 36 AWG	A : Gold plated
2 Packaging	
PCF : Male crimp contact / reel	

■Plug (Discrete cable)



Part No.	HRS No.	No. of contacts	Insulator Color
MDF76-30P-1C	547-0918-1	30	Beige

Crimp contact



Part No.	HRS No.	Packaging	Quantity	Finish
MDF76-2836PCFA(41)	547-0919-4 41	Reel	1 Reel / 30,000	Gold plated

•Applicable wire (Tin plated annealed copper wire)

Wire size (Stranded wire conductor)	Jacket diameter		
28 AWG (7 / 0.127mm)			
30 AWG (7 / 0.10mm)	0.6mm max.		
32 AWG (7 / 0.08mm)			
36 AWG (7 / 0.05mm)	0.4mm max.		

Note : When using other than the recommended wire, contact nearest Hirose sales representative.


Tools

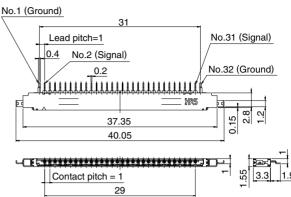
Туре	Part No.	HRS No.	
Applicator	AP105-MDF76-2836P	901-4613-1	
Press	CM-105C	901-0001-0	
Extraction tool	DF-C-PO(B)	550-0179-2	

All dimensions : mm

Receptacles (Low profile)

•Right angle, Standard, mid-mount, SMT

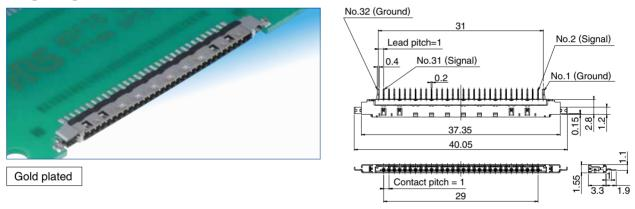




All dimensions : mm

Part No.	HRS No.	No. of contacts	Insulator Color	Packaging	Above the mounting surface
MDF76KBW-30S-1H(55)	547-0606-9 55	30	Beige	3,000 pcs. / reel	1.0mm

•Right angle, Reverse, mid-mount, SMT



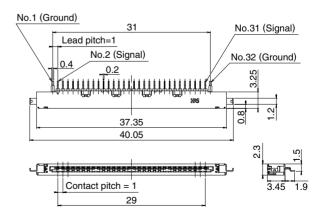
All dimensions : mm

Part No.	HRS No.	No. of contacts	Insulator Color	Packaging	Above the mounting surface
MDF76LBRW-30S-1H(55)	547-0607-1 55	30	Black	3,000 pcs. / reel	1.1mm

Receptacles (High profile)

•Right angle, Standard, mid-mount, SMT






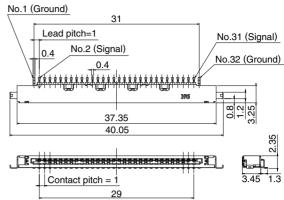
All dimensions : mm

Part No.	HRS No.	No. of contacts	Insulator Color	Packaging	Above the mounting surface
MDF76TW-30S-1H(55)	547-0912-5 55	30	Beige	2,500 pcs. / reel	1.5mm

Receptacles (High profile)

•Right angle, Standard, top board, SMT





All dimensions : mm


Part No.	HRS No.	No. of contacts	Insulator Color	Packaging	Above the mounting surface
MDF76GW-30S-1H(55)	547-0916-6 55	30	Beige	2,500 pcs. / reel	2.35mm

Recommended PCB mounting pattern

Mid-mount

For receptacles : MDF76KBW-30S-1H(**) MDF76LBRW-30S-1H(**) MDF76TW-30S-1H(**)

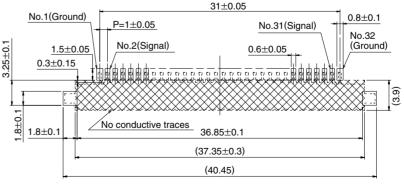
No.1(Ground) (Note)



Note : For MDF76LBRW, No.32 (Ground and No.31 (Signal) are on left side.

•Top board

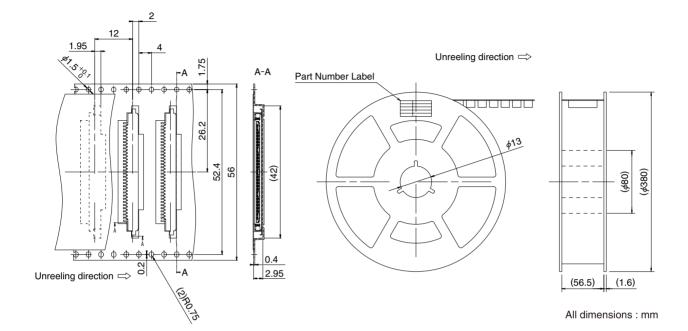
For receptacles : MDF76GW-30S-1H(**)



All dimensions : mm

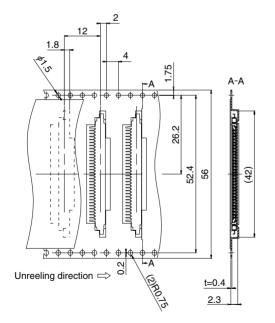
Packaging Specifications

◆MDF76TW-30S-1H(55) MDF76GW-30S-1H(55)



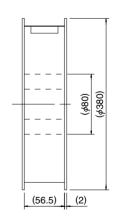
Part Number Label

◆MDF76KBW-30S-1H(55) MDF76LBRW-30S-1H(55)



Unreeling direction ⇒

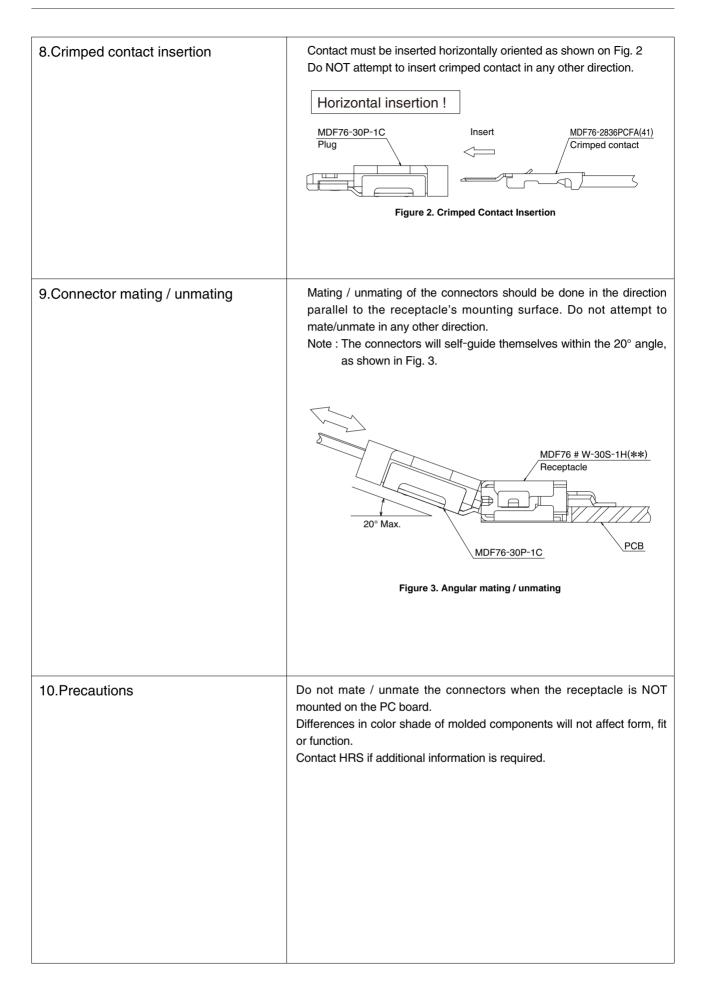
¢13



All dimensions : mm

Usage Recommendations

1.Recommended temperature profile	Temperature (°C) 10sMAX
	255°CMAX
	220°С
	180°C – <u>30 to 60sec</u>
	150
	150 60 to 120sec
	Time (Seconds)
	Note 1 : Up to 2 cycles of Reflow soldering is possible under the same
	conditions, provided that there is a return to normal temperature between the first and second cycle.
	Note 2 : The temperature profile indicates the board surface
	temperature at the point of contacts with the connector terminals.
2.Recommended manual soldering	300±10°C for 3 seconds
3.Recommended screen thickness	Thickness : 0.15mm
and open area ratio	Open area ratio : 100%
4.Board warpage	Maximum of 0.03mm at the connector center, with both ends of the connector as reference points.
5.Cleaning conditions	Refer to "Nylon Connector Use Handbook".
6.Wire preparation and contact crimping	Refer to "Nylon Connector Use Handbook".
	The crimp contact termination must be performed using specified tools. All dimensions and crimp conditions are listed in applicable Crimp
	Condition Table and Crimping Quality Standards Manual.
7.Crimped contact extraction	■ Insert the contact retention tool in the insulator body and carefully lift the
	molded-in retention tab while pulling on the wire at the same time (Fig. 1).
	Do not deflect the molded-in retention tab more than is needed to release
	the contact. The tab should return to its initial position after the contact is removed.
	Note : If the tab is not returning to it's initial position carefully push I back
	before inserting the crimped contact.
	Permanent breakage of the molded-in retention tab will require replacement of the entire plug.
	Contact extraction tool
	Plug Molded-in contact retention tab
	Pull-out
	Alla Manual
	<u>Contact</u> Figure 1. Contact Extraction



MEMO:

MEMO:

USA:

HIROSE ELECTRIC (U.S.A.), INC. HEADQUARTERS CHICAGO OFFICE

2300 Warrenville Road, Suite 150, Downers Grove, IL 60515 Phone : +1-630-282-6700 http://www.hirose.com/us/

USA:

HIROSE ELECTRIC (U.S.A.), INC. BOSTON OFFICE

300 Brickstone Square Suite 201, Andover, MA 01810 Phone : +1-978-662-5255

GERMANY:

HIROSE ELECTRIC EUROPE B.V. NUREMBERG OFFICE

Neumeyerstrasse 22-26, 90411 Nurnberg Phone : +49-911 32 68 89 63 Fax : +49-911 32 68 89 69 http://www.hirose.com/eu/

UNITED KINGDOM: HIROSE ELECTRIC EUROPE BV (UK BRANCH)

4 Newton Court, Kelvin Drive, Knowlhill, Milton Keynes, MK5 8NH Phone : +44-1908 202050 Fax : +44-1908 202058 http://www.hirose.com/eu/

CHINA:

HIROSE ELECTRIC (CHINA) CO., LTD. SHENZHEN BRANCH

Room 09-13, 19/F, Office Tower Shun Hing Square, Di Wang Commercial Centre, 5002 Shen Nan Dong Road, Shenzhen City, Guangdong Province, 518008 Phone : +86-755-8207-0851 Fax : +86-755-8207-0873 http://www.hirose.com/cn/

KOREA:

HIROSE KOREA CO.,LTD.

143, Gongdan 1-daero, Siheung-si, Gyeonggi-do, 15084, Korea Phone : +82-31-496-7000 Fax : +82-31-496-7100 http://www.hirose.co.kr/

INDIA:

HIROSE ELECTRIC SINGAPORE PTE. LTD. BANGALORE LIAISON OFFICE

Unit No-403, 4th Floor, No-84, Barton Centre, Mahatma Gandhi (MG) Road, Bangalore 560 001, Karnataka, India Phone : +91-80-4120 1907 Fax : +91-80-4120 9908 http://www.hirose.com/sg/

USA:

HIROSE ELECTRIC (U.S.A.), INC. SAN JOSE OFFICE

2841 Junction Ave, Suite 200 San Jose, CA. 95134 Phone : +1-408-253-9640 Fax : +1-408-253-9641 http://www.hirose.com/us/

THE NETHERLANDS: HIROSE ELECTRIC EUROPE B.V.

Hogehillweg #8 1101 CC Amsterdam Z-0 Phone : +31-20-6557460 Fax : +31-20-6557469 http://www.hirose.com/eu/

GERMANY:

HIROSE ELECTRIC EUROPE B.V. HANOVER OFFICE

Bayernstr. 3, Haus C 30855 Langenhagen, Germany Phone : +49-511 97 82 61 30 Fax : +49-511 97 82 61 35 http://www.hirose.com/eu/

CHINA:

HIROSE ELECTRIC (CHINA) CO., LTD. (SHANGHAI, HEADQUARTERS)

18, Enterprise Center Tower 2, 209# Gong He Road, Jing'an District, Shanghai, CHINA 200070 Phone : +86-21-6391-3355 Fax : +86-21-6391-3335 http://www.hirose.com/cn/

HONG KONG:

HIROSE ELECTRIC HONGKONG TRADING CO., LTD.

Room 1001, West Wing, Tsim Sha Tsui Centre, 66 Mody Road, Tsim Sha Tsui East, Kowloon, Hong Kong Phone : +852-2803-5338 Fax : +852-2591-6560 http://www.hirose.com/hk/

SINGAPORE:

HIROSE ELECTRIC SINGAPORE PTE. LTD.

03, Anson Road, #20-01, Springleaf Tower, Singapore 079909 Phone : +65-6324-6113 Fax : +65-6324-6123 http://www.hirose.com/sg/

MALAYSIA: PENANG REPRESENTATIVE OFFICE

73-3-1, Ideal@The One, Jalan Mahsuri, Bayan Lepas Penang, 11950, Malaysia Phone : +604-648-5536 http://www.hirose.com/sg/

USA:

HIROSE ELECTRIC (U.S.A.), INC. DETROIT OFFICE (AUTOMOTIVE)

17197 N. Laurel Park Drive, Suite 253, Livonia, MI 48152 Phone : +1-734-542-9963 Fax : +1-734-542-9964 http://www.hirose.com/us/

GERMANY:

HIROSE ELECTRIC EUROPE B.V. GERMAN BRANCH

Schoenbergstr. 20, 73760 ostfildern Phone : +49-711-456002-1 Fax : +49-711-456002-299 http://www.hirose.com/eu/

FRANCE:

HIROSE ELECTRIC EUROPE B.V. PARIS OFFICE

130 Avenue Joseph Kessel, Bat E, 78960 Voisins le Bretonneux, France Phone : +33-1-85764886 Fax : +33-1-85764823 http://www.hirose.com/eu/

CHINA:

HIROSE ELECTRIC (CHINA) CO., LTD. BEIJING BRANCH

A1001, Ocean International Center, Building 56# East 4th Ring Middle Road, ChaoYang District, Beijing, 100025 Phone : +86-10-5165-9332 Fax : +86-10-5908-1381 http://www.hirose.com/cn/

TAIWAN:

HIROSE ELECTRIC TAIWAN CO., LTD.

103 8F, No.87, Zhengzhou Rd., Taipei Phone : +886-2-2555-7377 Fax : +886-2-2555-7355 http://www.hirose.com/tw/

INDIA:

HIROSE ELECTRIC SINGAPORE PTE. LTD. DELHI LIAISON OFFICE

Office N0.552, Regus-Green Boulevard, Level5, Tower C, Sec62, Plot B-9A, Block B, Noida, 201301, Uttar Pradesh, India Phone : +91-12-660-8018 Fax : +91-120-4804949 http://www.hirose.com/sg/

THAILAND:

BANGKOK OFFICE (REPRESENTATIVE OFFICE)

Unit 4703, 47th FL., 1 Empire Tower, South Sathorn Road, Yannawa, Sathorn, Bangkok 10120 Thailand Phone : +66-2-686-1255 Fax : +66-2-686-3433 http://www.hirose.com/sg/



HIROSE ELECTRIC CO., LTD.

2-6-3,Nakagawa Chuoh,Tsuzuki-Ku,Yokohama-Shi 224-8540,JAPAN TEL: +81-45-620-3526 Fax: +81-45-591-3726 http://www.hirose.com http://www.hirose-connectors.com

Mouser Electronics

Authorized Distributor

Click to View Pricing, Inventory, Delivery & Lifecycle Information:

Hirose Electric:

 MDF72F-25S-2.54DSA(29)
 MDF76KBW-30S-1H(55)
 MDF76LBRW-30S-1H(55)
 MDF76TW-30S-1H(58)

 MDF76URW-30S-1H(59)
 MDF76GW-30S-1H(55)
 MDF76GW-30S-1H(58)
 MDF76-2836PCFA(41)

 MDF76TW-30S-1H(55)
 MDF76URW-30S-1H(55)
 MDF76A-30P-1C
 MDF76-2836PCFA(41)