

Is Now Part of



ON Semiconductor®

To learn more about ON Semiconductor, please visit our website at <u>www.onsemi.com</u>

Please note: As part of the Fairchild Semiconductor integration, some of the Fairchild orderable part numbers will need to change in order to meet ON Semiconductor's system requirements. Since the ON Semiconductor product management systems do not have the ability to manage part nomenclature that utilizes an underscore (_), the underscore (_) in the Fairchild part numbers will be changed to a dash (-). This document may contain device numbers with an underscore (_). Please check the ON Semiconductor website to verify the updated device numbers. The most current and up-to-date ordering information can be found at www.onsemi.com. Please email any questions regarding the system integration to Fairchild_questions@onsemi.com.

ON Semiconductor and the ON Semiconductor logo are trademarks of Semiconductor Components Industries, LLC dba ON Semiconductor or its subsidiaries in the United States and/or other countries. ON Semiconductor owns the rights to a number of patents, trademarks, copyrights, trade secrets, and other intellectual property. A listing of ON Semiconductor's product/patent coverage may be accessed at www.onsemi.com/site/pdf/Patent-Marking.pdf. ON Semiconductor reserves the right to make changes without further notice to any products herein. ON Semiconductor makes no warranty, representation or guarantee regarding the suitability of its products for any particular purpose, nor does ON Semiconductor assume any liability arising out of the application or use of any product or circuit, and specifically disclaims any and all liability, including without limitation special, consequential or incidental damages. Buyer is responsible for its products and applications using ON Semiconductor data sheets and/or specifications can and do vary in different applications and actual performance may vary over time. All operating parameters, including "Typicals" must be validated for each customer application by customer's technical experts. ON Semiconductor does not convey any license under its patent rights of others. ON Semiconductor products are not designed, intended, or authorized for use as a critical component in life support systems or any FDA Class 3 medical devices or medical devices with a same or similar classification in a foreign jurisdiction or unavteries, and distributors harmless against all claims, costs, damages, and expenses, and reasonable attorney fees arising out or i, directly or indirectly, any claim of personal injury or death associated with such unintended or unauthorized use, even if such claim alleges that ON Semiconductor was negligent regarding the design or manufacture of the part. ON Semiconductor and is officers, employees, uniotificated use, even if such claim any manner.

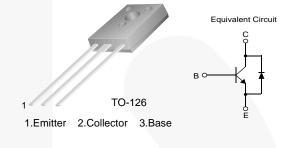
June 2014



FJE5304D NPN Triple Diffused Planar Silicon Transistor

Features

- High-Voltage, High-Speed Power Switch Applications
- Wide Safe Operating Area
- Built-in Free-Wheeling diode
- Suitable for Electronic Ballast Applications
- Small Variance in Storage Time



Ordering Information

Part Number	Top Mark	Package	Packing Method
FJE5304D	J5304D	TO-126 3L	Bulk
FJE5304DTU	J5304D	TO-126 3L	Rail

Absolute Maximum Ratings

Stresses exceeding the absolute maximum ratings may damage the device. The device may not function or be operable above the recommended operating conditions and stressing the parts to these levels is not recommended. In addition, extended exposure to stresses above the recommended operating conditions may affect device reliability. The absolute maximum ratings are stress ratings only. Values are at $T_c = 25^{\circ}C$ unless otherwise noted.

Symbol	Parameter	Value	Unit
V _{CBO}	Collector-Base Voltage	700	V
V _{CEO}	Collector-Emitter Voltage	400	V
V _{EBO}	Emitter-Base Voltage	12	V
Ι _C	Collector Current (DC)	4	Α
I _{CP}	Collector Current (Pulse) ⁽¹⁾	8	А
۱ _B	Base Current (DC)	2	А
I _{BP}	Base Current (Pulse) ⁽¹⁾	4	А
T _{STG}	Storage Temperature Range	-65 to 150	°C

Note:

1. Pulse test: pulse width \leq 300 µs, duty cycle \leq 2%.

Thermal Characteristics

Values are at $T_C = 25^{\circ}C$ unless otherwise noted.

Symbol	Parameter	Max.	Unit
P _C	Collector Dissipation ($T_C = 25^{\circ}C$)	30	W
$R_{ extsf{ heta}JC}$	Thermal Resistance, Junction to Case	4.17	°C/W
$R_{ extsf{ heta}JA}$	Thermal Resistance, Junction to Ambient	83.3	°C/W

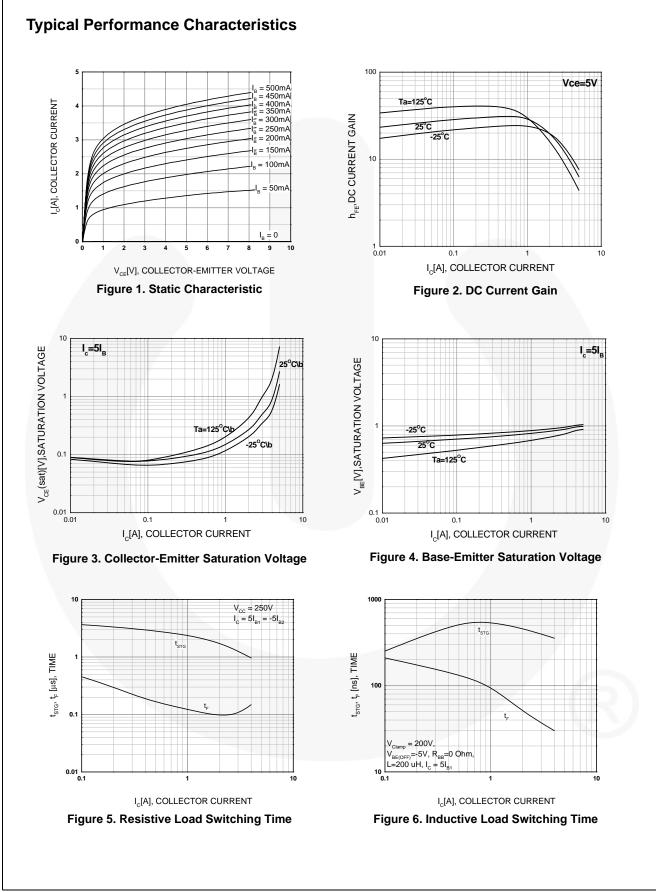
Electrical Characteristics⁽²⁾

Values are at $T_C = 25^{\circ}C$ unless otherwise noted.

Symbol	Parameter	Conditions	Min.	Тур.	Max.	Unit
BV _{CBO}	Collector-Base Breakdown Voltage	$I_{\rm C} = 1 {\rm mA}, I_{\rm E} = 0$	700			V
BV _{CEO}	Collector-Emitter Breakdown Voltage	$I_{\rm C} = 5 \text{ mA}, I_{\rm B} = 0$	400			V
BV _{EBO}	Emitter-Base Breakdown Voltage	$I_{\rm E} = 1 {\rm mA}, I_{\rm C} = 0$	12			V
I _{CES}	Collector Cut-Off Current	$V_{CE} = 700 \text{ V}, \text{ V}_{EB} = 0$			100	μΑ
I _{CEO}	Collector Cut-Off Current	$V_{CE} = 400 \text{ V}, I_{B} = 0$			250	μA
I _{EBO}	Emitter Cut-Off Current	$V_{EB} = 12 \text{ V}, \text{ I}_{C} = 0$			100	μA
h _{FE}	DC Current Gain	$V_{CE} = 5 \text{ V}, \text{ I}_{C} = 10 \text{ mA}$	10			
		$V_{CE} = 5 \text{ V}, \text{ I}_{C} = 2 \text{ A}$	8		40	
	Collector-Emitter Saturation Voltage	I _C = 0.5 A, I _B = 0.1 A			0.7	V
V _{CE} (sat)		I _C = 1 A, I _B = 0.2 A			1.0	
		I _C = 2.5 A, I _B = 0.5 A			1.5	
V _{BE} (sat)	Collector-Base Saturation Voltage	I _C = 0.5 A, I _B = 0.1 A			1.1	V
		I _C = 1 A, I _B = 0.2 A			1.2	
		I _C = 2.5 A, I _B = 0.5 A			1.3	
V _f	Internal Diode Forward Voltage Drop	I _F = 2 A			2.5	V
Inductive I	Load Switching (V _{CC} = 200 V)		•		•	
t _{stg}	Storage Time	I _C = 2 A, I _{B1} = 0.4 A,		0.6		μs
t _f	Fall Time	V _{BE} (off) = -5 V, L = 200 μH		0.1		μs
Resistive	Load Switching (V _{CC} = 250 V)					
t _{stg}	Storage Time	$I_{\rm C} = 2 {\rm A},$			2.9	μs
t _f	Fall Time	I _{B1} = I _{B2} = 0.4 A, T _P = 30 μs		0.2		μs

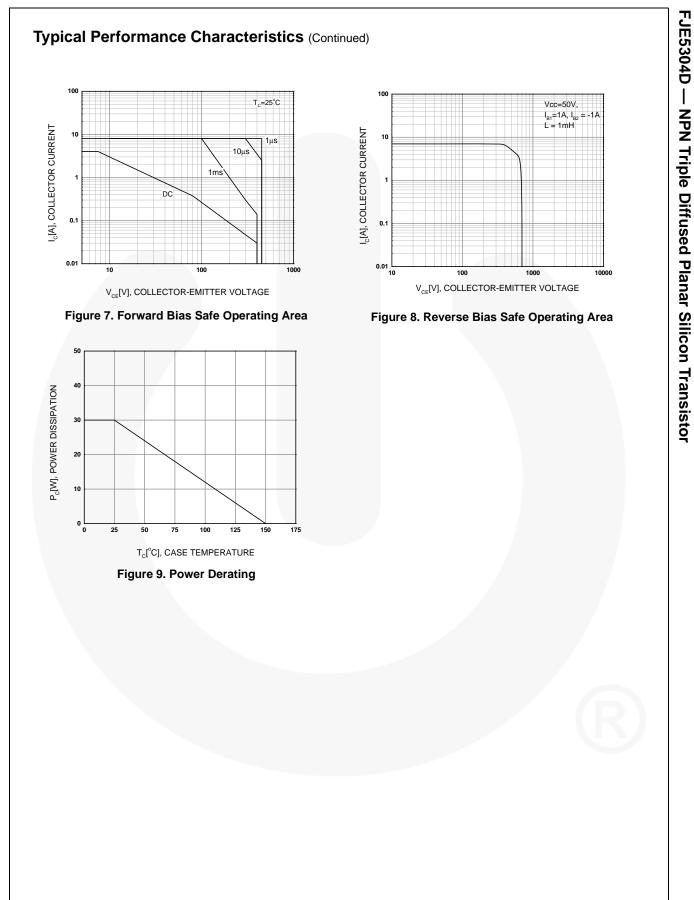
Note:

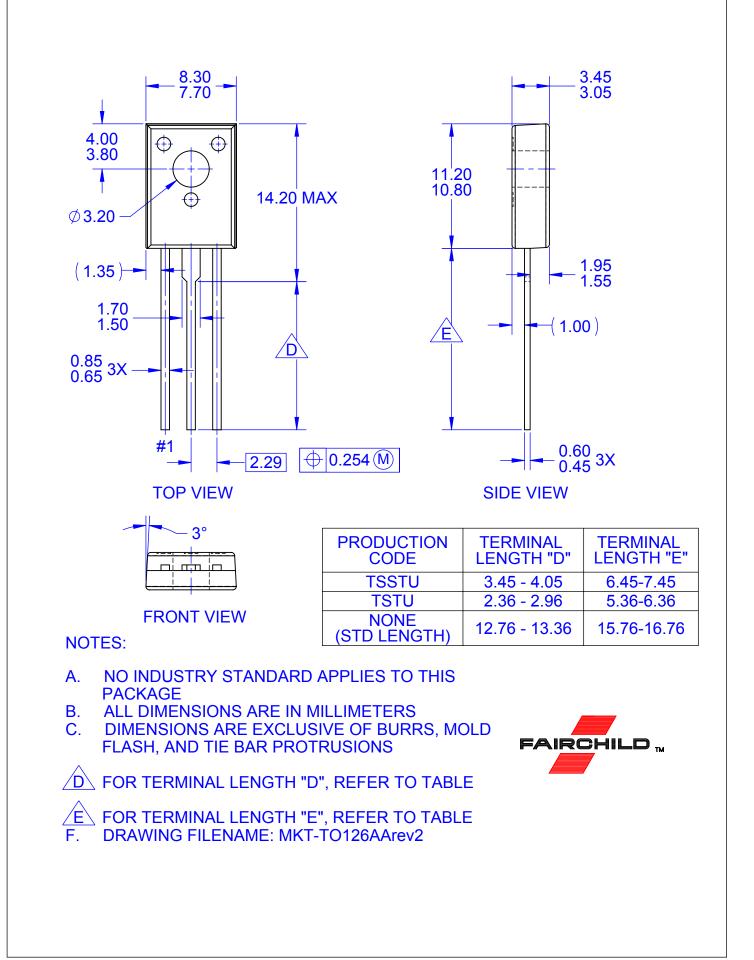
2. Pulse test: pulse width \leq 300 $\mu s,$ duty cycle \leq 2%.



www.fairchildsemi.com

FJE5304D — NPN Triple Diffused Planar Silicon Transistor





ON Semiconductor and are trademarks of Semiconductor Components Industries, LLC dba ON Semiconductor or its subsidiaries in the United States and/or other countries. ON Semiconductor owns the rights to a number of patents, trademarks, copyrights, trade secrets, and other intellectual property. A listing of ON Semiconductor's product/patent coverage may be accessed at <u>www.onsemi.com/site/pdf/Patent-Marking.pdf</u>. ON Semiconductor reserves the right to make changes without further notice to any products herein. ON Semiconductor makes no warranty, representation or guarantee regarding the suitability of its products for any particular purpose, nor does ON Semiconductor assume any liability arising out of the application or use of any product or circuit, and specifically disclaims any and all liability, including without limitation special, consequential or incidental damages. Buyer is responsible for its products and applications using ON Semiconductor products, including compliance with all laws, regulations and safety requirements or standards, regardless of any support or applications information provided by ON Semiconductor. "Typical" parameters which may be provided in ON Semiconductor data sheets and/or specifications can and do vary in different applications and actual performance may vary over time. All operating parameters, including "Typicals" must be validated for each customer application by customer's technical experts. ON Semiconductor does not convey any license under its patent rights of others. ON Semiconductor products are not designed, intended, or authorized for use as a critical component in life support systems or any FDA Class 3 medical devices or medical devices with a same or similar classification in a foreign jurisdiction or any devices intended for implantation in the human body. Should Buyer purchase or use ON Semiconductor has against all claims, costs, damages, and expenses, and reasonable attorney fees arising out of, directly or indirectly, any claim of personal injury or death ass

PUBLICATION ORDERING INFORMATION

LITERATURE FULFILLMENT:

Literature Distribution Center for ON Semiconductor 19521 E. 32nd Pkwy, Aurora, Colorado 80011 USA Phone: 303-675-2175 or 800-344-3860 Toll Free USA/Canada Fax: 303-675-2176 or 800-344-3867 Toll Free USA/Canada Email: orderlit@onsemi.com N. American Technical Support: 800–282–9855 Toll Free USA/Canada Europe, Middle East and Africa Technical Support: Phone: 421 33 790 2910

Japan Customer Focus Center Phone: 81-3-5817-1050 ON Semiconductor Website: www.onsemi.com

Order Literature: http://www.onsemi.com/orderlit

For additional information, please contact your local Sales Representative

© Semiconductor Components Industries, LLC

Mouser Electronics

Authorized Distributor

Click to View Pricing, Inventory, Delivery & Lifecycle Information:

ON Semiconductor: FJE5304DTU FJE5304D