

AUTOMOTIVE

RoHS

HALOGEN

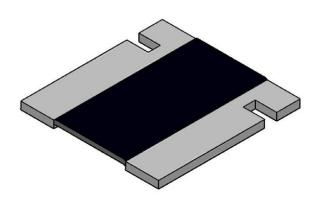
FREE

GREEN

(5-2008)



Power Metal Strip[®] Resistors, Low Value (down to 0.001 Ω), Surface Mount, 4-Terminal



DESIGN SUPPORT TOOLS

RT TOOLS (click logo to get started)





FEATURES

- 4-terminal design allows for 0.5 % resistance tolerance down to 0.001 Ω
- All welded construction of the Power Metal Strip[®] resistors are ideal for all types of current sensing, voltage division, and pulse applications
- Proprietary processing technique produces extremely low resistance values (down to $0.001~\Omega$)
- Sulfur resistance by construction that is unaffected by high sulfur environments
- Solid metal nickel-chrome alloy resistive element with low TCR (< 20 ppm/°C)
- Low thermal EMF (< 3 μV/°C)
- Very low inductance, 0.5 nH to 5 nH
- Excellent frequency response to 50 MHz
- AEC-Q200 qualified (1)
- PATENT(S): www.vishay.com/patents
- Material categorization: for definitions of compliance please see <u>www.vishay.com/doc?99912</u>

Note

- * This datasheet provides information about parts that are RoHS-compliant and/or parts that are non RoHS-compliant. For example, parts with lead (Pb) terminations are not RoHS-compliant. Please see the information / tables in this datasheet for details
- Follow link to Overview of Automotive Grade Products for more details: www.vishav.com/doc?49924
- (1) Flame retardance test may not be applicable to some resistor technologies

STANDARD ELECTRICAL SPECIFICATIONS						
GLOBAL MODEL SIZE P _{70°C} TOLERANCE ± % VALUE F		RESISTANCE VALUE RANGE Ω	WEIGHT (typical) g/1000 pieces			
WSL3637	3637	3.0	0.5 and 1.0	0.001 to 0.01	274.3	

GLOBAL PART NUMBER INFORMATION GLOBAL PART NUMBERING EXAMPLE: WSL36375L000FEA (visit www.vishay.net Vishay Dale parts numbering manual for all options) S 6 5 TOLERANCE CODE **GLOBAL MODEL** RESISTANCE VALUE (1) PACKAGING CODE (2) **SPECIAL** (7 digits) (5 digits) (1 digit) (2 digits) (2 digits) WSL3637 $\mathbf{L} = \mathbf{m}\Omega$ $D = \pm 0.5 \%$ EA = lead (Pb)-free, tape / reel (dash number) EK = lead (Pb)-free, bulk R = decimal $F = \pm 1.0 \%$ (up to 2 digits) **5L000** = 0.005 Ω from 1 to 99 as TA = tin / lead, tape/reel (R86) **R0100** = 0.01Ω applicable BA = tin / lead, bulk (B43) Use "L" for resistance values < 0.01 Ω

Notes

Revision: 13-Feb-18

- (1) WSL marking (www.vishay.com/doc?30327)
- (2) Packaging code: EB (lead (Pb)-free) and TB (tin / lead) are non-standard packaging codes designating 1000 piece reels. These non-standard packaging codes are identical to our standard EA (lead (Pb)-free) and TA (tin / lead), except that they have a package quantity of 1000 pieces

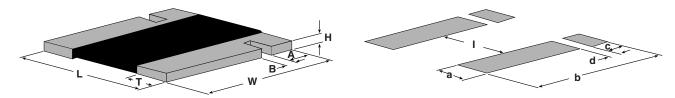
PATENT(S): www.vishay.com/patents

This Vishay product is protected by one or more United States and international patents.

Vishay Dale

TECHNICAL SPECIFICATIONS				
PARAMETER	UNIT	RESISTOR CHARACTERISTICS		
Temperature coefficient	ppm/°C	\pm 50 for 0.003 Ω to 0.010 Ω		
remperature edemoient	ррпі/ О	\pm 75 for 0.001 Ω to 0.0029 Ω		
Element TCR	ppm/°C	< 20		
Operating temperature range	°C	-65 to +170		
Maximum working voltage V		$(P \times R)^{1/2}$		

DIMENSIONS



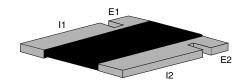
Note

• 3D models available: www.vishay.com/doc?30303

	DIMENSIONS in inches (millimeters)								
MODEL	$\begin{array}{c} \textbf{RESISTANCE} \\ \textbf{RANGE} \\ \textbf{(}\Omega\textbf{)} \end{array}$	W	L	н	т	A	В		
WSL3637 -	0.002 to 0.01	0.370 ± 0.010 (9.40 ± 0.254)	0.360 ± 0.010 (9.14 ± 0.254)	0.025 ± 0.010 (0.635 ± 0.254)	0.086 ± 0.010 (2.18 ± 0.254)	0.061 ± 0.010 (1.55 ± 0.254)	0.032 ± 0.010 (0.813 ± 0.254)		
	0.001 to 0.0019				0.138 ± 0.010 (3.51 ± 0.254)				

	SOLDER PAD DIMENSIONS in inches (millimeters)							
MODEL	RESISTANCE RANGE (Ω)	а	b	С	d	I		
WSL3637	0.002 to 0.01	0.116 (2.95)	0.390 (9.91)	0.066 (1.68)	0.024 (0.610)	0.178 (4.52)		
WSL3037	0.001 to 0.0019	0.168 (4.27)	0.390 (9.91)	0.066 (1.68)	0.024 (0.610)	0.074 (1.88)		

4 TERMINAL KELVIN CONNECTIONS

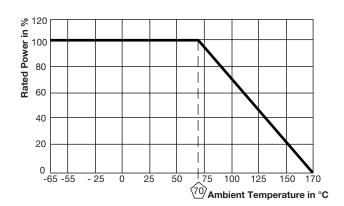


Notes

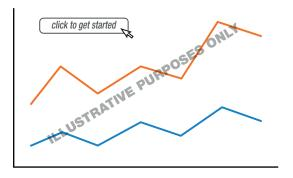
- E1 and E2: voltage sense connection
- I1 and I2: current connection



DERATING



PULSE CAPABILITY



www.vishay.com/resistors/power-metal-strip-calculator

PERFORMANCE					
TEST	CONDITIONS OF TEST	TEST LIMITS			
Thermal shock	-55 °C to +150 °C, 1000 cycles, 15 min at each extreme	± (0.5 % + 0.0005 Ω)			
Short time overload	5 x rated power for 5 s	± (0.5 % + 0.0005 Ω)			
Low temperature storage	-65 °C for 24 h	± (0.5 % + 0.0005 Ω)			
High temperature exposure	1000 h at +170 °C	± (1.0 % + 0.0005 Ω)			
Bias humidity	+85 °C, 85 % RH, 10 % bias, 1000 h	± (0.5 % + 0.0005 Ω)			
Mechanical shock	100 g's for 6 ms, 5 pulses	± (0.5 % + 0.0005 Ω)			
Vibration	Frequency varied 10 Hz to 2000 Hz in 1 min, 3 directions, 12 h	± (0.5 % + 0.0005 Ω)			
Load life	1000 h at rated power, +70 °C, 1.5 h "ON", 0.5 h "OFF"	± (1.0 % + 0.0005 Ω)			
Solder heat	+260 °C solder, 10 s to 12 s dwell, 25 mm/s emergence	± (0.5 % + 0.0005 Ω)			
Moisture resistance	MIL-STD-202, method 106, 0 % power, 7a and 7b not required	± (0.5 % + 0.0005 Ω)			

PACKAGING (1)						
MODEL	REEL					
	TAPE WIDTH	DIAMETER	PIECES/REEL	CODE		
WSL3637	16 mm/embossed plastic	330 mm/13"	4000	EA		

Notes

- Embossed Carrier Tape per EIA-481
- (1) Additional packaging details at www.vishay.com/doc?20051



Legal Disclaimer Notice

Vishay

Disclaimer

ALL PRODUCT, PRODUCT SPECIFICATIONS AND DATA ARE SUBJECT TO CHANGE WITHOUT NOTICE TO IMPROVE RELIABILITY, FUNCTION OR DESIGN OR OTHERWISE.

Vishay Intertechnology, Inc., its affiliates, agents, and employees, and all persons acting on its or their behalf (collectively, "Vishay"), disclaim any and all liability for any errors, inaccuracies or incompleteness contained in any datasheet or in any other disclosure relating to any product.

Vishay makes no warranty, representation or guarantee regarding the suitability of the products for any particular purpose or the continuing production of any product. To the maximum extent permitted by applicable law, Vishay disclaims (i) any and all liability arising out of the application or use of any product, (ii) any and all liability, including without limitation special, consequential or incidental damages, and (iii) any and all implied warranties, including warranties of fitness for particular purpose, non-infringement and merchantability.

Statements regarding the suitability of products for certain types of applications are based on Vishay's knowledge of typical requirements that are often placed on Vishay products in generic applications. Such statements are not binding statements about the suitability of products for a particular application. It is the customer's responsibility to validate that a particular product with the properties described in the product specification is suitable for use in a particular application. Parameters provided in datasheets and / or specifications may vary in different applications and performance may vary over time. All operating parameters, including typical parameters, must be validated for each customer application by the customer's technical experts. Product specifications do not expand or otherwise modify Vishay's terms and conditions of purchase, including but not limited to the warranty expressed therein.

Except as expressly indicated in writing, Vishay products are not designed for use in medical, life-saving, or life-sustaining applications or for any other application in which the failure of the Vishay product could result in personal injury or death. Customers using or selling Vishay products not expressly indicated for use in such applications do so at their own risk. Please contact authorized Vishay personnel to obtain written terms and conditions regarding products designed for such applications.

No license, express or implied, by estoppel or otherwise, to any intellectual property rights is granted by this document or by any conduct of Vishay. Product names and markings noted herein may be trademarks of their respective owners.

Mouser Electronics

Authorized Distributor

Click to View Pricing, Inventory, Delivery & Lifecycle Information:

Vishay:

```
WSL3637R0100FBT
WSL36374L000FTB
WSL36378L000FTB
WSL36375L000FTB
WSL36371L000DTA

WSL36373L000FBT
WSL36373L000FEK
WSL36374L000FEK
WSL36375L000FEK
WSL3637R0100FEK

WSL3637R0100FEA
WSL36379L000FEB
WSL36376L000FBA
WSL36377L000FBA
WSL36373L000FEB

WSL36371L000FEA
WSL36375L000FEB
WSL36376L000FEB
WSL36371L000DEB
WSL36373L000FEA

WSL36371L000DEA
WSL36379L000FEA
WSL3637R0100DEA
WSL36378L000FEA
WSL36375L000FEA

WSL36376L000FEA
WSL36377L000FEA
WSL36374L000FEA
WSL36373L000FEA
WSL36375L000DEA

WSL36373L000DEA
WSL36375L000DEA
WSL36376L000FEK
WSL36377L000FEK
WSL36373L000FEA

WSL36373L000FEA
WSL36376L400FEA
WSL36374L000DEA
WSL36371L500FEA
WSL36373L600FEA

WSL36372L800FEA
WSL36373L200FEA
WSL36373L200FEA
WSL36373L200FEA
WSL36373L200FEA
```