Features

Regulated Converters

- Ultracompact AC-DC power supply
- Universal input 80-264VAC or 115-370VDC
- Class II power supply with 3kVAC isolation
- Low cost AC/DC power supply
- Short circuit & over current protected
- IEC/EN/UL60950 certified

Description

The new RAC04-SC modules are available with output voltages of 3.3, 5, 9, 12, 15, and 24V, and the input-to-output isolation is approximately 3kVAC/1min. With a standby consumption of typical 100mW, the mini power supplies are particularly suitable for energy-saving sleep mode and standby applications. Because of its compact design (height <17 mm), it is a versatile solution for home automation and other similar applications. Complete with an integrated input filter, the series has enhanced EMI performance and complies with EN55032, class B. The mini power supplies are also protected against short circuit with fully automatic restart after the error has been solved. The converters are EN/UL60950-1 certified and come complete with a 3 year warranty.

Selection Guide					
Part Number	Input Voltage Range [VAC]	Output Voltage [VDC]	Output Current [mA]	Efficiency typ ⁽¹⁾ [%]	Max. Capacitive Load ^(2,3) [μF]
RAC04-3.3SC	80-264	3.3	1200	67	5600
RAC04-05SC	80-264	5	800	72	2000
RAC04-09SC	80-264	9	444	76	1500
RAC04-12SC	80-264	12	333	74	560
RAC04-15SC	80-264	15	267	77	470
RAC04-24SC	80-264	24	167	79	150

Notes:

Note1: Efficiency is tested at nominal input and full load at +25°C ambient

Note2: Measured @ 230VAC / 50Hz / Ta=25°C with constant resistant mode at full load Note3: If used @ 115VAC / 60Hz with full load, max, capacitive load is less, please contact

RECOM Techsupport for detailed information

Model Numbering



Ordering Examples:

RAC04-05SC 4 Watt 5Vout Single Output
RAC04-12SC 4 Watt 12Vout Single Output

Specifications (measured at Ta= 25°C, nominal input voltage, full load otherwise noted)

BASIC CHARACTERISTICS					
Parameter	Condition		Min.	Тур.	Max.
Input Voltage Range (4,5)	nom. Vin = 230VA	nom. Vin = 230VAC			264VAC
Input voitage hange (***)		115VDC		370VDC	
Innut Current	115VAC				110mA
Input Current	230VAC			72mA	
Inrush Current	<0.5ms cold start at +25°C	115VAC			30A
Inrusti Current		230VAC			60A
No load Power Consumption	80-264VAC				200mW
Input Frequency Range	requency Range AC Input		47Hz		63Hz
Minimum Load (7)			10%		
continued on next page					



RAC04-C

4 Watt Single Output















IEC/EN60950-1 certified UL60950-1 certified CAN/CSA-C22.2 No. 60950-1 certified EN55032 compliant EN55024 compliant CB-Report



RAC04-C Series

Specifications (measured at Ta= 25°C, nominal input voltage, full load otherwise noted)

BASIC CHARACTERISTICS Parameter Condition Min. Typ. Max. Internal Operating Frequency 100% load at nominal Vin 40kHz Output Ripple and Noise ® 20MHz BW 115VAC/230VAC 200mVp-p

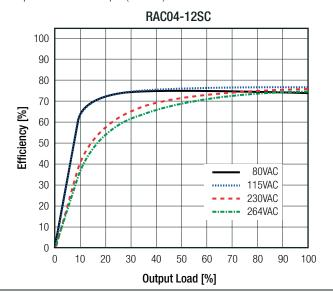
Notes:

Note4: The products were submitted for safety files at AC-Input operation

Note5: Refer to line derating graph on page PA-3

Note6: Measurements are made with a 0.1µF MLCC across output (low ESR)

Efficiency vs. Load RAC04-05SC 100 90 80 70 Efficiency [%] 60 50 40 80VAC 30 115VAC - - 230VAC 20 ----- 264VAC 10 0 70 0 10 20 30 40 50 60 80 90 100 Output Load [%]



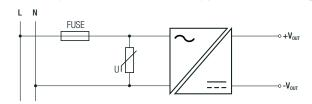
REGULATIONS		
Parameter	Condition	Value
Output Accuracy		±2.0% typ./ ±5.0% max.
Line Regulation	low line to high line	$\pm 0.5\%$ typ./ $\pm 1.0\%$ max.
Load Regulation (7)	10% to 100% load	1.5% typ./ 5.0% max.
Notes:		

Note7: Operation below 10% load will not narm the converter, but specifications may not be met			
PROTECTIONS			
Parameter		Tyne	Value

Parameter		Туре	Value
Short Circuit Protection (SCP)	belo	w 100mΩ	Hiccup mode, automatic recovery
Over Voltage Category			OVCII
Over Current Limit			105% - 155%
Isolation Voltage	I/P to O/P	tested for 1 minute	3kVAC
Isolation Resistance			1GΩ min.
Isolation Capacitance			1000pF typ.
Leakage Current			0.85mA max.

Notes:

Note8: Refer to local safety regulations if input over-current protection is also required. Recommended fuse: slow blow type Note9: MOV required for 230VAC operation. The Varistor should comply with IEC-61051-2. e.g. EPCOS S14 Series



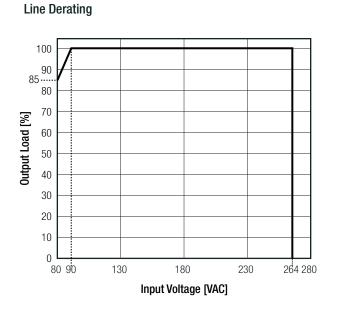


RAC04-C Series

Specifications (measured at Ta= 25°C, nominal input voltage, full load otherwise noted)

ENVIRONMENTAL				
Parameter	Cond	ition		Value
Oneveties Temperature Dance	@ natural convention 0.1 m/s	full I	oad	-25°C to +60°C
Operating Temperature Range	@ natural convection 0.1m/s	refer to der	ating graph	-25°C to +85°C
Maximum Case Temperature				+100°C
Operating Altitude				2000m
Operating Humidity	non-cond	densing		95% RH max.
MTBF	according to MIL-HDBK-21	17F, G.B.	+25°C	500 x 10 ³ hours

Derating Graph (@ Chamber and natural convection 0.1 m/s) 100 90 80 75---70 Output Load [%] 60 50 40 30 20 10 80 ! 85 -25 -20 0 20 40 100 ÷ 70 Ambient Temperature [°C]



Certificate Type (Safety)	Report / File Number	Standard
Information Technology Equipment - General Requirments for Safety	SPCLVD1606038	IEC60950-1:2005 2nd Edition + 2:2013 EN60950-1:2006 + A2:2013
Information Technology Equipment - General Requirments for Safety (CB Scheme)	L0339m10-CB-1-B1	IEC60950-1:2005 2nd Edition + A2:2013
Information Technology Equipment - General Requirments for Safety		EN60950-1:2006 + A2:2013
Information Technology Equipment - General Requirments for Safety	E224736-A5-UL	CAN/CSA-C22.2 No. 60950-1-07, 2nd Edition, 2007 UL No. 60950-1, 2nd Edition, 2007
EAC Safety of Low Voltage Equipment	RU-AT.49.09571	TP TC 004/2011
RoHS 2+		RoHS-2011/65/EU + AM-2015/863
EMC Compliance	Condition	Standard / Criterion
Electromagnetic compatibility of multimedia equipment – Emission Requirements		EN55032:2015, Class B
Information technology equipment - Immunity characteristics - Limits and methods of measurement		EN55024:2010 + A1:2015
ESD Electrostatic discharge immunity test	Air ±8.0kV; Contact ±4.0kV	IEC61000-4-2:2008, Criteria A
Radiated, radio-frequency, electromagnetic field immunity test	3V/m	IEC61000-4-3:2006 + A2:2010, Criteria A
Fast Transient and Burst Immunity	AC Power Port: ±1.0kV	IEC61000-4-4:2012, Criteria A
Surge Immunity	AC Power Port: L-N ±1.0kV	IEC61000-4-5:2005, Criteria A

www.recom-power.com REV.: 3/2019 PA-3



RAC04-C Series

Specifications (measured at Ta= 25°C, nominal input voltage, full load otherwise noted)

EMC Compliance	Condition	Standard / Criterion
Immunity to conducted disturbances, induced by radio-frequency fields	AC Power Port: 3.0V	IEC61000-4-6:2008, Criteria A
	Voltage Dips >95%	IEC61000-4-11:2004, Criteria A
Voltage Dips and Interruptions	Voltage Dips 30%	IEC61000-4-11:2004, Criteria A
	Voltage Interruptions > 95%	IEC61000-4-11:2004, Criteria C
Limits of Voltage Fluctuations & Flicker		EN61000-3-3:2013

DIMENSION AND PHYSICAL CHARACTERISTIC	CS	
Parameter	Туре	Value
Material	case	black plastic (UL94V-0)
	potting	silicone (UL94V-0)
Dimension (LxWxH)		37.8 x 23.9 x 16.4mm
Weight		30g typ
Dimension Drawing (mm) PECOM embossed logo 37.8	23.9	Pin Connections Pin # Single 1 VAC in (L) 3 VAC in (N)
0 1.0+0.15/-0.05 5.0	17.78	13 NC 14 -VDC out
	Recommended Footprint Details restricted area	16 +VDC out
82/21 Bottom View 16 14 0 0 0	Top View	NC= no connection Tolerance: xx.x= ±0.5mm

PACKAGING INFORMATION			
Parameter	Туре	Value	
Packaging Dimension (LxWxH)	tube	520.0 x 32.0 x 27.0mm	
Packaging Quantity		12pcs	
Storage Temperature Range	non-condensing	-40°C to +100°C	
Storage Humidity		95% RH max.	

The product information and specifications may be subject to changes even without prior written notice. The product has been designed for various applications; its suitability lies in the responsibility of each customer. The products are not authorized for use in safety-critical applications without RECOM's explicit written consent. A safety-critical application is an application where a failure may reasonably be expected to endanger or cause loss of life, inflict bodily harm or damage property. The applicant shall indemnify and hold harmless RECOM, its affiliated companies and its representatives against any damage claims in connection with the unauthorized use of RECOM products in such safety-critical applications.

www.recom-power.com REV.: 3/2019 PA-4