# SERIES 62A,V,D

## 1/2" Package

## **FEATURES**

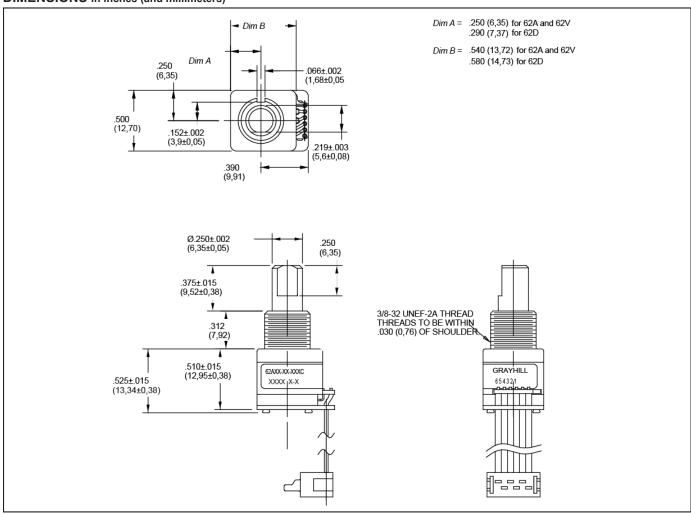
- Low Cost
- Long Life
- Available in 3.3 or 5.0 Vdc Operating Voltages
- High Torque Version to Emphasize Rotational Feel
- Economical Size
- Optically Coupled for More than a Million Cycles
- Optional Integral Pushbutton
- Compatible with CMOS, TTL and HCMOS Logic Levels
- Available in 12,16, 20, 24 and 32 Detent Positions (Non-detent also available)
- Choice of Cable Lengths and Terminations

#### **APPLICATIONS**

- Global Positioning/Driver Information Systems
- Medical Equipment

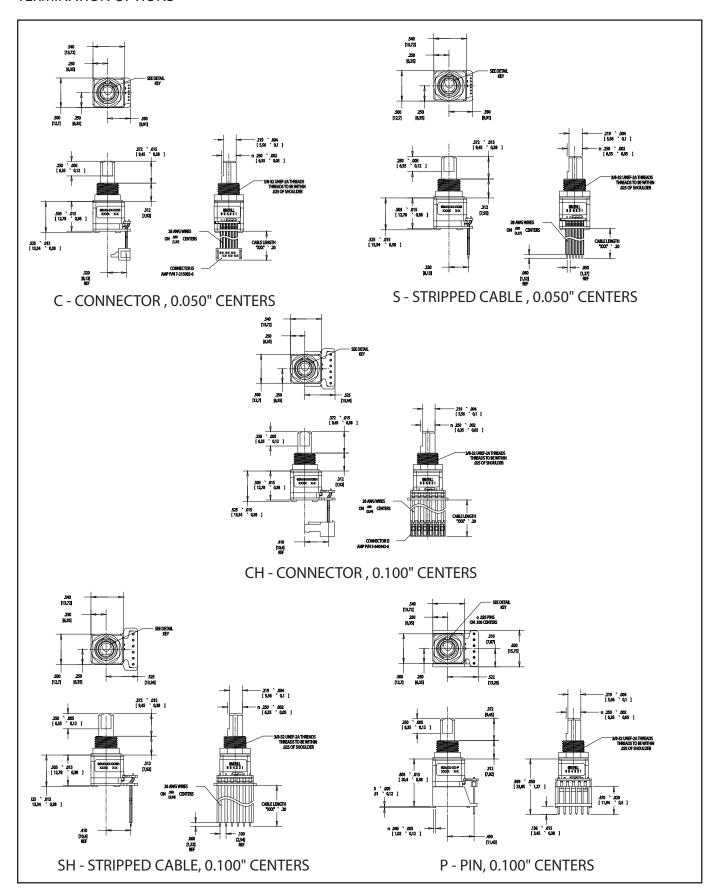


# **DIMENSIONS** in inches (and millimeters)





## **TERMINATION OPTIONS**

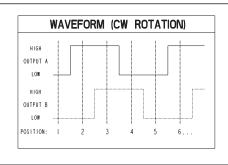




## **SUPPLY CURRENT & LOGIC OUTPUT CHARACTERISTICS**

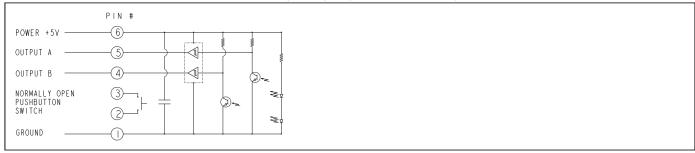
		A & D STYLE	V STYLE
OPERATING VOLTAGE:		5.00±.25 Vdc.	3.30±.∣25 Vdc.
SUPPLY CURRENT:		30 mA MAXIMUM.	50 mA MAXIMUM.
		PUSH-PULL OUTPUTS COMPATIBLE WITH CMOS, TTL AND HCMOS LOGIC.	
LOGIC OUTPUT CHARACTERISTICS:	SMT OPTICS	LOGIC HIGH: V <sub>OH</sub> = 4.5 Vdc MIN AT I <sub>OH</sub> = -8.0 mA & V <sub>cc</sub> =5.00 Vdc.	N / A
		LOGIC LOW: V <sub>OL</sub> = 0.5 Vdc MAX AT I <sub>OL</sub> = 8.0 mA.	N / A
	WIREBOND OPTICS	OPEN COLLECTOR PHOTOTRANSISTOR OUTPUT.	
		LOGIC HIGH: V <sub>OH</sub> = 3.8 Vdc MIN at V <sub>CC</sub> = 5.00 Vdc WITH 2.2KΩ PULL-UP RESISTOR.	LOGIC HIGH: $V_{OH}$ = 2.3 Vdc MIN at $V_{CC}$ =3.30 Vdc WITH 2.2K $\Omega$ PULL-UP RESISTOR.
		LOGIC LOW: $V_{OL} = 0.8 \text{ Vdc}$ MAX AT $I_{OL} = 2.0 \text{ mA}$ WITH 2.2K $\Omega$ PULL-UP RESISTOR.	LOGIC LOW: $V_{0L}$ = 0.8 Vdc MAX AT $I_{0L}$ = 1.0 mA WITH 2.2K $\Omega$ PULL-UP RESISTOR.

## WAVEFORM AND TRUTH TABLE Standard Quadrature 2-Bit Code




TRUTH TABLE (CW ROTATION)					
POSITION	OUTPUT A	OUTPUT B			
I					
2	0				
3	0	0			
4		0			
BLANK = LOGIC LOW					

# CIRCUITRY: SURFACE MOUNT OPTICS Pushpull Outputs (62A22, 62A15, 62A11)



## CIRCUITRY: WIREBOND OPTICS Open Collector Outputs (All Others)





#### **SPECIFICATIONS**

Electrical and Mechanical Ratings Pushbutton Rating: 5 Vdc, 10 mA, resistive

Pushbutton Contact Resistance: less than 10 ohms (TTL or CMOS compatible)
Pushbutton Life: 3 million actuations min.

**Pushbutton Contact Bounce:** less than 4 mS at make and less than 10 mS at break **Pushbutton Actuation Force:** 1000 ±300 grams

Pushbutton Travel: .010/.025 inch Coding: 2-bit quadrature coded output Voltage Breakdown: 250 Vac between

mutually insulated parts

Rotational Life: 1,000,000 cycles minimum (One cycle is a rotation through all positions and a full return)

**Optical Rise and Fall Times:** less than 30 mS maximum

**Operating Torque:** 

Style A and V: 2.0 ±1.4 in-oz. initially
Style D: 3.5 ±1.4 in-oz initially
Non-detent: less than 1.5 in-oz initially
Shaft Push Out Force: 45 lbs minimum
Mounting Torque: 15 in-lbs maximum

Terminal Strength: 15 lbs cable pull-out force

minimum

Operating Speed: 100 RPM maximum Axial Shaft Play: .010 maximum

**Environmental Ratings** 

Operating Temperature Range: -40°C to 85°C

Storage Temperature Range:

-55°C to 100°C

Relative Humidity: 90-95% at 40°C

for 96 hours

**Vibration Resistance:** Harmonic motion with amplitude of 15G, within a varied 10 to 2000 Hz frequency for 12 hours per MIL-STD-202, Method 204

Mechanical Shock: Test 1: 100G for 6 mS, half sine, 12.3 ft/s; Test 2: 100G for 6 mS,

sawtooth, 9.7 ft/s

**Materials and Finishes** 

Code Housing: Reinforced thermoplastic

**Shaft:** Zinc or aluminum **Bushing:** Zinc casting

**Shaft Retaining Ring:** Stainless steel **Detent Spring:** Stainless steel

Printed Circuit Boards: NEMA grade FR-4

gold over nickel or palladium **Terminals:** Brass, tin-plated

Mounting Hardware: One brass, nickel-plated nut and zinc-plated spring steel with clear trivalent chromate finish lockwasher supplied with each switch. Nut is 0.094 inches thick by 0.435 inches across flats. **Rotor:** Thermoplastic

Code Housing: Thermoplastic
Pushbutton Dome: Stainless steel
Dome Retaining Disk: Thermoplastic
Pushbutton Housing: Thermoplastic
Phototransistor: Planar Silicon NPN
Infrared Emitter: Gallium aluminum ars

Infrared Emitter: Gallium aluminum arsenide Pushbutton Contact: Brass, nickel-plated Flex Cable: 28 AWG, stranded/top coated wire, PVC coated on .050 or .100" centers (cabled

ersion)

Header Pins: Phospher bronze, tin-plated

Spacer: ABS

Non-detent (Styles A&V only)

 $01 = 11.25^{\circ} \text{ or } 32 \text{ positions}$ 

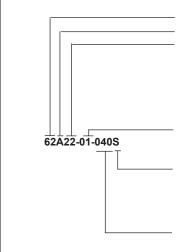
 $05 = 15^{\circ}$  or 24 positions

08= 18° or 20 positions

 $02 = 22.5^{\circ}$  or 16 positions  $03 = 30^{\circ}$  or 12 positions

Backplate/Strain Relief: Stainless steel

#### ORDERING INFORMATION



#### Series

Style: A = 1/2" package, 5.0 Vdc Input, D = high torque w/5.0 Vdc input, V = 3.3 Vdc input Angle of Throw:

Detent

11 = 11.25° or 32 positions 15 = 15° or 24 positions 18= 18° or 20 positions 22 = 22.5° or 16 positions

 $30 = 30^{\circ}$  or 12 positions  $03 = 30^{\circ}$ **Pushbutton Option:** 01 = w/o pushbutton, 02 = with pushbutton

**Termination:** S = Stripped cable; .050" centers SH = Stripped cable; .100" centers

C = Connector; .050" centers CH = Connector; .100" centers

P = Pin; .100" centers

**Cable Length:** Cable Terminination: 040 = 4.0in. Cable is terminated with Amp P/N 215083-6. See Amp Mateability Guide for Mating Connector details.

\*Eliminate cable length if ordering pins. (Ex: 62A22-02-P).

These switches have Quadrature 2-bit code output and an optional shaft actuated pushbutton switch.

Custom materials, styles, colors, and markings are available. Control knobs available.

Available from your local Grayhill Component Distributor.

For prices and discounts, contact a local Sales Office, an authorized local Distributor, or Grayhill.