Low Profile Filtered Modular Jacks

N Series



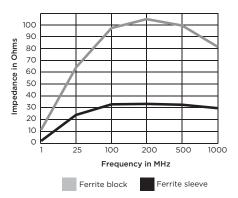
UL Recognized CSA Certified



N Series

- Low profile SignalSentry filtered jack
- Available with sleeve or block inductors
- Available unshielded or shielded with board grounded shield or spring fingered panel ground interface

Typical Impedance in Ohms





Unshielded Ferrite Block

Specifications

Contacts:

Material: Phosphor Bronze
Plating: 50 microinches gold
Barrier underplating: 100 microinches nickel
Resistance:

Initial: 20 m Ω max. After 500 mating cycles: 30 m Ω max.

Ferrites:

Type: High resistivity, nickel zinc ceramic Sleeves: Single-aperture cylinders Block: Multi-aperture rectangular prism

Shield Material: Tin-plated copper alloy Housing Material: Black glass-filled polyamide

(STANYL TE250F3)

Dielectric Withstanding Voltage:

Line to Line and Line to Ground: 1000 VAC for

60 seconds

Printed Circuit Board Retention:

Before soldering: 1 lb. minimum
After soldering: 20 lb. minimum

Available Part Numbers

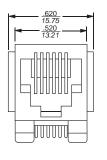
RJ11-6N-B	RJ45-8N-B	
	RJ45-8N-S	
RJ11-6N3-B	RJ45-8N3-B	
	RJ45-8N3-S	
RJ11-6N4-B	RJ45-8N4-B	
	RJ45-8N4-S	

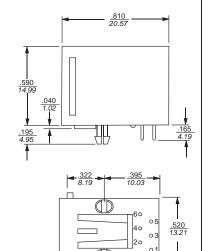
Model dimensions and PC board layout on pages 255-259

Model Dimensions

L, LC, LCT and X Series RJ Jack Dimensions

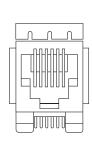
RJ11 - No Shield

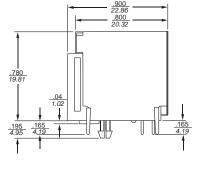


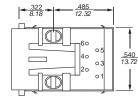


Part No.		
RJ11-2L-S	RJ11-2L-B	RJ11-2X
RJ11-4L-S	RJ11-4L-B	RJ11-4X
RJ11-6L-S	RJ11-6L-B	RJ11-6X

RJ11 - Style 2 Shield

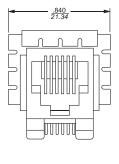


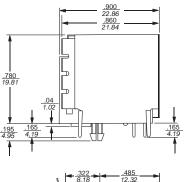


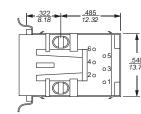


Part No.			
RJ11-2LC2-S	RJ11-2LC2-B	RJ11-4L2-S	RJ11-6L2-B
RJ11-4LC2-S	RJ11-4LC2-B	RJ11-6L2-S	RJ11-6LCT2-S
RJ11-6LC2-S	RJ11-6LC2-B	RJ11-4L2-B	RJ11-6LCT2-B

RJ11 - Style 1 Shield

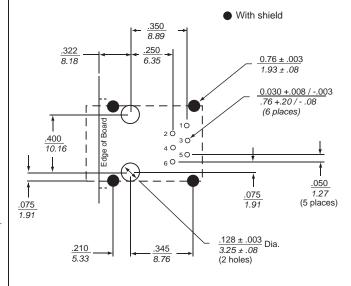






Part No.			
RJ11-2LC1-S	RJ11-2LC1-B	RJ11-4L1-S	RJ11-6L1-B
RJ11-4LC1-S	RJ11-4LC1-B	RJ11-6L1-S	RJ11-6LCT1-S
R 111-61 C1-S	R 111-61 C1-B	R I11-4I 1-B	R 111-61 CT1-B

RJ11 - PC Board Layout



For all RJ11 L, LC, LCT and X Series Models Shown from Component Side

All tolerances ± 0.010 [0.25] unless otherwise noted

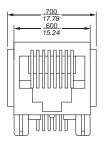
255

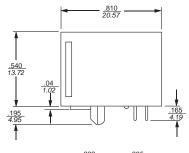


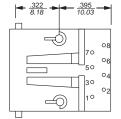
Model Dimensions (continued)

L, LC, LCT and X Series RJ Jack Dimensions (continued)

RJ45 - No Shield

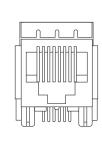


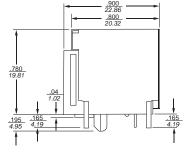


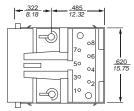


Part	No.
RJ45-6L-S	RJ45-8L-B
RJ45-8L-S	RJ45-6X
RJ45-6L-B	RJ45-8X

RJ45 - Style 2 Shield







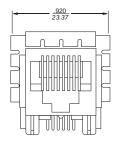
Part	No.
------	-----

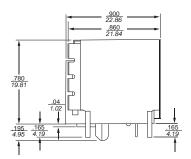
RJ45-6LC2-S	RJ45-8LC2-S	F
RJ45-6L2-S	RJ45-8L2-S	
RJ45-8LCT2-S	RJ45-8LCT2-B	

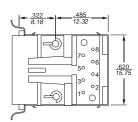
RJ45-6L2-B

RJ45-6LC2-B RJ45-8LC2-B RJ45-8L2-B

RJ45 - Style 1 Shield

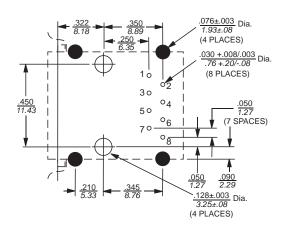






	Part No.	
RJ45-6LC1-S	RJ45-8LC1-S	RJ45-6LC1-B
RJ45-6L1-S	RJ45-8L1-S	RJ45-6L1-B
RJ45-8LCT1-S	RJ45-8LCT1-B	RJ45-8LC1-B
		RJ45-8L1-B

RJ45 - PC Board Layout

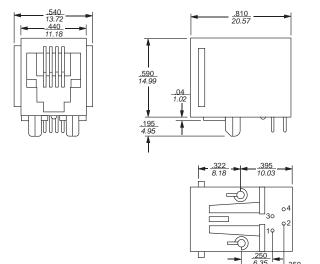


For all RJ45 L, LC, LCT and X Series Models Shown from Component Side

Model Dimensions (continued)

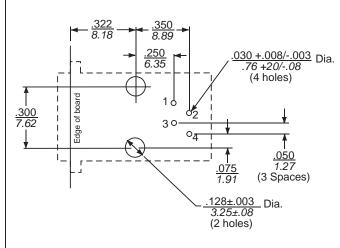
L, LC, LCT and X Series RJ Jack Dimensions (continued)

RJH - No Shield



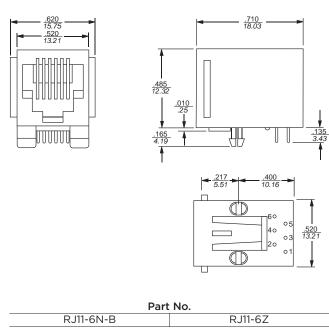
Part No. RJH-4-L-B

RJH - PC Board Layout

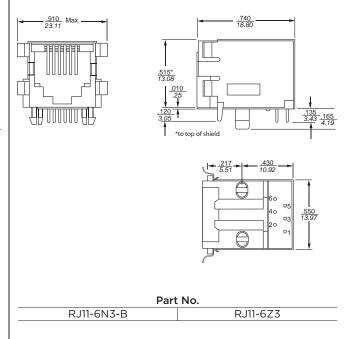


N and Z Series RJ Jack Dimensions

RJ11 - Low Profile, No Shield



RJ11 Low Profile, Style 3 Shield

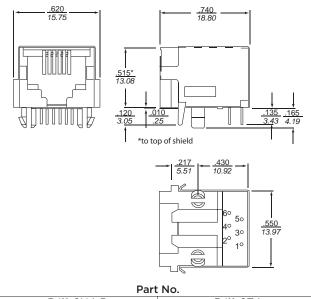




Model Dimensions (continued)

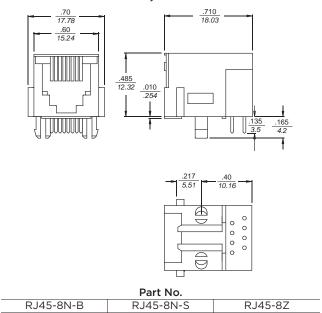
N and Z Series RJ Jack Dimensions (continued)

RJ11 Low Profile, Style 4 Shield

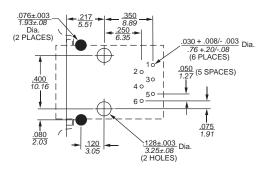


Part	: No.
RJ11-6N4-B	RJ11-6Z4

RJ45 - Low Profile, No Shield

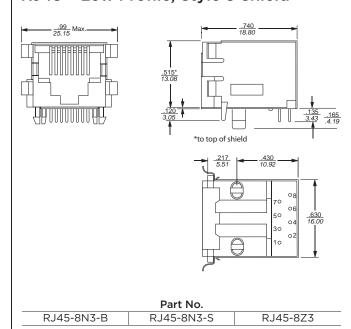


RJ11 Low Profile, PC Board Layout



For all RJ11 N and Z Series Models Shown from Component Side

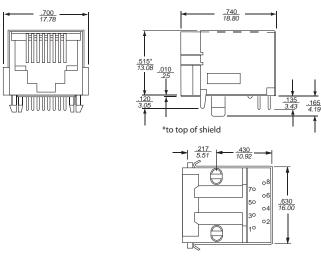
RJ45 - Low Profile, Style 3 Shield



Model Dimensions (continued)

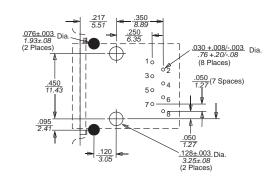
N and Z Series RJ Jack Dimensions (continued)

RJ45 Low Profile, Style 4 Shield



	Part No.	
RJ45-8N4-B	RJ45-8N4-S	RJ45-8Z4

RJ45 Low Profile PC Board Layout



For all RJ45 N and Z Series Models Shown from Component Side

Mouser Electronics

Authorized Distributor

Click to View Pricing, Inventory, Delivery & Lifecycle Information:

TE Connectivity: