

Please be informed that the data shown in this PDF Document is generated from our Online Catalog. Please find the complete data in the user's documentation. Our General Terms of Use for Downloads are valid (http://phoenixcontact.com/download)

Plug component, Nominal current: 16 A, Rated voltage (III/2): 1000 V, Number of positions: 4, Pitch: 7.62 mm, Connection method: Screw connection with tension sleeve, Color: green, Contact surface: Tin



The illustration shows the 5-position version of the product

#### **Product Features**

- Compact 7.62 mm pitch
- The double steel spring provides additional safety, especially in the event of temperature and power fluctuations
- Maximum performance in a minimum amount of space: current carrying capacity of 16 A in conjunction with unlimited 600 V UL approval











### **Key Commercial Data**

Packing unit	1 pc
Minimum order quantity	50 pc
Weight per Piece (excluding packing)	8.58 g
Custom tariff number	85366990
Country of origin	Germany

### Technical data

#### **Dimensions**

Width	30.26 mm
Pitch	7.62 mm
Dimension a	22.86 mm

### General

Range of articles	GMSTB 2,5 HCV/ST
Insulating material group	I
Rated surge voltage (III/3)	8 kV



## Technical data

### General

Rated surge voltage (III/2)	8 kV
Rated surge voltage (II/2)	8 kV
Rated voltage (III/3)	1000 V
Rated voltage (III/2)	1000 V
Rated voltage (II/2)	1000 V
Connection in acc. with standard	EN-VDE
Nominal current I <sub>N</sub>	16 A
Nominal cross section	2.5 mm²
Maximum load current	16 A
Insulating material	PA
Flammability rating according to UL 94	V0
Internal cylindrical gage	A3
Stripping length	8 mm
Number of positions	4
Screw thread	M3
Tightening torque, min	0.5 Nm
Tightening torque max	0.6 Nm

### Connection data

Conductor cross section solid min.	0.2 mm²	
Conductor cross section solid max.	2.5 mm²	
Conductor cross section flexible min.	0.2 mm²	
Conductor cross section flexible max.	2.5 mm²	
Conductor cross section flexible, with ferrule without plastic sleeve min.	0.25 mm²	
Conductor cross section flexible, with ferrule without plastic sleeve max.	2.5 mm²	
Conductor cross section flexible, with ferrule with plastic sleeve min.	0.25 mm²	
Conductor cross section flexible, with ferrule with plastic sleeve max.	2.5 mm²	
Conductor cross section AWG min.	24	
Conductor cross section AWG max.	12	
2 conductors with same cross section, solid min.	0.2 mm²	
2 conductors with same cross section, solid max.	1 mm²	
2 conductors with same cross section, stranded min.	0.2 mm²	
2 conductors with same cross section, stranded max.	1.5 mm²	
2 conductors with same cross section, stranded, ferrules without plastic sleeve, min.	0.25 mm²	
2 conductors with same cross section, stranded, ferrules without plastic sleeve, max.	1 mm²	
2 conductors with same cross section, stranded, TWIN ferrules with plastic sleeve, min.	0.5 mm²	



## Technical data

### Connection data

2 conductors with same cross section, stranded, TWIN ferrules with plastic sleeve, max.	1 mm²
Minimum AWG according to UL/CUL	30
Maximum AWG according to UL/CUL	12

## Standards and Regulations

Connection in acc. with standard	EN-VDE
	CUL
Flammability rating according to UL 94	V0

### Classifications

### eCl@ss

eCl@ss 4.0	272607xx
eCl@ss 4.1	27260701
eCl@ss 5.0	27260701
eCl@ss 5.1	27260701
eCl@ss 6.0	27260704
eCl@ss 7.0	27440402
eCl@ss 8.0	27440309
eCl@ss 9.0	27440309

### **ETIM**

ETIM 3.0	EC001121
ETIM 4.0	EC002638
ETIM 5.0	EC002638

### UNSPSC

UNSPSC 6.01	30211810
UNSPSC 7.0901	39121409
UNSPSC 11	39121409
UNSPSC 12.01	39121409
UNSPSC 13.2	39121409

# Approvals

## Approvals



# Approvals

Approvals			
JL Recognized / cUL Recognized / EAC / EAC / cULus Recognized			
Ex Approvals			
Approvals submitted			
Approval details			
UL Recognized <b>5</b>			
	В	С	
mm²/AWG/kcmil	30-12	30-12	
Nominal current IN	18.5 A	18.5 A	
Nominal voltage UN	600 V	600 V	
cUL Recognized	I p	C	
mm²/AWG/kcmil	B 20.40	30-12	
	30-12 18.5 A	18.5 A	
Nominal current IN			
Nominal voltage UN	600 V	600 V	
EAC			
EAC			
cULus Recognized • Sus			
COLUS INCOOGHIZEU F			

### Accessories

Accessories

Coding element



### Accessories

Coding profile - CP-MSTB - 1734634



Coding profile, is inserted into the slot on the plug or inverted header, red insulating material

#### Labeled terminal marker

Marker card - SK 7,62/3,8:FORTL.ZAHLEN - 0804549



Marker card, Card, white, labeled, Horizontal: Consecutive numbers 1 - 10, 11 - 20, etc. up to 91 - 100, Mounting type: Adhesive, for terminal block width: 7.62 mm, Lettering field: 7.62 x 3.8 mm

#### Marker card - SK 3,8 REEL P7,62 WH CUS - 0825128



Marker card, can be ordered: By card, white, labeled according to customer specifications, Mounting type: Adhesive, for terminal block width: 7.62 mm, Lettering field: continuous x 3.8 mm

### Marker pen

Marker pen - B-STIFT - 1051993



Marker pen, for manual labeling of unprinted Zack strips, smear-proof and waterproof, line thickness 0.5 mm

#### Screwdriver tools



### Accessories

Screwdriver - SZS 0,6X3,5 - 1205053



Actuation tool, for ST terminal blocks, insulated, also suitable for use as a bladed screwdriver, size: 0.6 x 3.5 x 100 mm, 2-component grip, with non-slip grip

### Terminal marking

Marker card - SK U/3,8 WH:UNBEDRUCKT - 0803906



Marker card, Sheet, white, unlabeled, can be labeled with: Plotter, Office printing systems, Mounting type: Adhesive, Lettering field: 186 x 3.8 mm

### Additional products

Base strip - GMSTBA 2,5 HC/ 4-G-7,62 - 1728879



Header, Nominal current: 16 A, Rated voltage (III/2): 630 V, Number of positions: 4, Pitch: 7.62 mm, Color: green, Contact surface: Tin, Mounting: Wave soldering

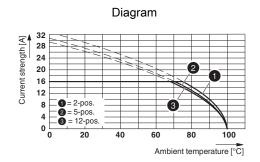
Printed-circuit board connector - GMSTBVA 2,5 HC/ 4-G-7,62 - 1758179

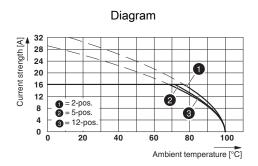


Header, Nominal current: 16 A, Rated voltage (III/2): 630 V, Number of positions: 4, Pitch: 7.62 mm, Color: green, Contact surface: Tin, Mounting: Wave soldering

## **Drawings**



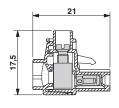


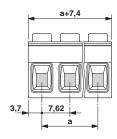


Derating curve for: GMSTB 2,5 HCV/...-ST-7,62 with GMSTBA 2,5 HC/...-G-7 62

Type: GMSTB 2.5 HCV/...-ST-7.62(-LR) with GMSTBVA 2.5 HC/...-G-7.62(-LR)

### Dimensional drawing





Phoenix Contact 2016 © - all rights reserved http://www.phoenixcontact.com

# **Mouser Electronics**

**Authorized Distributor** 

Click to View Pricing, Inventory, Delivery & Lifecycle Information:

Phoenix Contact: 1714294