HCJ Series Surface Mount High Current Jumper Chip Resistor

Stackpole Electronics, Inc.

Resistive Product Solutions

Features:

- Chip size from 0402 to 2512
- Max. resistance value less than 3 milliohm for 0402, less than 0.5 milliohm for all other sizes
- Qualified to AEC-Q200
- RoHS compliant, lead free and halogen free

Applications:

- Switching power supply
- Voltage regulation module
- DC-DC converter, adaptor, battery pack, charger
- PDA and cell phone
- Power and battery management applications



Electrical Specifications							
Type / Code	Power Rating (W) @ 70 °C	Current Rating (A)	Max Overload Current (A)	Operating Temperature Range	Ohmic Range (Ω)		
HCJ0402	0.125	6.5	14.2		≤ 0.003		
HCJ0603	0.25	22.4	56		≤ 0.0005		
HCJ0805	0.5	31.6	79	-55°C to +155°C	≤ 0.0005		
HCJ1206	0.75	38.7	96.7		≤ 0.0005		
HCJ2512	2	63.2	158		≤ 0.0005		

Power rating: P=I²*R

Mechanical Specifications								
Type / Code	L	W	Н	а	Unit			
HCJ0402	0.039 ± 0.004	0.020 ± 0.002	0.016 ± 0.002	0.012 ± 0.004	inches			
	1.00 ± 0.10	0.50 ± 0.05	0.40 ± 0.05	0.30 ± 0.10	mm			
HCJ0603	0.063 ± 0.010	0.031 ± 0.010	0.020 ± 0.008	0.016 ± 0.008	inches			
	1.60 ± 0.25	0.80 ± 0.25	0.50 ± 0.20	0.40 ± 0.20	mm			
HCJ0805	0.079 ± 0.010	0.047 ± 0.010	0.026 ± 0.008	0.022 ± 0.008	inches			
	2.00 ± 0.25	1.20 ± 0.25	0.65 ± 0.20	0.55 ± 0.20	mm			
HCJ1206	0.126 ± 0.010	0.063 ± 0.010	0.026 ± 0.008	0.031 ± 0.008	inches			
	3.20 ± 0.25	1.60 ± 0.25	0.65 ± 0.20	0.80 ± 0.20	mm			
HCJ2512	0.256 ± 0.008	0.126 ± 0.008	0.030 ± 0.004	0.033 ± 0.010	inches			

 0.75 ± 0.10

 6.50 ± 0.20

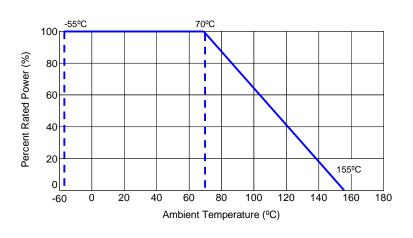
 0.85 ± 0.25

mm

 3.20 ± 0.20

Resistive Product Solutions

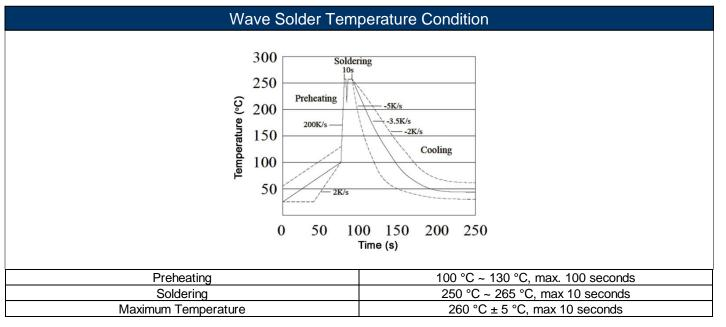
Power Derating Curve:

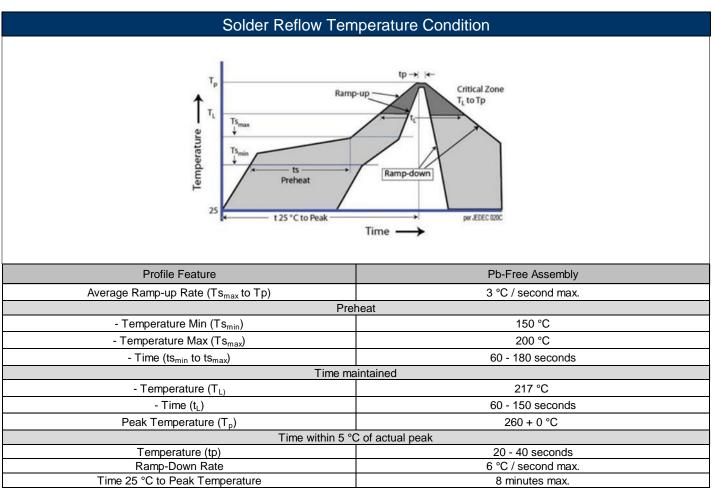


Performance Characteristics						
Test	Test Method	Test Specification	Test Condition			
Short Time Overload	JIS C-5201-1 clause 4.13		2.5 times of rated current Rating power duration: 5 seconds			
High Temperature Exposure	JIS C-5201-1 clause 4.23.2		1000 hours at 155 °C ± 2 °C			
Low Temperature Storage	JIS C 5201-1 clause 4.23.4		1000 hours at -55 °C ± 2 °C			
Resistance to Solder Heat	JIS C-5201-1 clause 4.18		The part shall be immersed into the flux specified in the solder bath 260 °C ± 5 °C for 10 ± 1 seconds			
Moisture Load Life	JIS C-5201-1 clause 4.24		Specimens shall be placed in a chamber and subject to a relative humidity of 90~95% and to a temperature of 40 °C ± 2 °C. Load with rated current 1.5 hours "ON", 0.5 hours "OFF", for the period of 1000 hours.			
Temperature cycling	JIS C-5201-1 clause 4.19		-55 °C to +155 °C, 100 cycles			
Load Life	JIS C-5201-1 clause 4.25	For size 0402, max. 0.003 Ω All other sizes, max. 0.0005 Ω	Apply rated power at 70 °C ± 2 °C for 1000 hours with 1.5 hours "ON" and 0.5 hour "OFF"			
Mechanical Shock	JIS C-5202 clause 6.7		a = 50 G, t = 11 ms, 5 times shock			
Substrate Bending	JIS C-5201-1 clause 4.33		Span between fulcrums: 90mm Bend width: 2mm			
Solderability	JIS C-5201-1 clause 4.17	Solder shall cover 95% or more of the electrode area	245 ± 5 °C for 3 ± 0.5 seconds			

Operating temperature range is -55 °C to 155 °C

Resistive Product Solutions

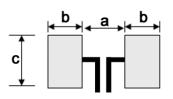




Surface Mount High Current Jumper Chip Resistor

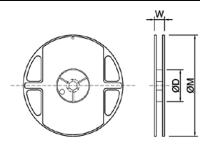
Resistive Product Solutions

Recommended Pad Layouts



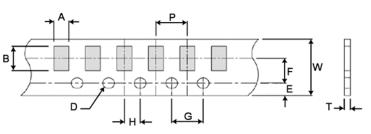
Type / Code	а	b	С	Unit
HCJ0402	0.016	0.020	0.024	inches
11030402	0.40	0.50	0.60	mm
HCJ0603	0.024	0.051	0.036	inches
11030605	0.60	1.30	0.92	mm
	0.031	0.055	0.057	inches
HCJ0805	0.80	1.40	1.44	mm
HCJ1206	0.047	0.071	0.072	inches
HCJ1206	1.20	1.80	1.84	mm
HCJ2512	0.150	0.083	0.134	inches
1032512	3.80	2.10	3.40	mm

Reel Specifications



Type / Code	W	ØD	ØM	Unit
HCJ0402 / HCJ0603	2.362 ± 0.079	0.354 ± 0.039	7.008 ± 0.197	inches
HCJ0805 / HCJ1206	60.00 ± 2.00	9.00 ± 1.00	178.00 ± 5.00	mm

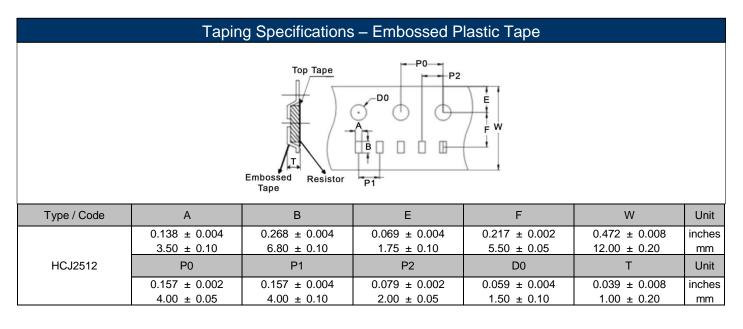
Taping Specifications – Paper Tape



Type / Code	А	В	E	F	W	Unit
HCJ0402	0.028 ± 0.002	0.047 ± 0.002	0.069 ± 0.004	0.138 ± 0.002	0.315 ± 0.008	inches
11000102	0.70 ± 0.05	1.20 ± 0.05	1.75 ± 0.10	3.50 ± 0.05	8.00 ± 0.20	mm
HCJ0603	0.046 ± 0.008	0.078 ± 0.008	0.069 ± 0.004	0.138 ± 0.004	0.315 ± 0.012	inches
1030003	1.18 ± 0.20	1.98 ± 0.20	1.75 ± 0.10	3.50 ± 0.10	8.00 ± 0.30	mm

Resistive Product Solutions

Taping Specifications – Paper Tape (cont.)							
Type / Code	А	В	E	F	W	Unit	
HCJ0805	0.066 ± 0.008	0.094 ± 0.008	0.069 ± 0.004	0.138 ± 0.004	0.315 ± 0.012	inches	
1000000	1.68 ± 0.20	2.38 ± 0.20	1.75 ± 0.10	3.50 ± 0.10	8.00 ± 0.30	mm	
HC 11206	0.081 ± 0.008	0.144 ± 0.008	0.069 ± 0.004	0.138 ± 0.004	0.315 ± 0.012	inches	
	2.05 ± 0.20	3.65 ± 0.20	1.75 ± 0.10	3.50 ± 0.10	8.00 ± 0.30	mm	
Type / Code	G	Р	н	D	Т	Unit	
HCJ0402	0.157 ± 0.004	0.079 ± 0.004	0.079 ± 0.004	0.059 +0.004/-	0.018 ± 0.004	inches	
	4.00 ± 0.10	2.00 ± 0.10	2.00 ± 0.10	1.50 +0.10/-0.00	0.45 ± 0.10	mm	
HCJ0603	0.157 ± 0.004	0.157 ± 0.004	0.079 ± 0.004	0.059 +0.004/-	0.030 ± 0.008	inches	
HC30003	4.00 ± 0.10	4.00 ± 0.10	BEFW 0.094 ± 0.008 0.069 ± 0.004 0.138 ± 0.004 0.315 ± 0.01 2.38 ± 0.20 1.75 ± 0.10 3.50 ± 0.10 8.00 ± 0.30 0.144 ± 0.008 0.069 ± 0.004 0.138 ± 0.004 0.315 ± 0.01 3.65 ± 0.20 1.75 ± 0.10 3.50 ± 0.10 8.00 ± 0.30 PHDT 0.079 ± 0.004 0.079 ± 0.004 $0.059 + 0.004/$ 0.018 ± 0.00 2.00 ± 0.10 2.00 ± 0.10 $1.50 + 0.10/-0.00$ 0.45 ± 0.10 0.157 ± 0.004 0.079 ± 0.004 $0.059 + 0.004/$ 0.030 ± 0.00 4.00 ± 0.10 2.00 ± 0.10 $1.50 + 0.10/-0.00$ 0.75 ± 0.20 0.157 ± 0.004 0.079 ± 0.004 $0.059 + 0.004/$ 0.034 ± 0.00 4.00 ± 0.10 2.00 ± 0.10 $1.50 + 0.10/-0.00$ 0.87 ± 0.20 0.157 ± 0.004 0.079 ± 0.004 $0.059 + 0.004/$ 0.034 ± 0.00 4.00 ± 0.10 2.00 ± 0.10 $1.50 + 0.10/-0.00$ 0.87 ± 0.20 0.157 ± 0.004 0.079 ± 0.004 $0.059 + 0.004/$ 0.034 ± 0.00 4.00 ± 0.10 2.00 ± 0.10 $1.50 + 0.10/-0.00$ 0.87 ± 0.20 0.157 ± 0.004 0.079 ± 0.004 $0.059 + 0.004/$ 0.034 ± 0.00	0.75 ± 0.20	mm		
HCJ0805	0.157 ± 0.004	0.157 ± 0.004	0.079 ± 0.004	0.059 +0.004/-	0.034 ± 0.008	inches	
1000000	4.00 ± 0.10	4.00 ± 0.10	2.00 ± 0.10	1.50 +0.10/-0.00	0.87 ± 0.20	mm	
HCJ1206	0.157 ± 0.004	0.157 ± 0.004	0.079 ± 0.004	0.059 +0.004/-	0.034 ± 0.008	inches	
11031200	4.00 ± 0.10	4.00 ± 0.10	2.00 ± 0.10	1.50 +0.10/-0.00	0.87 ± 0.20	mm	



RoHS Compliance

Stackpole Electronics has joined the worldwide effort to reduce the amount of lead in electronic components and to meet the various regulatory requirements now prevalent, such as the European Union's directive regarding "Restrictions on Hazardous Substances" (RoHS 3). As part of this ongoing program, we periodically update this document with the status regarding the availability of our compliant components. All our standard part numbers are compliant to EU Directive 2011/65/EU of the European Parliament as amended by Directive (EU) 2015/863/EU as regards the list of restricted substances.

RoHS Compliance Status							
Standard Product Series	Description	Package / Termination Type	Standard Series RoHS Compliant	Lead-Free Termination Composition	Lead-Free Mfg. Effective Date (Std Product Series)	Lead-Free Effective Date Code (YY/WW)	
HCJ	Molded Metal Plate Sensing Resistor	SMD	YES	100% Matte Sn over Ni	Always	Always	

"Conflict Metals" Commitment

We at Stackpole Electronics, Inc. are joined with our industry in opposing the use of metals mined in the "conflict region" of the eastern Democratic Republic of the Congo (DRC) in our products. Recognizing that the supply chain for metals used in the electronics industry is very complex, we work closely with our own suppliers to verify to the extent possible that the materials and products we supply do not contain metals sourced from this conflict region. As such, we are in compliance with the requirements of Dodd-Frank Act regarding Conflict Minerals.

Compliance to "REACH"

We certify that all passive components supplied by Stackpole Electronics, Inc. are SVHC (Substances of Very High Concern) free and compliant with the requirements of EU Directive 1907/2006/EC, "The Registration, Evaluation, Authorization and Restriction of Chemicals", otherwise referred to as REACH. Contact us for complete list of REACH Substance Candidate List.

Environmental Policy

It is the policy of Stackpole Electronics, Inc. (SEI) to protect the environment in all localities in which we operate. We continually strive to improve our effect on the environment. We observe all applicable laws and regulations regarding the protection of our environment and all requests related to the environment to which we have agreed. We are committed to the prevention of all forms of pollution.

