



FEATURES

- Interchangeable
- Low Noise
- Robust: High Over-Range Capability
- High Reliability
- Low Deflection
- Low Off Center Errors
- Fast Response Time
- Long Cycle Life Expectancy

APPLICATIONS

- Batch Weighing
- Robotics End-Effectors
- Variable Force Control
- Load and Compression Sensing
- Assembly Line Force Measurement
- Pumps
- Hoist and Winch Loads
- Weighing

FC23

Compression Load Cell

SPECIFICATIONS

- ◆ 50 2000 lbf Ranges
- High Level or mV
- Interchangeable
- Compact Load Button Design
- Industry Standard Packaging
- CE Compliance

The **FC23** is a high compression force sensor that creates new markets previously unrealizable due to cost and performance constraints. The FC23 offers normalized zero and span for interchangeability and is thermally compensated for changes in zero and span with respect to temperature.

The FC23 incorporates MEAS' proprietary Microfused™ technology which employs micromachined silicon piezoresistive strain gages fused with high temperature glass to a high performance stainless steel substrate. Microfused™ technology eliminates agesensitive organic epoxies used in traditional load cell designs providing excellent long term span and zero stability. The FC23 measures direct force and is therefore not subject to lead-die fatigue failure common with competitive designs which use a pressure capsule embedded within a silicone gel-filled cavity. Operating at very low strains, Microfused™ technology provides an essentially unlimited cycle life expectancy, superior resolution, and high over-range capabilities.

The FC23 brings your OEM product to life whether you need thousands or millions of load cells annually. Although the standard model is ideal for a wide range of applications, our dedicated design team at our Load Cell Engineering Center is ready to provide you with custom designs for your OEM applications.

Please refer to models FS20 and FC22 for lower force applications.

STANDARD RANGES

Range	lbf
0 to 0050	*
0 to 0100	*
0 to 0250	*
0 to 0500	*
0 to 1000	*
0 to 2000	4

PERFORMANCE SPECIFICATIONS

Supply Voltage: 5.0V. Ambient Temperature: 25°C (unless otherwise specified)

MIN	TYP	MAX	UNITS	NOTES
95	100	105	mV	1
95	100	105	mV	1
3.8	4.0	4.2	V	1
-50	0	50	mV	1
-20	0	20	mV	1
0.3	0.5	0.7	V	1
-1		1	%Span	2
	3		kΩ	
	2.2		kΩ	
	2.2		kΩ	
-2.5	±1	2.5	%Span	3
-2.5	±1	2.5	%Span	3
2	3.3	6.7	V	1
2	5	10	V	1
4.5	5	5.5	V	1
	1.0		ms	
	±1		%Span	
		2.5X	Rated	
0		50	°C	
-40		+85	°C	
-40		+85	°C	
50			ΜΩ	
		0.05	mm	
0		90	%RH	
	MIN 95 95 3.8 -50 -20 0.3 -1 -2.5 -2.5 2 2 4.5	95 100 95 100 3.8 4.0 -50 0 -20 0 0.3 0.5 -1 3 2.2 2.2 -2.5 ±1 -2.5 ±1 2 3.3 2 5 4.5 5 1.0 ±1	MIN TYP MAX 95 100 105 95 100 105 3.8 4.0 4.2 -50 0 50 -20 0 20 0.3 0.5 0.7 -1 1 3 2.2 2.2 2.2 2.2 2.5 ±1 2.5 2 3.3 6.7 2 5 10 4.5 5 5.5 1.0 ±1 2.5X 0 50 -40 +85 50 0.05	MIN TYP MAX UNITS 95 100 105 mV 95 100 105 mV 3.8 4.0 4.2 V -50 0 50 mV -20 0 20 mV 0.3 0.5 0.7 V -1 1 %Span 3 kΩ kΩ 2.2 kΩ kΩ 2.2.2 kΩ kΩ 2.2.5 ±1 2.5 %Span 2 3.3 6.7 V 2 5 10 V 4.5 5 5.5 V 1.0 ms ±1 %Span 2.5X Rated °C -40 +85 °C -40 +85 °C 50 MΩ 0.05 mm

For custom configurations, consult factory.

Notes

- 1. Ratiometric to supply.
- Best fit straight line.
 Maximum temperature error over compensated range with respect to 25°C.

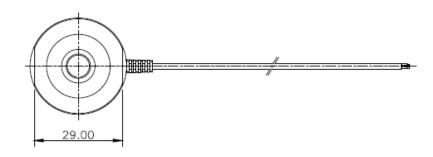
CE Compliance

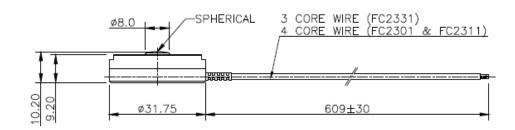
IEC61000-4-2: [4kV/ 4 kV (Air/Contact)]

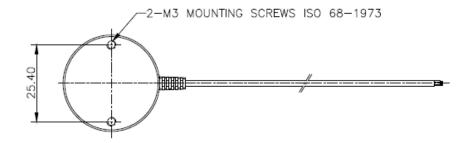
IEC61000-4-3: (3 V/m)

Page 2

DIMENSIONS

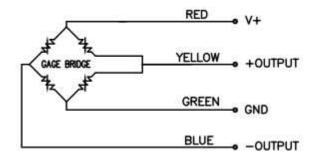






CONNECTIONS

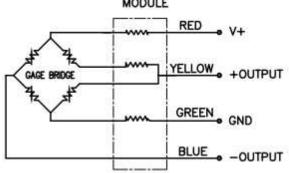
FC2301:
MILLIVOLT OUTPUT VERSION



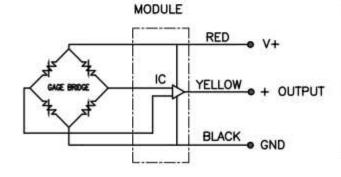
FC2311:

MILLIVOLT OUTPUT VERSION

MODULE

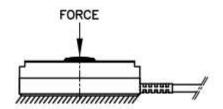


FC2331: AMPLIFIED OUTPUT VERSION

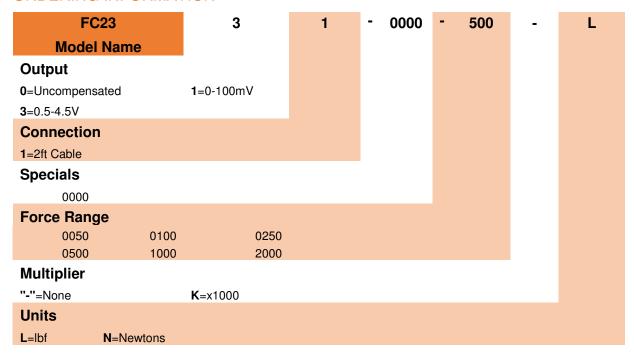


WIRE NOTE:

P/N	WIRE CONNECTIONS
FC2301 FC2311	4 CORE WIRE (AWG32 OR AWG34, 125°C, 300V) YELLOW: +OUTPUT BLUE: -OUTPUT RED: V+ GREEN: GND
FC2331	3 CORE WIRE (AWG32 OR AWG34, 125°C, 300V) RED: V+ YELLOW: +OUTPUT BLACK: GND



ORDERING INFORMATION



NORTH AMERICA

Measurement Specialties, Inc., a TE Connectivity company 45738 Northport Loop West Fremont, CA 94538 Tel: +1 800 767 1888 Fax: +1 510 498 1578 customercare.frmt@te.com

EUROPE

MEAS France SAS, a TE Connectivity company 26 Rue des Dames 78340 Les Clayes-sous-Bois, France Tel: +33 (0) 130 79 33 00 Fax: +33 (0) 134 81 03 59

customercare.lcsb@te.com

Shenzhen High-Tech Park (North) Nanshan District, Shenzhen, 518057

ASIA

China Tel: +86 755 3330 5088

No. 26 Langshan Road

Fax: +86 755 3330 5000 customercare.shzn@te.com

Measurement Specialties (China) Ltd., a TE Connectivity company

TE.com/sensorsolutions

Measurement Specialties, Inc., a TE Connectivity company.

Measurement Specialties, TE Connectivity, TE Connectivity (logo) and EVERY CONNECTION COUNTS are trademarks. All other logos, products and/or company names referred to herein might be trademarks of their respective owners.

The information given herein, including drawings, illustrations and schematics which are intended for illustration purposes only, is believed to be reliable. However, TE Connectivity makes no warranties as to its accuracy or completeness and disclaims any liability in connection with its use. TE Connectivity's obligations shall only be as set forth in TE Connectivity's Standard Terms and Conditions of Sale for this product and in no case will TE Connectivity be liable for any incidental, indirect or consequential damages arising out of the sale, resale, use or misuse of the product. Users of TE Connectivity products should make their own evaluation to determine the suitability of each such product for the specific application.

© 2015 TE Connectivity Ltd. family of companies All Rights Reserved.

Mouser Electronics

Authorized Distributor

Click to View Pricing, Inventory, Delivery & Lifecycle Information:

TE Connectivity:

FC23-1-1-0000-0100 FC23-1-1-0000-1000 FC23-1-1-0000-0500 FC23-1-1-0000-2000 FC23-1-1-0000-0050 FC23-1-1-0000-0050 FC23-1-1-0000-0050 FC23-1-1-0000-0050-L FC2311-0000-0500-L FC2311-0000-050-L FC2311-0000-050-L FC2311-0000-050-L FC2311-0000-050-L FC2311-0000-050-L FC2311-0000-050-L FC2311-0000-050-L FC2311-0000-050-L