# ROHM Anti-surge chip resistors

**ESR** series

#### Features

1) Exclusive resistive element pattern and laser trimming technology results in significantly improved surge resistance characteristics.


2)2kV to 5kV electrostatic discharge resistance.

3) Superior power ratings.

4) ROHM resistors have obtained ISO9001 / ISO / TS16949 certification.

5) Corresponds to AEC-Q200.

#### Products list



Part No.	Si	ze	Rated power	Limiting element	Temperature coefficient			nce range	Operating temperature	Automotive grade
	(mm)	(inch)	(70°C) (W)	voltage (V)	(ppm/°C)	(%)	(	Ω)	range (°C)	available
					±100	F(±1%)	10≦R≦976k	(E24/96 series)		
ESR01	1005	0402	0.20	50	±100	F(±1%)	1M≦R≦2.2M	(E24 series)	-55 ~ +155	Yes
ESRUI	1005	0402	0.20	50	+500/-250	J(±5%)	1≦R≦9.1	(E24 series)	$-55 \sim +155$	res
					<u>+200</u>	J(±5%)	10≦R≦10M	(E24 series)		
					±100	D(±0.5%)	10≦R≦1M	(E24/96 series)		
ESR03	1608	0603	0.25	150	<u>+200</u>	F(±1%)	1≦R<10	(E24/96 series)	-55 ~ +155	Yes
ESRUS	1000	0003	0.25	150	±100	F(±1%)	10≦R≦10M	(E24/96 series)	$-55 \sim +155$	res
					<u>+200</u>	J(±5%)	1≦R≦10M	(E24 series)		
					±100	D(±0.5%)	10≦R≦1M	(E24/96 series)		
ESR10	2012	0805	0.40	150	±100	F(±1%)	1≦R≦10M	(E24/96 series)	-55 ~ +155	Yes
					<u>+200</u>	J(±5%)	1≦R≦10M	(E24 series)		
					±100	D(±0.5%)	10≦R≦1M	(E24/96 series)		
ESR18	3216	1206	0.5	200	±100	F(±1%)	1≦R≦10M	(E24/96 series)	-55 ~ +155	Yes
					±200	J(±5%)	1≦R≦10M	(E24 series)		
					±100	D(±0.5%)	10≦R≦1M	(E24/96 series)		
ESR25	3225	1210	0.66	200	±100	F(±1%)	1≦R≦10M	(E24/96 series)	-55 ~ +155	Yes
					±200	J(±5%)	1≦R≦10M	(E24 series)		

\* E24 : Standard products, E96 : Custom products.

#### Part Number Description

E	S	R

Part No.

ESR	
(Anti-surge	
chip resistors)	

Size (mm [inch])
01 (1005 [0402])
03 (1608 [0603])
10 (2012 [0805])
18 (3216 [1206])
25 (3225 [1210])

N

ΕZ	Ρ
----	---

Packaging specifications code						
Part No.	Code	ode Packaging Quan specifications / Re				
ESR01	MZP	Paper tape (4mm Pitch)	10,000			
ESR03	EZP	Paper tape (4mm Pitch)	5,000			
ESR10	EZP	Paper tape (4mm Pitch)	5,000			
ESR18	EZP	Paper tape (4mm Pitch)	5,000			
ESR25	JZP	Embossed tape (4mm Pitch)	4,000			



Resistance

tolerance

D(±0.5%)

F(±1%)

J(±5%)

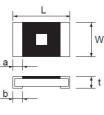


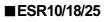
Nominal resistance

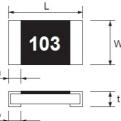
Resistance code, 3 or 4 digits. 000 denotes jumper type. Resistance Resistance tolerance code 4 digits D,F 3 digits J EX.)  $1\Omega = 1R00 (\pm 1\%)$ 1R0 (±5%)  $10\Omega = 10R0 (\pm 0.5\%, \pm 1\%)$ 100 (±5%)  $1M\Omega = 1004 (\pm 0.5\%, \pm 1\%)$ 105 (±5%)

### •Chip resistor dimensions and markings









<Marking method>

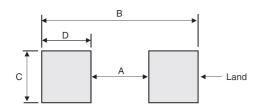
There are three or four digits used for the calculation number w according to IEC code and "R" is used for the decimal point.

(Unit:mm)

Part No.	(mm)	(inch)	L	W	t	а	b	Marking existence
ESR01	1005	0402	1.00 ±0.05	0.50 ±0.05	0.35±0.05	0.20 ±0.10	0.25 <sup>+0.05</sup> -0.10	No*
ESR03	1608	0603	1.60 ±0.10	0.80 ±0.10	0.45±0.10	0.30 ±0.20	0.30±0.20	No*
ESR10	2012	0805	2.00 ±0.10	1.25±0.10	0.55±0.10	0.30 ±0.20	0.40±0.20	Yes
ESR18	3216	1206	3.20 ±0.15	1.60 ±0.15	0.55±0.10	0.30 ±0.25	0.50±0.25	Yes
ESR25	3225	1210	3.20 ±0.15	2.50 ±0.15	0.55±0.10	0.30 ±0.25	0.50±0.25	Yes

\*Only with spuare mark

#### •Land pattern example



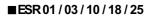
				(Unit:mm)
Dimensions Part No.	А	В	С	D
ESR01	0.5	1.3	0.5	0.4
ESR03	1.0	2.0	0.8	0.5
ESR10	1.2	2.6	1.15	0.70
ESR18	2.2	4.0	1.5	0.9
ESR25	2.2	4.0	2.3	0.9

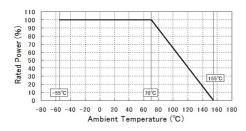
(Unit:mm)



#### •Derating curve

When the ambient temperature exceeds 70°C, power dissipation must be adjusted according to the derating curves below.





#### Characteristics

Test items	Guaranteed balue Resistor type	
Resistance	See P1	20°C
Variation of resistance with temperature	See P.1	Measurement: +25/-55, +25/+125°C
Overload	±(2.0%+0.1Ω)	Test voltage is the smaller one of ① or ② ①Rated voltage(current)×2.5,(ESR03/10/18/25) 2s Rated voltage(current)×2.0,(ESR01) 2s ②Maximum overload voltage ※
Solderability	A new uniform coating of minimum of 95% of the surface being immersed and no soldering damage.	Rosin-ethanol solution(25% w eight) Soldering condition: 245±5°c Duration of immersion: 2.0±0.5s
Resistance to soldering heat	$\pm (1.0\% + 0.05\Omega)$ No remarkable abnormality on the appearance.	Soldering condition: 260±5°C Duration of immersion: 10±1s
Rapid change of temperature	±(1.0%+0.05Ω)	Test temp:-55℃~+125℃ 5cycle
Damp heat, steady state	±(3.0%+0.1Ω)	40°C, 93%(Relative humidity) Test time: 1,000h
Endurance at 70°C	±(3.0%+0.1Ω)	Rated voltage(current),70°C 1.5h:ON0.5h:OFF Test time: 1,000h
Endurance	±(3.0%+0.1Ω)	155°C Test time: 1000h
Resistance to solvent	±(1.0%+0.05Ω)	23±5°c _E0057 Solvent: 2-propanol
Bend strength of the end face plating	$\pm(1.0\% \pm 0.05\Omega)$ Without mechanical damage such as breaks.	-
Static electric characteristics	±(5.0%+0.05Ω)	EAJ ED-4701/300 Test method 304 Voltage: 2kV(ESR01) 3kV(ESR03/10/18) 5kV(ESR25) C: 100pF R: 1.5kΩ Apply cycle: Times.

※Maximum overload voltage (Test voltage)

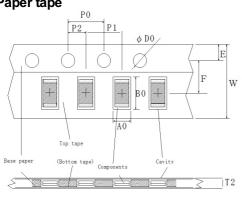
ESR01	ESR03	ESR10	ESR18	ESR25
100V	200V	200V	400V	400V

Compliance Standard(s) : IEC60115-8 JISC 5201-8





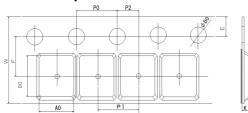
#### ●Tape dimensions ■Paper tape



					(Unit:mm)
Part No.	W	F	E	AO	B0
ESR01	8.0±0.3	3.5±0.05	1.75 <i>±</i> 0.1	0.7±0.1	1.2±0.1
ESR03	8.0±0.3	3.5±0.05	1.75±0.1	1.1±0.1	1.9±0.1
ESR10	8.0±0.3	3.5±0.05	1.75±0.1	1.65 <sup>+0.2</sup> -0.1	2.4 <sup>+0.2</sup> -0.1
ESR18	8.0±0.3	3.5±0.05	1.75±0.1	1.95 <sup>+0.1</sup> -0.05	3.5 <sup>+0.15</sup> -0.05

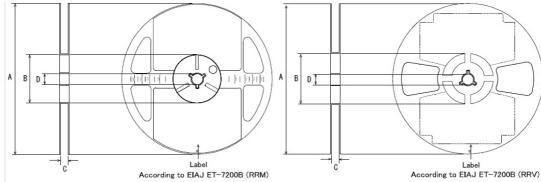
Part No.	D0	P0	P1	P2	T2
ESR01	Ф1.5 <sup>+0.1</sup>	4.0±0.1	2.0±0.05	2.0±0.05	MAX1.1
ESR03	Ф1.5 <sup>+0.1</sup>	4.0±0.1	4.0±0.1	2.0±0.05	MAX1.1
ESR10	Ф1.5 <sup>+0.1</sup> 0	4.0±0.1	4.0±0.1	2.0±0.05	MAX1.1
ESR18	Ф1.5 <sup>+0.1</sup>	4.0±0.1	4.0±0.1	2.0±0.05	MAX1.1

■Embossed tape



-	-				(Unit:mm)
Part No.	W	F	E	AO	B0
	8.0±0.3	3.5±0.05	1.75±0.1	3.0±0.1	3.5±0.1
ESR25	D0	P0	P1	P2	T2
	Ф1.5 <sup>+0.1</sup>	4.0±0.1	4.0±0.1	2.0±0.05	MAX1.1

#### Reel dimensions



				(Unit : mm)
Part No.	A	В	С	D
ESR01		Ф60 <sup>+1</sup> 0	9 <sup>+1.0</sup> 0	Ф13±0.2
ESR03	0			
ESR10	Ф180 <sup>0</sup> -1.5			
ESR18	-1.5			
ESR25				



## Notice

#### Precaution on using ROHM Products

1. If you intend to use our Products in devices requiring extremely high reliability (such as medical equipment<sup>(Note 1)</sup>, aircraft/spacecraft, nuclear power controllers, etc.) and whose malfunction or failure may cause loss of human life, bodily injury or serious damage to property ("Specific Applications"), please consult with the ROHM sales representative in advance. Unless otherwise agreed in writing by ROHM in advance, ROHM shall not be in any way responsible or liable for any damages, expenses or losses incurred by you or third parties arising from the use of any ROHM's Products for Specific Applications.

(Note1) Medical Equipment Classification of the Specific Application	ns
--	----

JAPAN	USA	EU	CHINA	
CLASSI	CLASSII	CLASS II b	CLASSII	
CLASSIV	CLASSI	CLASSI	CLASSII	

- 2. ROHM designs and manufactures its Products subject to strict quality control system. However, semiconductor products can fail or malfunction at a certain rate. Please be sure to implement, at your own responsibilities, adequate safety measures including but not limited to fail-safe design against the physical injury, damage to any property, which a failure or malfunction of our Products may cause. The following are examples of safety measures:
  - [a] Installation of protection circuits or other protective devices to improve system safety
  - [b] Installation of redundant circuits to reduce the impact of single or multiple circuit failure
- 3. Our Products are not designed under any special or extraordinary environments or conditions, as exemplified below. Accordingly, ROHM shall not be in any way responsible or liable for any damages, expenses or losses arising from the use of any ROHM's Products under any special or extraordinary environments or conditions. If you intend to use our Products under any special or extraordinary environments or conditions (as exemplified below), your independent verification and confirmation of product performance, reliability, etc, prior to use, must be necessary:
  - [a] Use of our Products in any types of liquid, including water, oils, chemicals, and organic solvents
  - [b] Use of our Products outdoors or in places where the Products are exposed to direct sunlight or dust
  - [c] Use of our Products in places where the Products are exposed to sea wind or corrosive gases, including Cl2, H2S, NH3, SO2, and NO2
  - [d] Use of our Products in places where the Products are exposed to static electricity or electromagnetic waves
  - [e] Use of our Products in proximity to heat-producing components, plastic cords, or other flammable items
  - [f] Sealing or coating our Products with resin or other coating materials
  - [g] Use of our Products without cleaning residue of flux (even if you use no-clean type fluxes, cleaning residue of flux is recommended); or Washing our Products by using water or water-soluble cleaning agents for cleaning residue after soldering
  - [h] Use of the Products in places subject to dew condensation
- 4. The Products are not subject to radiation-proof design.
- 5. Please verify and confirm characteristics of the final or mounted products in using the Products.
- 6. In particular, if a transient load (a large amount of load applied in a short period of time, such as pulse. is applied, confirmation of performance characteristics after on-board mounting is strongly recommended. Avoid applying power exceeding normal rated power; exceeding the power rating under steady-state loading condition may negatively affect product performance and reliability.
- 7. De-rate Power Dissipation (Pd) depending on Ambient temperature (Ta). When used in sealed area, confirm the actual ambient temperature.
- 8. Confirm that operation temperature is within the specified range described in the product specification.
- 9. ROHM shall not be in any way responsible or liable for failure induced under deviant condition from what is defined in this document.

#### Precaution for Mounting / Circuit board design

- 1. When a highly active halogenous (chlorine, bromine, etc.) flux is used, the residue of flux may negatively affect product performance and reliability.
- 2. In principle, the reflow soldering method must be used on a surface-mount products, the flow soldering method must be used on a through hole mount products. If the flow soldering method is preferred on a surface-mount products, please consult with the ROHM representative in advance.

For details, please refer to ROHM Mounting specification

#### Precautions Regarding Application Examples and External Circuits

- 1. If change is made to the constant of an external circuit, please allow a sufficient margin considering variations of the characteristics of the Products and external components, including transient characteristics, as well as static characteristics.
- 2. You agree that application notes, reference designs, and associated data and information contained in this document are presented only as guidance for Products use. Therefore, in case you use such information, you are solely responsible for it and you must exercise your own independent verification and judgment in the use of such information contained in this document. ROHM shall not be in any way responsible or liable for any damages, expenses or losses incurred by you or third parties arising from the use of such information.

#### Precaution for Electrostatic

This Product is electrostatic sensitive product, which may be damaged due to electrostatic discharge. Please take proper caution in your manufacturing process and storage so that voltage exceeding the Products maximum rating will not be applied to Products. Please take special care under dry condition (e.g. Grounding of human body / equipment / solder iron, isolation from charged objects, setting of lonizer, friction prevention and temperature / humidity control).

#### Precaution for Storage / Transportation

- 1. Product performance and soldered connections may deteriorate if the Products are stored in the places where:
  - [a] the Products are exposed to sea winds or corrosive gases, including Cl2, H2S, NH3, SO2, and NO2
  - [b] the temperature or humidity exceeds those recommended by ROHM
  - [c] the Products are exposed to direct sunshine or condensation
  - [d] the Products are exposed to high Electrostatic
- 2. Even under ROHM recommended storage condition, solderability of products out of recommended storage time period may be degraded. It is strongly recommended to confirm solderability before using Products of which storage time is exceeding the recommended storage time period.
- 3. Store / transport cartons in the correct direction, which is indicated on a carton with a symbol. Otherwise bent leads may occur due to excessive stress applied when dropping of a carton.
- 4. Use Products within the specified time after opening a humidity barrier bag. Baking is required before using Products of which storage time is exceeding the recommended storage time period.

#### **Precaution for Product Label**

QR code printed on ROHM Products label is for ROHM's internal use only.

#### **Precaution for Disposition**

When disposing Products please dispose them properly using an authorized industry waste company.

#### Precaution for Foreign Exchange and Foreign Trade act

Since concerned goods might be fallen under listed items of export control prescribed by Foreign exchange and Foreigntrade act, please consult with ROHM in case of export.

#### Precaution Regarding Intellectual Property Rights

- 1. All information and data including but not limited to application example contained in this document is for reference only. ROHM does not warrant that foregoing information or data will not infringe any intellectual property rights or any other rights of any third party regarding such information or data.
- 2. ROHM shall not have any obligations where the claims, actions or demands arising from the combination of the Products with other articles such as components, circuits, systems or external equipment (including software).
- 3. No license, expressly or implied, is granted hereby under any intellectual property rights or other rights of ROHM or any third parties with respect to the Products or the information contained in this document. Provided, however, that ROHM will not assert its intellectual property rights or other rights against you or your customers to the extent necessary to manufacture or sell products containing the Products, subject to the terms and conditions herein.

#### **Other Precaution**

- 1. This document may not be reprinted or reproduced, in whole or in part, without prior written consent of ROHM.
- 2. The Products may not be disassembled, converted, modified, reproduced or otherwise changed without prior written consent of ROHM.
- In no event shall you use in any way whatsoever the Products and the related technical information contained in the Products or this document for any military purposes, including but not limited to, the development of mass-destruction weapons.
- 4. The proper names of companies or products described in this document are trademarks or registered trademarks of ROHM, its affiliated companies or third parties.

#### **General Precaution**

- 1. Before you use our Pro ducts, you are requested to care fully read this document and fully understand its contents. ROHM shall not be in any way responsible or liable for failure, malfunction or accident arising form the use of any ROHM's Products against warning, caution or note contained in this document.
- 2. All information contained in this document not is current as of the issuing date and subject to change without any prior notice. Before purchasing or using ROHM's Products, please confirm the la test information with a ROHM sales representative.
- 3. The information contained in this document is provided on an "as in" basis and ROHM does not warrant that all information contained in this document is accurate and/or error-free. ROHM shall not be in any way responsible or liable for any damages, expenses or losses incurred by you or third parties resulting form inaccuracy or errors of or concerning such information.



## ESR25JZPJ - Web Page

**Distribution Inventory** 

Part Number	ESR25JZPJ
Package	
Unit Quantity	4000
Minimum Package Quantity	4000
Packing Type	Taping
Constitution Materials List	inquiry
RoHS	Yes

## **Mouser Electronics**

Authorized Distributor

Click to View Pricing, Inventory, Delivery & Lifecycle Information:

## **ROHM Semiconductor:**

ESR25JZPJ6R2 ESR10EZPF69R8 ESR18EZPF56R0 ESR10EZPF93R1 ESR10EZPF6R34 ESR03EZPF4R30
ESR25JZPF7R50 ESR10EZPF6R49 ESR25JZPJ8R2 ESR18EZPF84R5 ESR18EZPF54R9 ESR18EZPF57R6
ESR10EZPF53R6 ESR25JZPF6R80 ESR18EZPF68R1 ESR10EZPF68R0 ESR10EZPD60R4 ESR18EZPJ8R2
ESR01MZPF82R0 ESR25JZPJ9R1 ESR10EZPF82R5 ESR18EZPD51R0 ESR10EZPF51R0 ESR03EZPD62R0
ESR10EZPF56R2 ESR01MZPF51R0 ESR18EZPF7R50 ESR10EZPF9R10 ESR10EZPD62R0 ESR18EZPF75R0
ESR25JZPF82R0 ESR25JZPF6R20 ESR10EZPD69R8 ESR03EZPJ8R2 ESR03EZPF68R0 ESR18EZPF69R8
ESR10EZPF90R9 ESR10EZPF52R3 ESR10EZPJ9R1 ESR03EZPF5R60 ESR01MZPF75R0 ESR18EZPF78R7
ESR03EZPD91R0 ESR18EZPF64R9 ESR03EZPF6R80 ESR18EZPF80R6 ESR18EZPF51R1 ESR10EZPF66R5
ESR18EZPF56R2 ESR10EZPF59R0 ESR18EZPD91R0 ESR18EZPF62R0 ESR03EZPJ4R3 ESR03EZPF82R0
ESR18EZPF73R2 ESR10EZPF61R9 ESR25JZPF5R10 ESR25JZPF75R0 ESR10EZPF95R3 ESR10EZPF4R87
ESR18EZPF90R9 ESR25JZPF51R0 ESR18EZPF86R6 ESR18EZPJ9R1 ESR10EZPF5R62 ESR18EZPF82R5
ESR10EZPF64R9 ESR10EZPF60R4 ESR03EZPF62R0 ESR25JZPF91R0 ESR18EZPD61R9 ESR10EZPD61R9
ESR03EZPF5R10 ESR18EZPF68R0 ESR25JZPF4R30 ESR25JZPJ7R5 ESR10EZPF51R1 ESR25JZPJ6R8
ESR03EZPJ6R2 ESR18EZPF59R0 ESR10EZPF6R80 ESR10EZPF80R6 ESR03EZPF9R10 ESR18EZPD60R4
ESR18EZPF76R8 ESR18EZPF53R6 ESR10EZPF62R0 ESR18EZPF66R5 ESR18EZPF71R5 ESR03EZPD60R4
ESR10EZPF71R5 ESR10EZPD75R0 ESR10EZPF57R6 ESR25JZPF68R0 ESR10EZPJR68 ESR10EZPF78R7
ESR25JZPF5R60 ESR25JZPF62R0 ESR18EZPF5R10 ESR18EZPF61R9