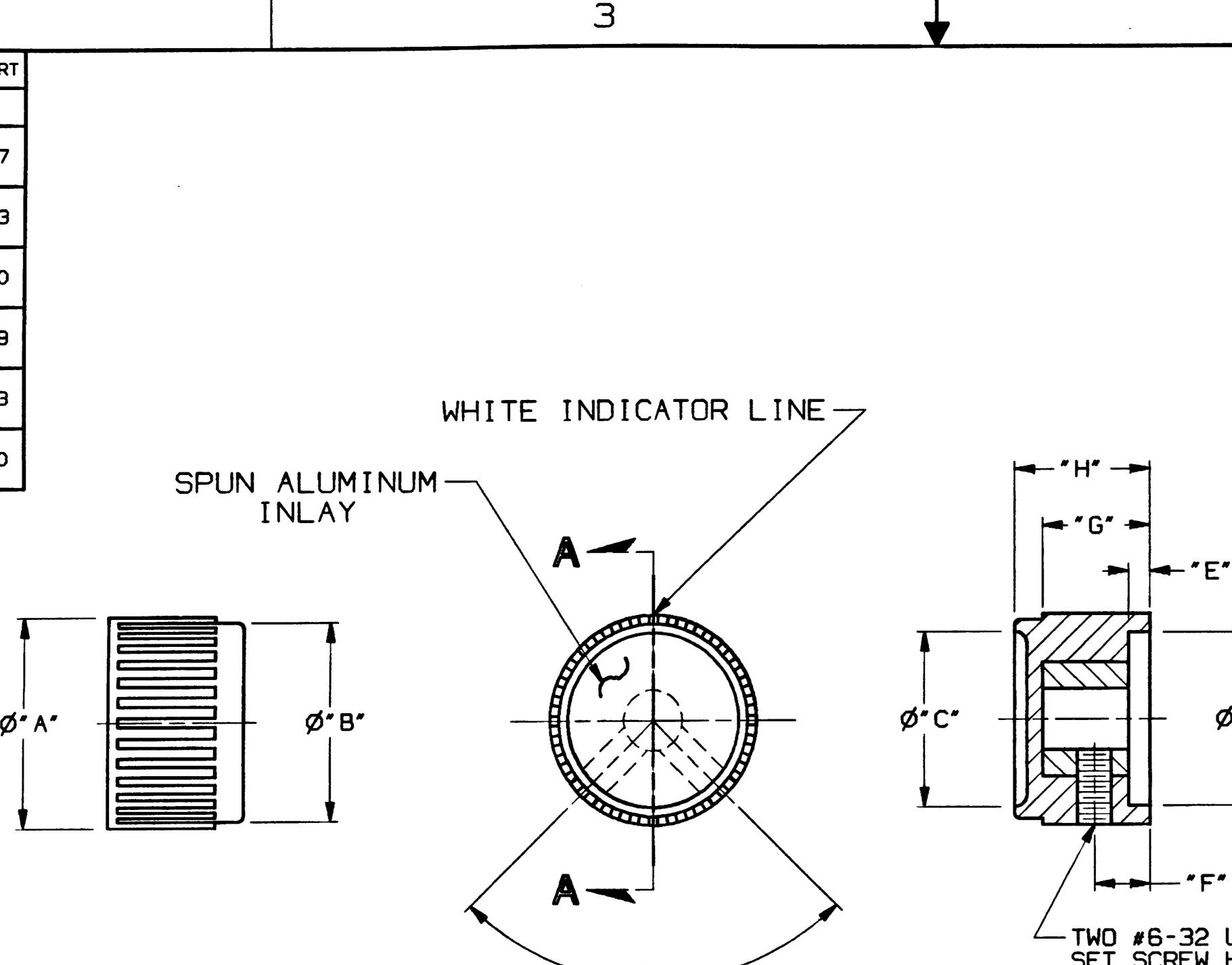
L

			2	1			
	CONVERS	ION CHART	CONVERSI	ON CHART			
	INCH	MM	INCH	MM			
	.003	0.07	. 920	23,37			
D	. 080	2,03	1.005	25,53			
	. 125	3,18	1.055	26,80			
	. 126	3,20	1.102	27,99			
	.217	5,51	1.198	30,43			
	. 225	5,72	1.248	31.70	ç		
	. 250	6,35					
	.251	6,38					
	. 430	10.29					
	. 450	11,43		Ø	'A"		
С	. 464	11.79					
	. 550	13.97					
	. 555	14.10					
	. 565	14,35					
>	. 690	17.53					
	. 704	17,88					
	.710	18.03			MODEL		
	.713	18.11			PKG-908-		
в	.811	20,60			PKG-90R-		
	.815	20,70			PKG-90R-		
	. 858	21,79			PKG-100B-		
	.862	21,89			PKG-1258-		
	. 906	23,01			PKG-908-		
A	IONS REV REDRAWN 7	ເພັດ ດ້າ	14 2 2 14 X				

CAD080992C



		8							
MODEL	COLOR	SHAFT HOLE Ø	" A"	" B"	" C"	" D"	"E"	"F"	" G"
PKG-908-1/4	BLK	. 251	. 862	.811	.710	.710	.080	.225	. 450
PKG-90R-1/8	RED	. 126	. 858	.815	.713	. 704	. 125	.217	. 464
PKG-90R-1/4	RED	. 251	. 858	.815	.713	. 704	. 125	.217	. 464
PKG-100B-1/4	BLK	. 251	1.055	1.005	.906	. 920	.080	.217	. 430
PKG-125B-1/4	BLK	. 251	1.248	1.198	1.102	.690	.080	.217	. 430
PKG-908-1/8	BLK	. 126	. 862	.811	.710	.710	. 080	. 225	. 450

-90°

	SPECIFICATIONS	
	TOLERANCES (EXCEPT AS NOTED) ANGULAR = ±3° (NON-CUMULATIVE)	
	DECIMAL .XX = \pm DECIMAL .XXX = \pm .015 DECIMAL .XXXX = \pm	MAT S
	AUGAT CONFIDENTIAL This document contains information which is the exclusive property of Augat Inc. Distribution, reproduction or use by others is not permitted without the expressed written consent of Augat Inc.	FIN
3		

SPECIFICATIONS:

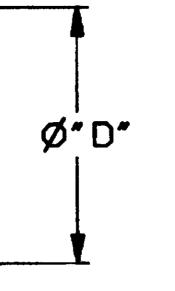
MATERIALS: MATERIAL: PHENOLIC SHAFT HOLE INSERT: COPPER ALLOY SET SCREW: TWO #6-32 UNC-2A SET SCREWS

NOTES:

2

.

- 1. PLASTIC OVERLAY MUST BE PRESENT ON TOP SURFACE.
- 2. INTERPRET DRAWING PER ASME Y14.5M-1994.
- A CARDBOARD SHEET SHALL BE INSERTED BETWEEN THE OUTER SLEEVE & KNOB TRAY, SO AS TO PREVENT THE KNOBS FROM FALLING OUT OF THEIR RESPECTIVE POCKETS.



-TWO #6-32 UNC-28 SET SCREW HOLES

SECTION A-A

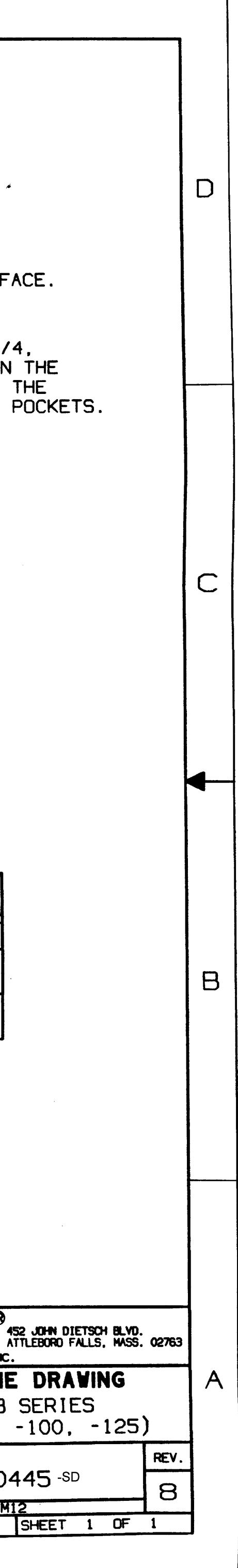
" H"
. 550
. 555
. 555
. 555
. 565
. 550

2

8

TOLERANCE CHART					
	DIMENSION	TOLERANCE			
SHAFT HOLE	.126 DIA.	+.003 000			
	.251 DIA.	+.003 000			

		S WITHOUT N		
NLESS OTHERWISE SPECIFIED IMENSIONS ARE IN INCHES O NOT SCALE PRINT		ORIGINAL DATE OF DRAWING:	8/88	
FILE NAME: 804450UT	DIRECTORY: HDHR/KNOBS	DRAWN: J.G.B.	DATE: 8/88	TITLE: OUTLINE
TERIAL: SEE SPECIFICATIONS		CHECKED: RES	DATE: 5/84	KNOB
		APPROVED: BS	DATE: 5/84	(PKG-90, DWG. NO.
NISH: SEE SPECIFICATIONS		CODE IDENT. NO. 91506	DWG. SIZE	PRODUCT CODE: MI
		NEXT ASSY:		SCALE:
\sim				4



Mouser Electronics

Authorized Distributor

Click to View Pricing, Inventory, Delivery & Lifecycle Information:

TE Connectivity: PKG100B1/4