# **X7R Dielectric, 6.3 – 250 VDC (Automotive Grade)**




### **Overview**

The KEMET Automotive Grade Surface Mount Capacitors in X7R dielectric are suited for a variety of applications requiring proven, reliable performance in harsh environments. Whether underhood or in-cabin, these devices emphasize the vital and robust nature of capacitors required for mission and safety of critical automotive circuits. Stricter testing protocol and inspection criteria have been established for automotive grade products in recognition of potentially harsh environmental conditions. KEMET automotive grade capacitors meet the demanding Automotive Electronics Council's AEC-Q200 qualification requirements.

X7R dielectric features a 125°C maximum operating temperature and is considered temperature stable. The Electronics Industries Alliance (EIA) characterizes X7R dielectric as a Class II material. Components of this classification are fixed, ceramic dielectric capacitors, suited for bypass and decoupling applications, or for frequency discriminating circuits, where Q and stability of capacitance characteristics are not critical. X7R exhibits a predictable change in capacitance with respect to time and voltage, and boasts a minimal change in capacitance with reference to ambient temperature. Capacitance change is limited to ±15% from -55°C to +125°C.

#### **Benefits**

- AEC-Q200 automotive qualified
- -55°C to +125°C operating temperature range
- · Lead (Pb)-free, RoHS and REACH compliant
- Temperature stable dielectric
- EIA 0402, 0603, 0805, 1206, 1210, 1808, 1812, 1825, and 2220 case sizes
- DC voltage ratings of 6.3 V, 10 V, 16 V, 25 V, 50 V, 100 V, 200 V and 250 V
- Capacitance offerings ranging from 10 pF to 22 μF
- Available capacitance tolerances of ±5%, ±10% and ±20%
- Non-polar device, minimizing installation concerns
- 100% pure matte tin-plated termination finish, allowing for excellent solderability



## **Applications**

Typical applications include decoupling, bypass, filtering and transient voltage suppression.



## **Ordering Information**

| C       | 0805   | C                        | 225  | M                               | 4  | R          | Α                      | С                               | AUT0  |
|---------|--|--------------------------|--|---------------------------------|--|------------|------------------------|---------------------------------|---|
| Ceramic | Case Size<br>(L" x W")   | Specification/<br>Series | Capacitance<br>Code (pF)                             | Capacitance<br>Tolerance        | Rated Voltage<br>(VDC)   | Dielectric | Failure<br>Rate/Design | Termination Finish <sup>1</sup> | Packaging/Grade<br>(C-Spec)                         |
|         | 0402<br>0603<br>0805<br>1206<br>1210<br>1808<br>1812<br>1825<br>2220 | C = Standard             | Two significant<br>digits and<br>number of<br>zeros. | J = ±5%<br>K = ±10%<br>M = ±20% | 9 = 6.3<br>8 = 10<br>4 = 16<br>3 = 25<br>5 = 50<br>1 = 100<br>2 = 200<br>A = 250 | R = X7R    | A = N/A                | C = 100% matte Sn               | See "Packaging<br>C-Spec Ordering<br>Options Table" |

<sup>&</sup>lt;sup>1</sup> Additional termination finish options may be available. Contact KEMET for details.

## **Packaging C-Spec Ordering Options Table**

| Packaging Type <sup>1</sup>               | Packaging/Grade<br>Ordering Code (C-Spec) <sup>3</sup>                                  |
|---|---|
| 7" Reel                                   | AUT0  |
| 13" Reel/Unmarked                         | AUT07411 (EIA 0603 and smaller case sizes)<br>AUT07210 (EIA 0805 and larger case sizes) |
| 7" Reel/Unmarked/2 mm pitch <sup>2</sup>  | 3190  |
| 13" Reel/Unmarked/2 mm pitch <sup>2</sup> | 3191  |

<sup>&</sup>lt;sup>1</sup> Reeling tape options (paper or plastic) are dependent on capacitor case size (L" x W") and thickness dimension. See "Chip Thickness/Tape & Reel Packaging Quantities" and "Tape & Reel Packaging Information."

## **Qualification/Certification**

Automotive grade products meet or exceed the requirements outlined by the Automotive Electronics Council. Details regarding test methods and conditions are referenced in document AEC-Q200, Stress Test Qualification for Passive Components. For additional information regarding the Automotive Electronics Council and AEC-Q200, please visit their website at www.aecouncil.com.

## **Environmental Compliance**

Lead (Pb)-free, RoHS, and REACH compliant without exemptions.

<sup>&</sup>lt;sup>2</sup> The 2 mm pitch option allows for double the packaging quantity of capacitors on a given reel size. This option is limited to EIA 0603 (1608 metric) case size devices. For more information regarding 2 mm pitch option see "Tape & Reel Packaging Information."

<sup>&</sup>lt;sup>3</sup> All automotive packaging C-Specs listed exclude the option to laser mark components. Please contact KEMET if you require a laser marked option. For more information see "Capacitor Marking."

<sup>&</sup>lt;sup>3</sup> For additional Information regarding "AUTO" C-Spec options, see "Automotive C-Spec Information."



### **Automotive C-Spec Information**

KEMET automotive grade products meet or exceed the requirements outlined by the Automotive Electronics Council. Details regarding test methods and conditions are referenced in document AEC-Q200, Stress Test Qualification for Passive Components. These products are supported by a Product Change Notification (PCN) and Production Part Approval Process warrant (PPAP).

Automotive products offered through our distribution channel have been assigned an inclusive ordering code C-Spec, "AUTO." This C-Spec was developed in order to better serve small and medium-sized companies that prefer an automotive grade component without the requirement to submit a customer Source Controlled Drawing (SCD) or specification for review by a KEMET engineering specialist. This C-Spec is therefore not intended for use by KEMET OEM automotive customers and are not granted the same "privileges" as other automotive C-Specs. Customer PCN approval and PPAP request levels are limited (see details below.)

#### **Product Change Notification (PCN)**

The KEMET product change notification system is used to communicate primarily the following types of changes:

- Product/process changes that affect product form, fit, function, and/or reliability
- · Changes in manufacturing site
- Product obsolescence

| KEMET Automotive            | Customer Notifica                | tion Due To:  | Days Prior To    |
|-----------------------------|----------------------------------|---------------|------------------|
| C-Spec                      | Process/Product change           | Obsolescence* | Implementation   |
| KEMET assigned <sup>1</sup> | Yes (with approval and sign off) | Yes           | 180 days minimum |
| AUT0                        | Yes (without approval)           | Yes           | 90 days minimum  |

<sup>&</sup>lt;sup>1</sup> KEMET assigned C-Specs require the submittal of a customer SCD or customer specification for review. For additional information contact KEMET.

#### **Production Part Approval Process (PPAP)**

The purpose of the Production Part Approval Process is:

- To ensure that supplier can meet the manufacturability and quality requirements for the purchased parts.
- To provide the evidence that all customer engineering design records and specification requirements are properly understood and fulfilled by the manufacturing organization.
- To demonstrate that the established manufacturing process has the potential to produce the part.

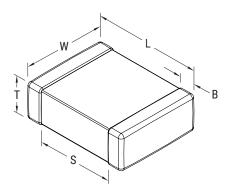
| KEMET Automotive            | 1 | PPAP (Product | Part Approval | Process) Leve |   |
|-----------------------------|---|---------------|---------------|---------------|---|
| C-Spec                      | 1 | 2             | 3             | 4             | 5 |
| KEMET assigned <sup>1</sup> | • | •             | •             | •             | • |
| AUTO                        |   |               | 0             |               |   |

<sup>&</sup>lt;sup>1</sup> KEMET assigned C-Specs require the submittal of a customer SCD or customer specification for review. For additional information contact KEMET.

- Part number specific PPAP available
- Product family PPAP only



## **Dimensions - Millimeters (Inches)**



| EIA Size<br>Code  | Metric Size<br>Code | L<br>Length                   | W<br>Width                    | T<br>Thickness               | B<br>Bandwidth                | S<br>Separation<br>Minimum | Mounting<br>Technique           |
|-------------------|---------------------|-------------------------------|-------------------------------|------------------------------|-------------------------------|----------------------------|---------------------------------|
| 0402              | 1005                | 1.00 (0.040)<br>±0.05 (0.002) | 0.50 (0.020)<br>±0.05 (0.002) |                              | 0.30 (0.012)<br>±0.10 (0.004) | 0.30 (0.012)               | Solder reflow only              |
| 0603¹             | 1608                | 1.60 (0.063)<br>±0.15 (0.006) | 0.80 (0.032)<br>±0.15 (0.006) |                              | 0.35 (0.014)<br>±0.15 (0.006) | 0.70 (0.028)               |                                 |
| 0805 <sup>2</sup> | 2012                | 2.00 (0.079)<br>±0.20 (0.008) | 1.25 (0.049)<br>±0.20 (0.008) |                              | 0.50 (0.02)<br>±0.25 (0.010)  | 0.75 (0.030)               | Solder wave or<br>Solder reflow |
| 1206³             | 3216                | 3.20 (0.126)<br>±0.20 (0.008) | 1.60 (0.063)<br>±0.20 (0.008) | See Table 2 for<br>Thickness | 0.50 (0.02)<br>±0.25 (0.010)  |                            |                                 |
| 12104             | 3225                | 3.20 (0.126)<br>±0.20 (0.008) | 2.50 (0.098)<br>±0.20 (0.008) |                              | 0.50 (0.02)<br>±0.25 (0.010)  | N1/A                       |                                 |
| 1812              | 4532                | 4.50 (0.177)<br>±0.30 (0.012) | 3.20 (0.126)<br>±0.30 (0.012) |                              | 0.60 (0.024)<br>±0.35 (0.014) | N/A                        | Solder reflow only              |
| 2220              | 5650                | 5.70 (0.224)<br>±0.40 (0.016) | 5.00 (0.197)<br>±0.40 (0.016) |                              | 0.60 (0.024)<br>±0.35 (0.014) |                            | ·                               |

<sup>&</sup>lt;sup>1</sup> For capacitance values ≥ 0.56 μF add 0.05 (0.002) to length tolerance dimension.

 $<sup>^{2}</sup>$  For capacitance values 1.0 μF or ≥ 2.7 μF add 0.10 (0.004) to length tolerance dimension.

 $<sup>^3</sup>$  For capacitance value 1.0  $\mu$ F all voltages and 10  $\mu$ F with 25 V add 0.05 (0.002) to length tolerance dimension.

<sup>&</sup>lt;sup>4</sup> For capacitance values  $\ge 4.7 \,\mu\text{F}$  add 0.02 (0.001) to the width tolerance dimension and 0.10 (0.004) to the length tolerance dimension. For capacitance value 22 μF, Length is [L] 3.30 (0.130)  $\pm$  0.40 (0.016) and Width [W] is 2.60 (0.102)  $\pm$  0.30 (0.012).



### **Electrical Parameters/Characteristics**

| Item   | Parameters/Characteristics  |
|--|---|
| Operating Temperature Range  | -55°C to +125°C   |
| Capacitance Change with Reference to +25°C and 0 VDC Applied (TCC) | ±15%  |
| <sup>1</sup> Aging Rate (Maximum % Capacitance Loss/Decade Hour)   | 3.0%  |
| <sup>2</sup> Dielectric Withstanding Voltage (DWV)                 | 250% of rated voltage<br>(5±1 seconds and charge/discharge not exceeding 50 mA)             |
| <sup>3</sup> Dissipation Factor (DF) Maximum Limit at 25°C         | See Dissipation Factor Limit Table  |
| <sup>4</sup> Insulation Resistance (IR) Minimum Limit at 25°C      | See Insulation Resistance Limit Table<br>(Rated voltage applied for 120 ±5 seconds at 25°C) |

<sup>&</sup>lt;sup>1</sup> Regarding Aging Rate: Capacitance measurements (including tolerance) are indexed to a referee time of 1,000 hours.

1 kHz ±50 Hz and 1.0 ±0.2  $V_{rms}$  if capacitance  $\leq$  10  $\mu F$ 

Note: When measuring capacitance it is important to ensure the set voltage level is held constant. The HP4284 and Agilent E4980 have a feature known as Automatic Level Control (ALC). The ALC feature should be switched to "ON."

### **Insulation Resistance Limit Table**

| EIA Case Size | Rated DC Voltage | 1,000 megohm<br>microfarads or 100 GΩ | 500 megohm<br>microfarads or 10 GΩ | 100 megohm<br>microfarads or 10 GΩ |
|---------------|------------------|---------------------------------------|------------------------------------|------------------------------------|
| 0402          | ALL              | < 0.012 µF                            | ≥ 0.012 µF                         | N/A                                |
| 0603          | ≤ 200 V          | < 0.047 µF                            | ≥ 0.047 µf < 0.47 µf               | ≥ 0.47 µf                          |
| 0003          | 250 V            | N/A                                   | N/A                                | ALL                                |
| 0805          | ≤ 200 V          | < 0.15 μF                             | ≥ 0.15 µF < 2.2 µf                 | ≥ 2.2 µf                           |
| 0805          | 250 V            | < .027 μF                             | N/A                                | ≥ .027 µF                          |
| 1206          | ≤ 200 V          | < 0.47 µF                             | ≥ 0.47 µF < 2.2 µf                 | ≥ 2.2 µf                           |
| 1200          | 250 V            | < 0.12 µF                             | N/A                                | ≥ 0.12 µF                          |
| 1210          | ≤ 200 V          | < 0.39 µF                             | ≥ 0.39 µF < 10 µf                  | ≥ 10 µf                            |
| 1210          | 250 V            | < 0.27 μF                             | N/A                                | ≥ 0.27 µF                          |
| 1808          | ALL              | ALL                                   | N/A                                | N/A                                |
| 1812          | ALL              | < 2.2 μF                              | ≥ 2.2 µF                           | N/A                                |
| 1825          | ALL              | ALL                                   | N/A                                | N/A                                |
| 2220          | ALL              | < 10 μF                               | ≥ 10 µF                            | N/A                                |
| 2225          | ALL              | ALL                                   | N/A                                | N/A                                |

<sup>&</sup>lt;sup>2</sup> DWV is the voltage a capacitor can withstand (survive) for a short period of time. It exceeds the nominal and continuous working voltage of the capacitor.

<sup>&</sup>lt;sup>3</sup> Capacitance and dissipation factor (DF) measured under the following conditions:

<sup>120</sup> Hz  $\pm$ 10 Hz and 0.5  $\pm$ 0.1 V  $_{rms}$  if capacitance > 10  $\mu$ F

<sup>&</sup>lt;sup>4</sup> To obtain IR limit, divide M $\Omega$ -μF value by the capacitance and compare to G $\Omega$  limit. Select the lower of the two limits.



### **Post Environmental Limits**

| High '        | Temperature         | Life, Biased | Humidity, Mo                         | oisture Resis        | tance                    |
|---------------|---------------------|--------------|--------------------------------------|----------------------|--------------------------|
| EIA Case Size | Rated<br>DC Voltage | Capacitance  | Dissipation<br>Factor<br>(Maximum %) | Capacitance<br>Shift | Insulation<br>Resistance |
|               | < 16                | All          | 7.5                                  |                      |                          |
| 0402          | 16/25               | All          | 5.0                                  |                      |                          |
|               | > 25                | All          | 3.0                                  |                      |                          |
|               | < 16                |              | 7.5                                  |                      |                          |
| 0603¹         | 16/25               | < 1.0 μF     | 5.0                                  |                      |                          |
| 0003          | > 25                |              | 3.0                                  |                      |                          |
|               | All                 | ≥ 1.0 µF     | 20.0                                 |                      |                          |
|               | < 16                | < 4.7 µF     | 7.5                                  |                      |                          |
|               | < 10                | ≥ 4.7 µF     | 20.0                                 |                      |                          |
| 0805²         | 16                  | < 4.7 μF     | 5.0                                  |                      |                          |
| 0805-         | 10                  | ≥ 4.7 µF     | 20.0                                 |                      |                          |
|               | 25                  | All          | 5.0                                  | ±20%                 | 10% of Initial           |
|               | > 25                | All          | 3.0                                  | 120%                 | limit                    |
|               | < 16                | All          | 7.5                                  |                      |                          |
| 1206³         | 16/25               | All          | 5.0                                  |                      |                          |
|               | > 25                | All          | 3.0                                  |                      |                          |
|               | < 16                | All          | 7.5                                  |                      |                          |
|               | 16                  | All          | 5.0                                  |                      |                          |
| 1210          | 0.5                 | < 10 µF      | 5.0                                  |                      |                          |
|               | 25                  | ≥ 10 µF      | 20.0                                 |                      |                          |
|               | > 25                | All          | 3.0                                  |                      |                          |
| _             | < 16                | All          | 7.5                                  |                      |                          |
| 1808 - 2225   | 16/25               | All          | 5.0                                  |                      |                          |
|               | > 25                | All          | 3.0                                  |                      |                          |

<sup>&</sup>lt;sup>1</sup> For Capacitance values 0.22uF (16 and 25 Volts) DF is 7.5%.

 $<sup>^2</sup>$  For Capacitance values 2.2  $\mu F$  (6.3, 10, and 16 Volts) and 4.7  $\mu F$  (25 Volts) DF is 20%

 $<sup>^3</sup>$  For Capacitance values 4.7 and 10  $\mu$ F (All Voltages) and 2.2 $\mu$ F (25 and 50 Volts) DF is 20%.



## **Dissipation Factor (DF) Limits Table**

| EIA Case Size | Rated DC<br>Voltage | Capacitance | Dissipation<br>Factor<br>(Maximum %) |
|---------------|---------------------|-------------|--------------------------------------|
|               | < 16                |             | 5.0                                  |
| 0402          | 16/25               | All         | 3.5                                  |
|               | > 25                |             | 2.5                                  |
|               | < 16                |             | 5.0                                  |
| 0603¹         | 16/25               | < 1.0 μF    | 3.5                                  |
| 0003          | > 25                |             | 2.5                                  |
|               | All                 | ≥ 1.0 µF    | 10.0                                 |
|               | < 16                | < 4.7 μF    | 5.0                                  |
|               | <b>\ 10</b>         | ≥ 4.7 µF    | 10.0                                 |
| 0805²         | 16                  | < 4.7 μF    | 3.5                                  |
| 0005-         | 10                  | ≥ 4.7 µF    | 10.0                                 |
|               | 25                  | All         | 3.5                                  |
|               | > 25                | All         | 2.5                                  |
|               | < 16                | All         | 5.0                                  |
| 1206³         | 16/25               | All         | 3.5                                  |
|               | > 25                | All         | 2.5                                  |
|               | < 16                | All         | 5.0                                  |
|               | 16                  | All         | 3.5                                  |
| 1210          | 0.5                 | < 10 µF     | 3.5                                  |
|               | 25                  | ≥ 10 µF     | 10.0                                 |
|               | > 25                | All         | 2.5                                  |
|               | < 16                |             | 5.0                                  |
| 1808 - 2225   | 16/25               | All         | 3.5                                  |
|               | > 25                |             | 2.5                                  |

<sup>&</sup>lt;sup>1</sup> For Capacitance values 0.22uF (16 and 25 Volts) DF is 5%.

 $<sup>^2</sup>$  For Capacitance values 2.2 $\mu$ F (6.3, 10, and 16 Volts) and 4.7 $\mu$ F (25 Volts) DF is 10%.

 $<sup>^3</sup>$  For Capacitance values 4.7 and 10  $\mu$ F (All Voltages) and 2.2 $\mu$ F (25 and 50 Volts) DF is 10%.



## Table 1A - Capacitance Range/Selection Waterfall (0402 - 1206 Case Sizes)

|                        |             |                                |     | e S<br>erio | ize<br>es |          | C                           | )40      | 2C       |          |          |          | (        | C06      | 030      | C        |          |          |          |          | (        | 08        | 05       | C        |          |          |          |          |          | C12      | 06       | C        |          |          |
|------------------------|-------------|--------------------------------|-----|-------------|-----------|----------|-----------------------------|----------|----------|----------|----------|----------|----------|----------|----------|----------|----------|----------|----------|----------|----------|-----------|----------|----------|----------|----------|----------|----------|----------|----------|----------|----------|----------|----------|
| Canasitanas            | Сар         | H                              |     | age C       |           | 9        | 8                           | 4        | 3        | 5        | 9        | 8        | 4        | 3        | 5        | 1        | 2        | Α        | 9        | 8        | 4        | 3         | 5        | 1        | 2        | Α        | 9        | 8        | 4        | 3        | 5        | 1        | 2        | Α        |
| Capacitance            | Code        | Ra                             |     | d Vol       | -         | 6.3      | 2                           | 91       | 25       | 20       | 6.3      | 10       | 92       | 25       | 20       | 100      | 200      | 250      | 6.3      | 10       | 92       | 25        | 20       | 100      | 200      | 250      | 6.3      | 2        | 16       | 25       | 20       | 100      | 200      | 250      |
|                        |             |                                |     | acita       |           |          |                             |          | Pr       | odu      | et Av    | aila     | bilit    | v an     | d Ch     | ip Tl    | nick     | ness     | Coc      | des -    | - Se     | e Tal     | ble 2    | for      | Chip     | Thi      | ckn      | ess I    | Dime     | nsio     | ns       |          |          |          |
| 10 - 91 pF*            | 100 - 910*  | J                              | 101 | leran<br>K  | M         | ВВ       | ВВ                          | ВВ       | ВВ       | BB       | CF       |          | DN       |          | DN       | DN        |          |          | DN       |          | EB       |          |
| 100 - 150 pF**         | 101 - 151** | J                              | ч   | K           | М         | ВВ       | ВВ                          | ВВ       | ВВ       | ВВ       | CF       |          | DN       | DN       | DN       | DN        | DN       | DN       | DN       |          | EB       |          |
| 180 - 820 pF**         | 181 - 820** | J                              |     | K           | M         | BB       | BB                          | BB       | BB       | BB       | CF       |          | DN       | DN       | DN       | DN        | DN       | DN       | DN       | DN       | EB       |          |
| 1,000 pF<br>1,200 pF   | 102<br>122  | J<br>J                         |     | K<br>K      | M<br>M    | BB<br>BB | BB<br>BB                    | BB<br>BB | BB<br>BB | BB<br>BB | CF<br>CF | DN<br>DN | DN<br>DN | DN<br>DN | DN<br>DN  | DN<br>DN | DN<br>DN | DN<br>DN | DN<br>DN | EB<br>EB |
| 1,500 pF               | 152         | J                              |     | K           | M         | ВВ       | BB                          | BB       | BB       | BB       | CF       | DN       | DN       | DN       | DN        | DN       | DN       | DN       | DN       | EB       |
| 1,800 pF               | 182         | Ĵ                              |     | K           | M         | ВВ       | BB                          | BB       | BB       | BB       | CF       | DN       | DN       | DN       | DN        | DN       | DN       | DN       | DN       | EB       |
| 2,200 pF               | 222         | Ĵ                              |     | K           | М         | BB       | BB                          | BB       | BB       | BB       | CF       | DN       | DN       | DN       | DN        | DN       | DN       | DN       | DN       | EB       |
| 2,700 pF               | 272         | J                              |     | K           | М         | ВВ       | ВВ                          | ВВ       | ВВ       | ВВ       | CF       | DN       | DN       | DN       | DN        | DN       | DN       | DN       | DN       | EB       |
| 3,300 pF               | 332         | J                              |     | K           | М         | ВВ       | ВВ                          | ВВ       | BB       | ВВ       | CF       | DN       | DN       | DN       | DN        | DN       | DN       | DN       | DN       | EB       |
| 3,900 pF               | 392         | J                              |     | K           | М         | ВВ       | ВВ                          | ВВ       | BB       | BB       | CF       | DN       | DN       | DN       | DN        | DN       | DN       | DN       | DN       | EB       |
| 4,700 pF               | 472         | J                              |     | K           | М         | ВВ       | ВВ                          | ВВ       | ВВ       | ВВ       | CF       | DN       | DN       | DN       | DN        | DN       | DN       | DN       | DN       | EB       |
| 5,600 pF               | 562         | J                              |     | K           | М         | BB       | BB                          | BB       | BB       | BB       | CF       | DN       | DN       | DN       | DN        | DN       | DN       | DN       | DN       | EB       |
| 6,800 pF               | 682         | J                              |     | K           | M         | BB       | BB                          | BB       | BB       | BB       | CF       | DN       | DN       | DN       | DN        | DN       | DN       | DN       | DN       | EB       |
| 8,200 pF               | 822         | J                              |     | K           | M         | BB       | BB                          | BB       | BB       | BB       | CF       | DN       | DN       | DN       | DN        | DN       | DN       | DN       | DN       | EB       |
| 10,000 pF<br>12,000 pF | 103         | IJ                             |     | K           | M         | BB       | BB                          | BB       | BB<br>BB | BB<br>BB | CF<br>CF | CF<br>CF | CF<br>CF | CF<br>CF | CF<br>CF | CF<br>CF | CF       | CF       | DN       | DN       | DN       | DN        | DN       | DN       | DN       | DN       | EB       | EB       | EB<br>EB | EB       | EB       | EB       | EB       | EB<br>EB |
| 12,000 pF<br>15,000 pF | 123<br>153  | J                              |     | K<br>K      | M         | BB<br>BB | BB<br>BB                    | BB<br>BB | BB       | BB       | CF       | CF       | CF       | CF       | CF       | CF       |          |          | DN       | DN<br>DN | DN<br>DN | DN<br>DN  | DN<br>DN | DN<br>DP | DN<br>DN | DN<br>DN | EB<br>EB | EB<br>EB | EB       | EB<br>EB | EB<br>EB | EB<br>EB | EB<br>EB | EB       |
| 18,000 pF              | 183         | J                              |     | K           | M         | ВВ       | ВВ                          | BB       | BB       | BB       | CF       | CF       | CF       | CF       | CF       | CF       |          |          | DN       | DN       | DN       | DN        | DN       | DP       | DN       | DN       | EB       |
| 22,000 pF              | 223         | J                              |     | K           | M         | BB       | BB                          | BB       | BB       | BB       | CF       | CF       | CF       | CF       | CF       | CF       |          |          | DN       | DN       | DN       | DN        | DN       | DP       | DN       | DN       | EB       |
| 27,000 pF              | 273         | J                              | _   | K           | M         | BB       | BB                          | BB       | BB       |          | CF       | CF       | CF       | CF       | CF       | CF       |          |          | DN       | DN       | DN       | DN        | DN       | DP       | DE       | DG       | EB       |
| 33,000 pF              | 333         | J                              |     | K           | М         | ВВ       | BB                          | BB       | BB       |          | CF       | CF       | CF       | CF       | CF       | CF       |          |          | DN       | DN       | DN       | DN        | DN       | DP       | DE       | DG       | EB       |
| 39,000 pF              | 393         | J                              |     | K           | М         | ВВ       | ВВ                          | ВВ       | ВВ       |          | CF       | CF       | CF       | CF       | CF       | CF       |          |          | DN       | DN       | DN       | DN        | DN       | DP       | DE       | DG       | EB       | EB       | EB       | EB       | EB       | EC       | EB       | EB       |
| 47,000 pF              | 473         | J                              |     | K           | М         | ВВ       | ВВ                          | ВВ       | ВВ       |          | CF       | CF       | CF       | CF       | CF       | CF       |          |          | DN       | DN       | DN       | DN        | DN       | DE       | DG       | DG       | EB       | EB       | EB       | EB       | EB       | EC       | ED       | ED       |
| 56,000 pF              | 563         | J                              |     | K           | М         | ВВ       | BB                          | BB       |          |          | CF       | CF       | CF       | CF       | CF       |          |          |          | DP       | DP       | DP       | DP        | DP       | DE       | DG       | DG       | EB       | EB       | EB       | EB       | EB       | EB       | ED       | ED       |
| 68,000 pF              | 683         | J                              | 1   | K           | М         | ВВ       | BB                          | BB       |          |          | CF       | CF       | CF       | CF       | CF       |          |          |          | DP       | DP       | DP       | DP        | DP       | DE       | DG       | DG       | EB       | EB       | EB       | EB       | EB       | EB       | ED       | ED       |
| 82,000 pF              | 823         | J                              |     | K           | М         | BB       | BB                          | BB       |          |          | CF       | CF       | CF       | CF       | CF       |          |          |          | DP       | DP       | DP       | DP        | DP       | DE       |          |          | EB       | EB       | EB       | EB       | EB       | EB       | ED       | ED       |
| 0.10 μF                | 104         | J                              |     | K           | M         | BB       | BB                          | BB       |          |          | CF       | CF       | CF       | CF       | CF       |          |          |          | DN       | DN       | DN       | DN        | DN       | DE       |          |          | EB       | EB       | EB       | EB       | EB       | EB       | EM       | EM       |
| 0.12 μF                | 124         | IJ                             |     | K           | M         | l        |                             |          |          |          | CF       | CF       | CF       | CF       | CF       |          |          |          | DN       | DN       | DN       | DN        | DP       | DG       |          |          | EC       | EC       | EC       | EC       | EC       | EC       | EG       | EM       |
| 0.15 μF                | 154         | J                              | _   | K           | M         |          |                             |          |          |          | CF       | CF       | CF       | CF       | CF       |          |          |          | DN       | DN       | DN       | DN        | DP       | DG       |          |          | EC       | EC       | EC       | EC       | EC       | EC       | EG       | EG       |
| 0.18 μF<br>0.22 μF     | 184<br>224  | J                              |     | K<br>K      | M<br>M    |          |                             |          |          |          | CF<br>CF | CF<br>CF | CF<br>CF | CF<br>CF |          |          |          |          | DN       | DN<br>DN | DN<br>DN | DN<br>DN  | DP<br>DP | DG<br>DG |          |          | EC       | EC<br>EC | EC<br>EC | EC<br>EC | EC<br>EC | EC<br>EC | EM<br>EG | EM<br>EG |
| 0.22 μF<br>0.27 μF     | 274         | J                              |     | K           | M         |          |                             |          |          |          | CF       | CF       | CF       | CF       |          |          |          |          | DP       | DP       | DP       | DP        | DP       | טט       |          |          | EB       | EB       | EB       | EB       | EC       | EM       | EG       | EG       |
| 0.27 μF                | 334         | J                              |     | K           | M         |          |                             |          |          |          | CF       | CF       | CF       |          |          |          |          |          | DP       | DP       | DP       | DP        | DP       |          |          |          | EB       | EB       | EB       | EB       | EC       | EG       |          |          |
| 0.33 μF                | 394         | J                              |     | K           | M         |          |                             |          |          |          | CF       | CF       | CF       |          |          |          |          |          | DG       | DG       | DG       | DG        | DE       |          |          |          | EB       | EB       | EB       | EB       | EC       | EG       |          |          |
| 0.47 μF                | 474         | Ĵ                              |     | K           | M         |          |                             |          |          |          | CF       | CF       | CF       |          |          |          |          |          | DP       | DP       | DP       | DP        | DE       |          |          |          | EC       | EC       | EC       | EC       | EC       | EG       |          |          |
| 0.56 μF                | 564         | Ĵ                              |     | K           | М         | l        |                             |          |          |          |          |          |          |          |          |          |          |          | DP       | DP       | DP       | DG        | DH       |          |          |          | ED       | ED       | ED       | ED       | EC       | EM       |          |          |
| 0.68 μF                | 684         | J                              |     | K           | М         |          |                             |          |          |          | ĺ        |          |          |          |          |          |          |          | DP       | DP       | DP       | DG        | DH       |          |          |          | EE       | EE       | EE       | EE       | ED       | EM       |          |          |
| 0.82 μF                | 824         | J                              |     | K           | М         |          |                             |          |          |          |          |          |          |          |          |          |          |          | DP       | DP       | DP       | DG        |          |          |          |          | EF       | EF       | EF       | EF       | ED       | EH       |          |          |
| 1.0 μF                 | 105         | J                              | _   | K           | М         |          |                             |          |          |          | CJ¹      | CJ1      | CJ1      |          |          |          |          |          |          | DP       |          | DG        |          |          |          |          | EF       | EF       | EF       |          | ED       | EH       |          |          |
| 1.2 μF                 | 125         | J                              |     | K           | М         |          |                             |          |          |          |          |          |          |          |          |          |          |          |          | DE       |          |           |          |          |          |          | ED       |          | ED       |          | EH       |          |          |          |
| 1.5 μF                 | 155         | J                              |     | K           | М         |          |                             |          |          |          |          |          |          |          |          |          |          |          |          | DG       |          |           |          |          |          |          | EF       |          | EF       |          | EH       |          |          |          |
| 1.8 µF                 | 185         | J                              |     | K           | M         |          |                             |          |          |          |          |          |          |          |          |          |          |          |          | DG       |          |           |          |          |          |          | ED       |          | ED       | EF       |          |          |          |          |
| 2.2 μF                 | 225         | J                              |     | K           | M         |          |                             |          |          |          |          |          |          |          |          |          |          |          | DG       | DG       | DG       |           |          |          |          |          | EH       |          |          | EH       | ΕH       |          |          |          |
| 2.7 µF                 | 275<br>335  | J                              |     | K<br>K      | M         |          |                             |          |          |          |          |          |          |          |          |          |          |          |          |          |          |           |          |          |          |          | EN<br>ED |          | EN<br>ED |          |          |          |          |          |
| 3.3 μF<br>3.9 μF       | 395         | J                              |     | K           | M         |          |                             |          |          |          |          |          |          |          |          |          |          |          |          |          |          |           |          |          |          |          | EF       |          | EF       |          |          |          |          |          |
| σ.5 μι                 | - 070       | 1                              | ite | d Vol       | tage      | 6.3      | 6.3<br>10<br>16<br>16<br>50 |          |          |          |          | 10       | 92       | 25       | 20       | 100      | 200      | 250      | 6.3      | 9        | 91       | 25        | 22       | 100      | 200      | 250      | 6.3      | 2        | 91       | 25       | 20       | 100      | 200      | 250      |
| Capacitance            | Can Code    | V                              |     | VDC)        |           | 9        | 8                           | 4        | 3        | 5        | 9        | 8        | 4        | 3        | 5        | 1        | 2        | 7<br>A   | 9        | 8        | 4        | 3         | 5        | 1        | 2        | 7<br>A   | 9        | 8        | 4        | 3        | 5        | 1        | 2        | 7<br>A   |
| Japacitance            | Jap Code    | ap Code Voltage Code Case Size |     |             | <u> </u>  |          | 0402                        |          |          | ,        |          | 7        |          | 03C      |          |          | _^       | <u> </u> |          |          |          | 3<br>805C |          |          | _^       | Ť        |          | _        | C12      |          |          |          | _^       |          |
|                        |             |                                | /S  | erie        | S         |          |                             |          |          |          |          |          |          |          |          |          |          |          |          |          |          |           |          |          |          |          |          |          |          | U 12     |          |          |          |          |

<sup>\*</sup>Capacitance range includes E24 decade values only (i.e., 10, 11, 12, 13, 15, 16, 18, 20, 22, 24, 27, 30, 33, 36, 39, 43, 47, 51, 56, 62, 68, 75, 82, and 91.)

<sup>\*\*</sup>Capacitance range includes E12 decade values only. (i.e., 10, 12, 15, 18, 22, 27, 33, 39, 47, 56, 68, and 82.)  $xx^1$  Available only in K and M tolerances.



## Table 1A - Capacitance Range/Selection Waterfall (0402 - 1206 Case Sizes) cont.

|             |          |                      |             | Size          |     | CO | )40  | 2C |     |       |      | (     | C06  | 03   | C     |      |      |     |       | (    | C08   | 050  | C   |      |     |      |       | (   | C12  | 060 | ;   |     |     |
|-------------|----------|----------------------|-------------|---------------|-----|----|------|----|-----|-------|------|-------|------|------|-------|------|------|-----|-------|------|-------|------|-----|------|-----|------|-------|-----|------|-----|-----|-----|-----|
| Capacitance | Cap      | Volt                 | tago        | Code          | 9   | 8  | 4    | 3  | 5   | 9     | 8    | 4     | 3    | 5    | 1     | 2    | Α    | 9   | 8     | 4    | 3     | 5    | 1   | 2    | A   | 9    | 8     | 4   | 3    | 5   | 1   | 2   | Α   |
| Capacitance | Code     |                      | ed V<br>(VD | oltage<br>C)  | 6.3 | 10 | 16   | 25 | 20  | 6.3   | 10   | 16    | 25   | 20   | 100   | 200  | 250  | 6.3 | 10    | 91   | 25    | 20   | 100 | 200  | 250 | 6.3  | 10    | 16  | 25   | 20  | 100 | 200 | 250 |
|             |          |                      |             | tance<br>ance |     |    |      | Pr | odu | ct Av | aila | bilit | y an | d Ch | ip Tl | nick | ness | Coc | les - | - Se | e Tal | le 2 | for | Chip | Thi | ckne | ess D | ime | nsio | ns  |     |     |     |
| 4.7 μF      | 475      | J                    | К           |               |     |    |      |    |     |       |      |       |      |      |       |      |      | DG  | DG    | DG   | DH    |      |     |      |     | EF   | EH    |     | EH   | EH  |     |     |     |
| 5.6 μF      | 565      | J                    | K           |               |     |    |      |    |     |       |      |       |      |      |       |      |      |     |       |      |       |      |     |      |     | EH   | EH    |     |      |     |     |     |     |
| 6.8 μF      | 685      | J                    | K           | _             |     |    |      |    |     |       |      |       |      |      |       |      |      |     |       |      |       |      |     |      |     | EH   | EH    | EH  |      |     |     |     |     |
| 8.2 μF      | 825      | J                    | K           |               |     |    |      |    |     |       |      |       |      |      |       |      |      |     |       |      |       |      |     |      |     | EH   | EH    | EH  |      |     |     |     |     |
| 10 μF       | 106      | J                    | K           | .   M         |     |    |      |    |     |       |      |       |      |      |       |      |      | DH  | DH    |      |       |      |     |      |     | EH   | EH    | EH  | EH   |     |     |     |     |
|             |          |                      | ed V<br>(VD | oltage<br>C)  | 6.3 | 2  | 16   | 25 | 20  | 6.3   | 10   | 16    | 25   | 20   | 100   | 200  | 250  | 6.3 | 10    | 9    | 25    | 20   | 100 | 200  | 250 | 6.3  | 2     | 16  | 25   | 20  | 100 | 200 | 250 |
| Capacitance | Cap Code | Volt                 | tago        | Code          | 9   | 8  | 4    | 3  | 5   | 9     | 8    | 4     | 3    | 5    | 1     | 2    | A    | 9   | 8     | 4    | 3     | 5    | 1   | 2    | A   | 9    | 8     | 4   | 3    | 5   | 1   | 2   | A   |
|             |          | Case Size<br>/Series |             |               |     | С  | 0402 | 2C |     |       |      |       | C06  | 03C  |       |      |      |     |       |      | C08   | 05C  |     |      |     |      |       |     | C12  | 06C |     |     |     |

<sup>\*</sup>Capacitance range Includes E24 decade values only. (i.e., 10, 11, 12, 13, 15, 16, 18, 20, 22, 24, 27, 30, 33, 36, 39, 43, 47, 51, 56, 62, 68, 75, 82 and 91)

Table 1B - Capacitance Range/Selection Waterfall (1210 - 2220 Case Sizes)

|                |             |      | se S<br>Serie  |      |     |    |    | C12  | 100   | ;     |       |       | C'   | 1808 | BC   |      | C     | 181: | 2C   |       |       | C18   | 250   | ;   |      | C    | 222  | OC  |     |
|----------------|-------------|------|----------------|------|-----|----|----|------|-------|-------|-------|-------|------|------|------|------|-------|------|------|-------|-------|-------|-------|-----|------|------|------|-----|-----|
| Capacitance    | Cap         | Volt | age C          | Code | 9   | 8  | 4  | 3    | 5     | 1     | 2     | A     | 5    | 1    | 2    | 3    | 5     | 1    | 2    | A     | 5     | 1     | 2     | Α   | 3    | 5    | 1    | 2   | Α   |
| Capacitance    | Code        |      | d Vol          |      | 6.3 | 10 | 91 | 25   | 20    | 100   | 200   | 250   | 20   | 100  | 200  | 25   | 20    | 100  | 200  | 250   | 20    | 100   | 200   | 250 | 25   | 20   | 100  | 200 | 250 |
|                |             |      | acita<br>Ieran |      |     |    | Р  | rodu | ct Av | ailab | ility | and ( | Chip | Thic | knes | s Co | des - | See  | Tabl | e 2 f | or Ch | ip Tl | hickn | ess | Dime | nsio | 18   |     |     |
| 10 - 91 pF*    | 100 - 910*  | J    | K              | М    | FB  | FB | FB | FB   | FB    | FB    | FB    |       |      |      |      |      |       |      |      |       |       |       |       |     |      |      |      |     |     |
| 100 - 270 pF** | 101 - 271** | J    | K              | M    | FB  | FB | FB | FB   | FB    | FB    | FB    |       |      |      |      |      |       |      |      |       |       |       |       |     |      |      |      |     |     |
| 330 pF         | 331         | J    | K              | M    | FB  | FB | FB | FB   | FB    | FB    | FB    |       | LF   | LF   | LF   |      |       |      |      |       |       |       |       |     |      |      |      |     |     |
| 390 pF         | 391         | J    | K              | M    | FB  | FB | FB | FB   | FB    | FB    | FB    |       | LF   | LF   | LF   |      |       |      |      |       |       |       |       |     |      |      |      |     |     |
| 470 - 820 pF** | 471 - 821** | J    | K              | M    | FB  | FB | FB | FB   | FB    | FB    | FB    |       | LF   | LF   | LF   | GB   | GB    | GB   | GB   |       |       |       |       |     |      |      |      |     |     |
| 1,000 pF       | 102         | J    | K              | М    | FB  | FB | FB | FB   | FB    | FB    | FB    |       | LF   | LF   | LF   | GB   | GB    | GB   | GB   |       |       |       |       |     |      |      |      |     |     |
| 1,200 pF       | 122         | J    | K              | M    | FB  | FB | FB | FB   | FB    | FB    | FB    |       | LF   | LF   | LF   | GB   | GB    | GB   | GB   |       |       |       |       |     | l    |      |      |     |     |
| 1,500 pF       | 152         | J    | K              | М    | FB  | FB | FB | FB   | FB    | FB    | FE    |       | LF   | LF   | LF   | GB   | GB    | GB   | GB   |       | İ     |       |       |     | İ    |      |      |     |     |
| 1,800 pF       | 182         | J    | K              | М    | FB  | FB | FB | FB   | FB    | FB    | FE    |       | LF   | LF   | LF   | GB   | GB    | GB   | GB   |       | İ     |       |       |     | İ    |      |      |     |     |
| 2,200 pF       | 222         | J    | K              | М    | FB  | FB | FB | FB   | FB    | FB    | FB    | FB    | LF   | LF   | LF   | GB   | GB    | GB   | GB   |       | İ     |       |       |     | İ    |      |      |     |     |
| 2,700 pF       | 272         | J    | K              | М    | FB  | FB | FB | FB   | FB    | FB    | FB    | FB    | LF   | LF   | LF   | GB   | GB    | GB   | GB   |       |       |       |       |     | İ    |      |      |     |     |
| 3,300 pF       | 332         | J    | K              | М    | FB  | FB | FB | FB   | FB    | FB    | FB    | FB    | LF   | LF   |      | GB   | GB    | GB   | GB   |       | l     |       |       |     | l    |      |      |     |     |
| 3,900 pF       | 392         | J    | K              | М    | FB  | FB | FB | FB   | FB    | FB    | FB    | FB    | LF   | LF   |      | GB   | GB    | GB   | GB   |       | İ     |       |       |     | İ    |      |      |     |     |
| 4,700 pF       | 472         | J    | K              | М    | FB  | FB | FB | FB   | FB    | FB    | FB    | FB    | LD   | LD   |      | GB   | GB    | GB   | GD   |       |       |       |       |     | İ    |      |      |     |     |
| 5,600 pF       | 562         | J    | K              | М    | FB  | FB | FB | FB   | FB    | FB    | FB    | FB    | LD   | LD   |      | GB   | GB    | GB   | GH   |       |       |       |       |     | İ    |      |      |     |     |
| 6,800 pF       | 682         | J    | К              | М    | FB  | FB | FB | FB   | FB    | FB    | FB    | FB    | LD   | LD   |      | GB   | GB    | GB   | GB   | GB    |       |       |       |     | П    | JE   | JE   |     |     |
| 8,200 pF       | 822         | J    | K              | М    | FB  | FB | FB | FB   | FB    | FB    | FB    | FB    | LD   | LD   |      | GB   | GB    | GB   | GB   | GB    | l     |       |       |     | l    | JE   | JE   |     |     |
| 10,000 pF      | 103         | J    | K              | М    | FB  | FB | FB | FB   | FB    | FB    | FB    | FB    | LD   | LD   |      | GB   | GB    | GB   | GB   | GB    | l     |       |       |     | l    | JE   | JE   |     |     |
| 12,000 pF      | 123         | J    | K              | М    | FB  | FB | FB | FB   | FB    | FB    | FB    | FB    | LD   | LD   |      | GB   | GB    | GB   | GB   | GB    | l     |       |       |     | l    | JE   | JE   |     |     |
| 15,000 pF      | 153         | J    | K              | М    | FB  | FB | FB | FB   | FB    | FB    | FB    | FB    | LD   | LD   |      | GB   | GB    | GB   | GB   | GB    | ĺ     |       |       |     | İ    | JE   | JE   |     |     |
|                |             |      | d Vol          |      | 6.3 | 10 | 16 | 25   | 20    | 100   | 200   | 250   | 20   | 100  | 200  | 25   | 20    | 100  | 200  | 250   | 20    | 100   | 200   | 250 | 25   | 20   | 100  | 200 | 250 |
| Capacitance    | Cap Code    | Volt | age C          | Code | 9   | 8  | 4  | 3    | 5     | 1     | 2     | Α     | 5    | 1    | 2    | 3    | 5     | 1    | 2    | A     | 5     | 1     | 2     | Α   | 3    | 5    | 1    | 2   | Α   |
|                |             |      | se S<br>Serie  |      |     |    |    | C12  | 10C   |       |       |       | С    | 1808 | C    |      | C     | 1812 | C.   |       |       | C18   | 25C   |     |      | С    | 2220 | C   |     |

<sup>\*</sup>Capacitance range Includes E24 decade values only. (i.e., 10, 11, 12, 13, 15, 16, 18, 20, 22, 24, 27, 30, 33, 36, 39, 43, 47, 51, 56, 62, 68, 75, 82 and 91)

<sup>\*\*</sup>Capacitance range Includes E12 decade values only. (i.e., 10, 12, 15, 18, 22, 27, 33, 39, 47, 56, 68 and 82)  $xx^1$  Available only in K andM tolerance.

<sup>\*\*</sup>Capacitance range Includes E12 decade values only. (i.e., 10, 12, 15, 18, 22, 27, 33, 39, 47, 56, 68 and 82)



## Table 1B - Capacitance Range/Selection Waterfall (1210 - 2220 Case Sizes) cont.

|                 |          |      | se S<br>Serie  |          |     |    |    | C12  | 100   | ;     |       |        | C.   | 180       | BC          |      | C1    | 1812 | 2C          |        |       | C18        | 250   | ;      |          | C     | 222  | OC  |     |
|-----------------|----------|------|----------------|----------|-----|----|----|------|-------|-------|-------|--------|------|-----------|-------------|------|-------|------|-------------|--------|-------|------------|-------|--------|----------|-------|------|-----|-----|
| Capacitance     | Cap      | Volt | age C          | Code     | 9   | 8  | 4  | 3    | 5     | 1     | 2     | Α      | 5    | 1         | 2           | 3    | 5     | 1    | 2           | A      | 5     | 1          | 2     | A      | 3        | 5     | 1    | 2   | Α   |
| Capacitance     | Code     |      | d Vol<br>(VDC) | )        | 6.3 | 10 | 9  | 52   | <br>  | 9     | 700   | 52 220 | S S  | 2<br>This | 007<br>knes | 22   | 20    | 9    | 700<br>140T | 520    | 8     | ے<br>ات تا | 700   | 250    | 52<br>22 | 20    | 100  | 200 | 250 |
|                 |          | To   | leran          | ce       |     |    |    | roau | Ct Av | allal | ility | and    | Cnip | I NIC     | Knes        | S CO | ies - |      | Tabi        | e 2 10 | or Cn | 11p 11     | nicki | iess i | Jime     | nsioi | ns   |     |     |
| 18,000 pF       | 183      | J    | K              | M        | FB  | FB | FB | FB   | FB    | FB    | FB    | FB     | LD   | LD        |             | GB   | GB    | GB   | GB          | GB     |       |            |       |        |          | JE    | JE   |     |     |
| 22,000 pF       | 223      | J    | K              | M        | FB  | FB | FB | FB   | FB    | FB    | FB    | FB     | LD   | LD        |             | GB   | GB    | GB   | GB          | GB     |       | HB         | НВ    | НВ     |          | JE    | JE   |     |     |
| 27,000 pF       | 273      | J    | K              | M        | FB  | FB | FB | FB   | FB    | FB    | FB    | FB     | LD   | LD        |             | GB   | GB    | GB   | GB          | GB     |       | НВ         | НВ    | НВ     |          | JE    | JE   |     |     |
| 33,000 pF       | 333      | J    | K              | M        | FB  | FB | FB | FB   | FB    | FB    | FB    | FB     | LD   | LD        |             | GB   | GB    | GB   | GB          | GB     | l     | HB         | НВ    | HB     |          | JB    | JB   |     |     |
| 39,000 pF       | 393      | J    | K              | M        | FB  | FB | FB | FB   | FB    | FB    | FB    | FB     | LD   | LD        |             | GB   | GB    | GB   | GB          | GB     |       | HB         | НВ    | НВ     |          | JB    | JB   |     |     |
| 47,000 pF       | 473      | J    | K              | М        | FB  | FB | FB | FB   | FB    | FB    | FB    | FB     | LD   | LD        |             | GB   | GB    | GB   | GB          | GB     |       | НВ         | НВ    | НВ     |          | JB    | JB   |     |     |
| 56,000 pF       | 563      | J    | K              | М        | FB  | FB | FB | FB   | FB    | FB    | FC    | FC     | LD   | LD        |             | GB   | GB    | GB   | GB          | GB     |       | НВ         | НВ    | НВ     | l        | JB    | JB   |     |     |
| 68,000 pF       | 683      | J    | K              | М        | FB  | FB | FB | FB   | FB    | FB    | FC    | FC     | LD   |           |             | GB   | GB    | GB   | GB          | GB     |       | НВ         | НВ    | НВ     | l        | JB    | JB   |     |     |
| 82,000 pF       | 823      | J    | K              | М        | FB  | FB | FB | FB   | FB    | FC    | FF    | FF     | LD   |           |             | GB   | GB    | GB   | GB          | GB     | [     | НВ         | НВ    | НВ     |          | JB    | JC   | JC  | JC  |
| 0.10 μF         | 104      | J    | K              | М        | FB  | FB | FB | FB   | FB    | FD    | FG    | FG     | LD   |           |             | GB   | GB    | GB   | GB          | GB     |       | НВ         | НВ    | НВ     |          | JB    | JC   | JC  | JC  |
| 0.12 μF         | 124      | J    | K              | M        | FB  | FB | FB | FB   | FB    | FD    | FH    | FH     | LD   |           |             | GB   | GB    | GB   | GB          | GB     | l     | HB         | НВ    | НВ     |          | JB    | JC   | JC  | JC  |
| 0.15 μF         | 154      | J    | K              | M        | FC  | FC | FC | FC   | FC    | FD    | FM    | FM     | LD   |           |             | GB   | GB    | GB   | GE          | GE     |       | НВ         | НВ    | НВ     |          | JB    | JC   | JC  | JC  |
| 0.18 μF         | 184      | J    | K              | M        | FC  | FC | FC | FC   | FC    | FD    | FK    | FK     | LD   |           |             | GB   | GB    | GB   | GG          | GG     | l     | НВ         | НВ    | НВ     |          | JB    | JC   | JC  | JC  |
| 0.22 μF         | 224      | J    | K              | М        | FC  | FC | FC | FC   | FC    | FD    | FK    | FK     |      |           |             | GB   | GB    | GB   | GG          | GG     | İ     | НВ         | НВ    | НВ     |          | JB    | JC   | JC  | JC  |
| 0.27 µF         | 274      | J    | K              | M        | FC  | FC | FC | FC   | FC    | FD    | FP    | FP     |      |           |             | GB   | GB    | GG   | GG          | GG     | İ     | НВ         | НВ    | НВ     | l        | JC    | JC   | JC  | JC  |
| 0.33 μF         | 334      | J    | K              | М        | FD  | FD | FD | FD   | FD    | FD    | FM    | FM     |      |           |             | GB   | GB    | GG   | GG          | GG     |       | НВ         | НВ    | НВ     |          | JC    | JC   | JC  | JC  |
| 0.39 µF         | 394      | J    | K              | М        | FD  | FD | FD | FD   | FD    | FD    | FK    | FK     | İ    |           |             | GB   | GB    | GG   | GG          | GG     | İ     | HD         | HD    | HD     | İ        | JC    | JC   | JC  | JC  |
| 0.47 µF         | 474      | J    | K              | М        | FD  | FD | FD | FD   | FD    | FD    | FS    | FS     |      |           |             | GB   | GB    | GG   | GJ          | GJ     | İ     | HD         | HD    | HD     | İ        | JC    | JC   | JC  | JC  |
| 0.56 μF         | 564      | J    | K              | М        | FD  | FD | FD | FD   | FD    | FF    |       |        |      |           |             | GC   | GC    | GG   |             |        | İ     | HD         | HD    | HD     | İ        | JD    | JD   | JD  | JD  |
| 0.68 μF         | 684      | Ĵ    | К              | М        | FD  | FD | FD | FD   | FD    | FG    |       |        |      |           |             | GC   | GC    | GG   |             |        | İ     | HD         | HD    | HD     | İ        | JD    | JD   | JD  | JD  |
| 0.82 μF         | 824      | J    | K              | М        | FF  | FF | FF | FF   | FF    | FL    |       |        |      |           |             | GE   | GE    | GG   |             |        | İ     | HF         | HF    | HF     |          | JF    | JF   | JF  | JF  |
| 1.0 µF          | 105      | J    | K              | М        | FH  | FH | FH | FH   | FH    | FM    |       |        |      |           |             | GE   | GE    | GG   |             |        | İ     | HF         | HF    | HF     |          | JF    | JF   | JF  | JF  |
| 1.2 µF          | 125      | Ĵ    | K              | М        | FH  | FH | FH | FH   | FG    | FH    |       |        |      |           |             | GB   | GB    | GB   |             |        | İ     |            |       |        |          | JC    |      |     |     |
| 1.5 µF          | 155      | J    | K              | М        | FH  | FH | FH | FH   | FG    | FM    |       |        |      |           |             | GC   | GC    | GC   |             |        | İ     |            |       |        | i        | JC    |      |     |     |
| 1.8 µF          | 185      | Ĵ    | K              | M        | FH  | FH | FH | FH   | FG    | FJ    |       |        |      |           |             | GE   | GE    | GE   |             |        | İ     |            |       |        |          | JD    |      |     |     |
| 2.2 μF          | 225      | Ĵ    | K              | М        | FJ  | FJ | FJ | FJ   | FG    | FK    |       |        |      |           |             | GO   | GO    | GG   |             |        |       |            |       |        |          | JF    |      |     |     |
| 2.7 μF          | 275      | J    | K              | М        | FE  | FE | FE | FG   | FH    | ' ''  |       |        |      |           |             | GJ   | GJ    | GJ   |             |        | l     |            |       |        | l        | "     |      |     |     |
| 3.3 μF          | 335      | Ĵ    | K              | М        | FF  | FF | FF | FM   | FM    |       |       |        |      |           |             | GL   | GL    | GL   |             |        | l     |            |       |        | l        |       |      |     |     |
| 3.9 μF          | 395      | Ĵ    | K              | M        | FG  | FG | FG | FG   | FK    |       |       |        |      |           |             | GK   | GK    | 52   |             |        | l     |            |       |        | l        |       |      |     |     |
| 4.7 μF          | 475      | Ĵ    | K              | M        | FC  | FC | FC | FG   | FS    |       |       |        |      |           |             | GK   | GK    |      |             |        | l     |            |       |        | l        | JF    |      |     |     |
| 5.6 μF          | 565      | Ŭ    | "              |          | FF  | FF | FF | FH   |       |       |       |        |      |           |             |      | O.K   |      |             |        |       |            |       |        |          | 0.    |      |     |     |
| 6.8 μF          | 685      |      |                |          | FG  | FG | FG | FM   |       |       |       |        |      |           |             |      |       |      |             |        |       |            |       |        |          |       |      |     |     |
| 8.2 μF          | 825      |      |                |          | FH  | FH | FH | FK   |       |       |       |        |      |           |             |      |       |      |             |        |       |            |       |        |          |       |      |     |     |
| 0.2 μτ<br>10 μF | 106      |      |                |          | FS  | FS | FS | FS   |       |       |       |        |      |           |             | GK   |       |      |             |        |       |            |       |        |          | JO    |      |     |     |
| 22 μF           | 226      |      |                |          | FS  | FS |    |      |       |       |       |        |      |           |             |      |       |      |             |        |       |            |       |        |          |       |      |     |     |
| ΣΖ μι           |          | D-A  | . d 1/- '      | la a m = |     |    |    |      |       |       | _     | _      |      | _         | -           |      |       | -    | -           | _      |       |            |       |        |          |       |      |     |     |
|                 |          |      | ed Vol         |          | 6.3 | 2  | 92 | 25   | 20    | 5     | 200   | 250    | 20   | 92        | 200         | 25   | 20    | 100  | 200         | 250    | 20    | 5          | 200   | 250    | 25       | 20    | 100  | 200 | 250 |
| Capacitance     | Cap Code | Volt | age C          | Code     | 9   | 8  | 4  | 3    | 5     | 1     | 2     | A      | 5    | 1         | 2           | 3    | 5     | 1    | 2           | A      | 5     | 1          | 2     | A      | 3        | 5     | 1    | 2   | A   |
|                 |          |      | se S<br>Serie  |          |     |    |    | C12  | 10C   |       |       |        | С    | 1808      | C           |      | С     | 1812 | C           |        |       | C18        | 25C   |        |          | С     | 2220 | С   |     |

<sup>\*</sup>Capacitance range Includes E24 decade values only. (i.e., 10, 11, 12, 13, 15, 16, 18, 20, 22, 24, 27, 30, 33, 36, 39, 43, 47, 51, 56, 62, 68, 75, 82 and 91)

<sup>\*\*</sup>Capacitance range Includes E12 decade values only. (i.e., 10, 12, 15, 18, 22, 27, 33, 39, 47, 56, 68 and 82)



# **Table 2 – Chip Thickness/Tape & Reel Packaging Quantities**

| Thickness | Case              | Thickness ±  | Paper Q | uantity <sup>1</sup> | Plastic ( | Quantity |
|-----------|-------------------|--------------|---------|----------------------|-----------|----------|
| Code      | Size <sup>1</sup> | Range (mm)   | 7" Reel | 13" Reel             | 7" Reel   | 13" Reel |
| BB        | 0402              | 0.50 ± 0.05  | 10,000  | 50,000               | 0         | 0        |
| CF        | 0603              | 0.80 ± 0.07* | 4,000   | 15,000               | 0         | 0        |
| CJ        | 0603              | 0.80 ± 0.15* | 4,000   | 15,000               | 0         | 0        |
| DN        | 0805              | 0.78 ± 0.10* | 4,000   | 15,000               | 0         | 0        |
| DP        | 0805              | 0.90 ± 0.10* | 4,000   | 15,000               | 0         | 0        |
| DE        | 0805              | 1.00 ± 0.10  | 0       | 0                    | 2,500     | 10,000   |
| DG        | 0805              | 1.25 ± 0.15  | 0       | 0                    | 2,500     | 10,000   |
| DH        | 0805              | 1.25 ± 0.20  | 0       | 0                    | 2,500     | 10,000   |
| EB        | 1206              | 0.78 ± 0.10  | 4,000   | 10,000               | 4,000     | 10,000   |
| EC        | 1206              | 0.90 ± 0.10  | 0       | 0                    | 4,000     | 10,000   |
| EN        | 1206              | 0.95 ± 0.10  | 0       | 0                    | 4,000     | 10,000   |
| ED        | 1206              | 1.00 ± 0.10  | 0       | 0                    | 2,500     | 10,000   |
| EE        | 1206              | 1.10 ± 0.10  | 0       | 0                    | 2,500     | 10,000   |
| EF        | 1206              | 1.20 ± 0.15  | 0       | 0                    | 2,500     | 10,000   |
| EM        | 1206              | 1.25 ± 0.15  | 0       | 0                    | 2,500     | 10,000   |
| EG        | 1206              | 1.60 ± 0.15  | 0       | 0                    | 2,000     | 8,000    |
| EH        | 1206              | 1.60 ± 0.20  | 0       | 0                    | 2,000     | 8,000    |
| FB        | 1210              | 0.78 ± 0.10  | 0       | 0                    | 4,000     | 10,000   |
| FC        | 1210              | 0.90 ± 0.10  | 0       | 0                    | 4,000     | 10,000   |
| FD        | 1210              | 0.95 ± 0.10  | 0       | 0                    | 4,000     | 10,000   |
| FE        | 1210              | 1.00 ± 0.10  | 0       | 0                    | 2,500     | 10,000   |
| FF        | 1210              | 1.10 ± 0.10  | 0       | 0                    | 2,500     | 10,000   |
| FG        | 1210              | 1.25 ± 0.15  | 0       | 0                    | 2,500     | 10,000   |
| FL        | 1210              | 1.40 ± 0.15  | 0       | 0                    | 2,000     | 8,000    |
| FH        | 1210              | 1.55 ± 0.15  | 0       | 0                    | 2,000     | 8,000    |
| FP        | 1210              | 1.60 ± 0.20  | 0       | 0                    | 2,000     | 8,000    |
| FM        | 1210              | 1.70 ± 0.20  | 0       | 0                    | 2,000     | 8,000    |
| FJ        | 1210              | 1.85 ± 0.20  | 0       | 0                    | 2,000     | 8,000    |
| FK        | 1210              | 2.10 ± 0.20  | 0       | 0                    | 2,000     | 8,000    |
| FS        | 1210              | 2.50 ± 0.30  | 0       | 0                    | 1,000     | 4,000    |
| Thickness | Case              | Thickness ±  | 7" Reel | 13" Reel             | 7" Reel   | 13" Reel |
| Code      | Size1             | Range (mm)   | Paper Q | uantity¹             | Plastic ( | Quantity |

Package quantity based on finished chip thickness specifications.

<sup>&</sup>lt;sup>1</sup> If ordering using the 2 mm Tape & Reel pitch option, the packaging quantity outlined in the table above will be doubled. This option is limited to EIA 0603 (1608 metric) case size devices. For more information regarding 2 mm pitch option see "Tape & Reel Packaging Information."



# Table 2 - Chip Thickness/Tape & Reel Packaging Quantities cont.

| Thickness | Case                   | Thickness ± | Paper Q | uantity <sup>1</sup> | Plastic ( | Quantity |
|-----------|------------------------|-------------|---------|----------------------|-----------|----------|
| Code      | Size <sup>1</sup>      | Range (mm)  | 7" Reel | 13" Reel             | 7" Reel   | 13" Reel |
| NA        | 1706                   | 0.90 ± 0.10 | 0       | 0                    | 4,000     | 10,000   |
| NC        | 1706                   | 1.00 ± 0.15 | 0       | 0                    | 4,000     | 10,000   |
| LD        | 1808                   | 0.90 ± 0.10 | 0       | 0                    | 2,500     | 10,000   |
| LF        | 1808                   | 1.00 ± 0.15 | 0       | 0                    | 2,500     | 10,000   |
| GB        | 1812                   | 1.00 ± 0.10 | 0       | 0                    | 1,000     | 4,000    |
| GC        | 1812                   | 1.10 ± 0.10 | 0       | 0                    | 1,000     | 4,000    |
| GD        | 1812                   | 1.25 ± 0.15 | 0       | 0                    | 1,000     | 4,000    |
| GE        | 1812                   | 1.30 ± 0.10 | 0       | 0                    | 1,000     | 4,000    |
| GH        | 1812                   | 1.40 ± 0.15 | 0       | 0                    | 1,000     | 4,000    |
| GG        | 1812                   | 1.55 ± 0.10 | 0       | 0                    | 1,000     | 4,000    |
| GK        | 1812                   | 1.60 ± 0.20 | 0       | 0                    | 1,000     | 4,000    |
| GJ        | 1812                   | 1.70 ± 0.15 | 0       | 0                    | 1,000     | 4,000    |
| GL        | 1812                   | 1.90 ± 0.20 | 0       | 0                    | 500       | 2,000    |
| G0        | 1812                   | 2.50 ± 0.20 | 0       | 0                    | 500       | 2,000    |
| HB        | 1825                   | 1.10 ± 0.15 | 0       | 0                    | 1,000     | 4,000    |
| HD        | 1825                   | 1.30 ± 0.15 | 0       | 0                    | 1,000     | 4,000    |
| HF        | 1825                   | 1.50 ± 0.15 | 0       | 0                    | 1,000     | 4,000    |
| JB        | 2220                   | 1.00 ± 0.15 | 0       | 0                    | 1,000     | 4,000    |
| JC        | 2220                   | 1.10 ± 0.15 | 0       | 0                    | 1,000     | 4,000    |
| JD        | 2220                   | 1.30 ± 0.15 | 0       | 0                    | 1,000     | 4,000    |
| JE        | 2220                   | 1.40 ± 0.15 | 0       | 0                    | 1,000     | 4,000    |
| JF        | 2220                   | 1.50 ± 0.15 | 0       | 0                    | 1,000     | 4,000    |
| J0        | 2220                   | 2.40 ± 0.15 | 0       | 0                    | 500       | 2,000    |
| Thickness | kness Case Thickness ± | Thickness ± | 7" Reel | 13" Reel             | 7" Reel   | 13" Reel |
| Code      | Size1                  | Range (mm)  | Paper Q | uantity <sup>1</sup> | Plastic ( | Quantity |

Package quantity based on finished chip thickness specifications.

<sup>&</sup>lt;sup>1</sup> If ordering using the 2 mm Tape & Reel pitch option, the packaging quantity outlined in the table above will be doubled. This option is limited to EIA 0603 (1608 metric) case size devices. For more information regarding 2 mm pitch option see "Tape & Reel Packaging Information."



Table 3 - Chip Capacitor Land Pattern Design Recommendations per IPC-7351

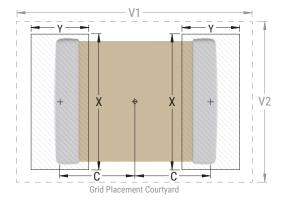
| EIA<br>Size<br>Code | Metric<br>Size<br>Code | Density Level A: Maximum (Most) Land Protrusion (mm) |      |      |            |      | Density Level B:<br>Median (Nominal)<br>Land Protrusion (mm) |      |      |      |      | Density Level C:<br>Minimum (Least)<br>Land Protrusion (mm) |      |      |      |      |
|---------------------|------------------------|--|------|------|------------|------|--|------|------|------|------|---|------|------|------|------|
| Code                | Code                   | С  | Y    | X    | <b>V</b> 1 | V2   | С  | Y    | X    | V1   | V2   | С   | Y    | X    | V1   | V2   |
| 0402                | 1005                   | 0.50   | 0.72 | 0.72 | 2.20       | 1.20 | 0.45   | 0.62 | 0.62 | 1.90 | 1.00 | 0.40  | 0.52 | 0.52 | 1.60 | 0.80 |
| 0603                | 1608                   | 0.90   | 1.15 | 1.10 | 4.00       | 2.10 | 0.80   | 0.95 | 1.00 | 3.10 | 1.50 | 0.60  | 0.75 | 0.90 | 2.40 | 1.20 |
| 0805                | 2012                   | 1.00   | 1.35 | 1.55 | 4.40       | 2.60 | 0.90   | 1.15 | 1.45 | 3.50 | 2.00 | 0.75  | 0.95 | 1.35 | 2.80 | 1.70 |
| 1206                | 3216                   | 1.60   | 1.35 | 1.90 | 5.60       | 2.90 | 1.50   | 1.15 | 1.80 | 4.70 | 2.30 | 1.40  | 0.95 | 1.70 | 4.00 | 2.00 |
| 1210                | 3225                   | 1.60   | 1.35 | 2.80 | 5.65       | 3.80 | 1.50   | 1.15 | 2.70 | 4.70 | 3.20 | 1.40  | 0.95 | 2.60 | 4.00 | 2.90 |
| 1210¹               | 3225                   | 1.50   | 1.60 | 2.90 | 5.60       | 3.90 | 1.40   | 1.40 | 2.80 | 4.70 | 3.30 | 1.30  | 1.20 | 2.70 | 4.00 | 3.00 |
| 1812                | 4532                   | 2.15   | 1.60 | 3.60 | 6.90       | 4.60 | 2.05   | 1.40 | 3.50 | 6.00 | 4.00 | 1.95  | 1.20 | 3.40 | 5.30 | 3.70 |
| 2220                | 5650                   | 2.75   | 1.70 | 5.50 | 8.20       | 6.50 | 2.65   | 1.50 | 5.40 | 7.30 | 5.90 | 2.55  | 1.30 | 5.30 | 6.60 | 5.60 |

¹ Only for capacitance values ≥ 22 μF

**Density Level A:** For low-density product applications. Recommended for wave solder applications and provides a wider process window for reflow solder processes. KEMET only recommends wave soldering of EIA 0603, 0805, and 1206 case sizes.

**Density Level B:** For products with a moderate level of component density. Provides a robust solder attachment condition for reflow solder processes. **Density Level C:** For high component density product applications. Before adapting the minimum land pattern variations the user should perform qualification testing based on the conditions outlined in IPC Standard 7351 (IPC-7351).

Image below based on Density Level B for an EIA 1210 case size.





## **Soldering Process**

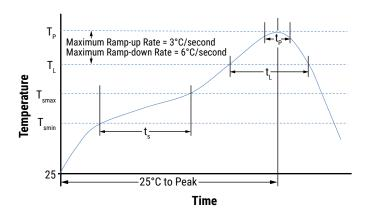
#### **Recommended Soldering Technique:**

- Solder wave or solder reflow for EIA case sizes 0603, 0805 and 1206
- All other EIA case sizes are limited to solder reflow only

#### **Recommended Reflow Soldering Profile:**

The KEMET families of surface mount multilayer ceramic capacitors (SMD MLCCs) are compatible with wave (single or dual), convection, IR or vapor phase reflow techniques. Preheating of these components is recommended to avoid extreme thermal stress. The KEMET recommended profile conditions for convection and IR reflow reflect the profile conditions of the IPC/ J-STD-020 standard for moisture sensitivity testing. These devices can safely withstand a maximum of three reflow passes at these conditions.

| Profile Feature  | Terminati             | ion Finish            |
|--|-----------------------|-----------------------|
| 1 Tome Teature   | SnPb                  | 100% Matte Sn         |
| Preheat/Soak   |                       |                       |
| Temperature Minimum (T <sub>Smin</sub> )                         | 100°C                 | 150°C                 |
| Temperature Maximum (T <sub>Smax</sub> )                         | 150°C                 | 200°C                 |
| Time ( $t_s$ ) from $T_{smin}$ to $T_{smax}$                     | 60 - 120 seconds      | 60 - 120 seconds      |
| Ramp-Up Rate (T <sub>L</sub> to T <sub>P</sub> )                 | 3°C/second<br>maximum | 3°C/second<br>maximum |
| Liquidous Temperature $(T_L)$                                    | 183°C                 | 217°C                 |
| Time Above Liquidous (t <sub>L</sub> )                           | 60 - 150 seconds      | 60 - 150 seconds      |
| Peak Temperature (T <sub>P</sub> )                               | 235°C                 | 260°C                 |
| Time Within 5°C of Maximum<br>Peak Temperature (t <sub>p</sub> ) | 20 seconds<br>maximum | 30 seconds<br>maximum |
| Ramp-Down Rate $(T_p \text{ to } T_L)$                           | 6°C/second<br>maximum | 6°C/second<br>maximum |
| Time 25°C to Peak<br>Temperature                                 | 6 minutes<br>maximum  | 8 minutes<br>maximum  |



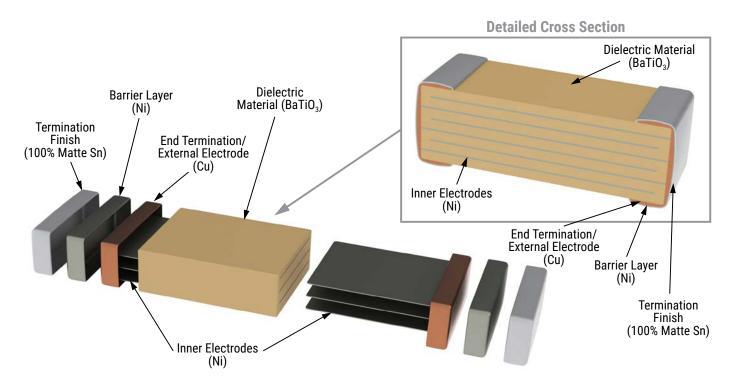
Note: All temperatures refer to the center of the package, measured on the capacitor body surface that is facing up during assembly reflow.

## **Storage & Handling**

Ceramic chip capacitors should be stored in normal working environments. While the chips themselves are quite robust in other environments, solderability will be degraded by exposure to high temperatures, high humidity, corrosive atmospheres, and long term storage. In addition, packaging materials will be degraded by high temperature – reels may soften or warp and tape peel force may increase. KEMET recommends that maximum storage temperature not exceed 40°C and maximum storage humidity not exceed 70% relative humidity. Temperature fluctuations should be minimized to avoid condensation on the parts and atmospheres should be free of chlorine and sulfur bearing compounds. For optimized solderability chip stock should be used promptly, preferably within 1.5 years of receipt.



## **Construction (Typical)**





## **Capacitor Marking (Optional)**

These surface mount multilayer ceramic capacitors are normally supplied unmarked. If required, they can be marked as an extra cost option. Marking is available on most KEMET devices, but must be requested using the correct ordering code identifier(s). If this option is requested, two sides of the ceramic body will be laser marked with a "K" to identify KEMET, followed by two characters (per EIA–198 - see table below) to identify the capacitance value. EIA 0603 case size devices are limited to the "K" character only.

Laser marking option is <u>not</u> available on:

- · COG, ultra stable X8R and Y5V dielectric devices.
- EIA 0402 case size devices.
- EIA 0603 case size devices with flexible termination option.
- KPS commercial and automotive grade stacked devices
- X7R dielectric products in capacitance values outlined below.

| <b>EIA Case Size</b> | <b>Metric Size Code</b> | Capacitance |
|----------------------|-------------------------|-------------|
| 0603                 | 1608                    | ≤ 170 pF    |
| 0805                 | 2012                    | ≤ 150 pF    |
| 1206                 | 3216                    | ≤ 910 pF    |
| 1210                 | 3225                    | ≤ 2,000 pF  |
| 1808                 | 4520                    | ≤ 3,900 pF  |
| 1812                 | 4532                    | ≤ 6,700 pF  |
| 1825                 | 4564                    | ≤ 0.018 µF  |
| 2220                 | 5650                    | ≤ 0.027 µF  |
| 2225                 | 5664                    | ≤ 0.033 µF  |

Marking appears in legible contrast. Illustrated below is an example of an MLCC with laser marking of "KA8", which designates a KEMET device with rated capacitance of 100  $\mu$ F. Orientation of marking is vendor optional.





# **Capacitor Marking (Optional) cont.**

|                    | С    | apacita | nce (p | F) For \ | /arious | Alpha/  | Numera  | al Identif | iers       |             |
|--------------------|------|---------|--------|----------|---------|---------|---------|------------|------------|-------------|
| Almha              |      |         |        |          |         | Numera  | ıl      |            |            |             |
| Alpha<br>Character | 9    | 0       | 1      | 2        | 3       | 4       | 5       | 6          | 7          | 8           |
| Cilaracter         |      |         |        |          | Capa    | citance | e (pF)  |            |            |             |
| Α                  | 0.10 | 1.0     | 10     | 100      | 1,000   | 10,000  | 100,000 | 1,000,000  | 10,000,000 | 100,000,000 |
| В                  | 0.11 | 1.1     | 11     | 110      | 1,100   | 11,000  | 110,000 | 1,100,000  | 11,000,000 | 110,000,000 |
| С                  | 0.12 | 1.2     | 12     | 120      | 1,200   | 12,000  | 120,000 | 1,200,000  | 12,000,000 | 120,000,000 |
| D                  | 0.13 | 1.3     | 13     | 130      | 1,300   | 13,000  | 130,000 | 1,300,000  | 13,000,000 | 130,000,000 |
| Е                  | 0.15 | 1.5     | 15     | 150      | 1,500   | 15,000  | 150,000 | 1,500,000  | 15,000,000 | 150,000,000 |
| F                  | 0.16 | 1.6     | 16     | 160      | 1,600   | 16,000  | 160,000 | 1,600,000  | 16,000,000 | 160,000,000 |
| G                  | 0.18 | 1.8     | 18     | 180      | 1,800   | 18,000  | 180,000 | 1,800,000  | 18,000,000 | 180,000,000 |
| Н                  | 0.20 | 2.0     | 20     | 200      | 2,000   | 20,000  | 200,000 | 2,000,000  | 20,000,000 | 200,000,000 |
| J                  | 0.22 | 2.2     | 22     | 220      | 2,200   | 22,000  | 220,000 | 2,200,000  | 22,000,000 | 220,000,000 |
| K                  | 0.24 | 2.4     | 24     | 240      | 2,400   | 24,000  | 240,000 | 2,400,000  | 24,000,000 | 240,000,000 |
| L                  | 0.27 | 2.7     | 27     | 270      | 2,700   | 27,000  | 270,000 | 2,700,000  | 27,000,000 | 270,000,000 |
| М                  | 0.30 | 3.0     | 30     | 300      | 3,000   | 30,000  | 300,000 | 3,000,000  | 30,000,000 | 300,000,000 |
| N                  | 0.33 | 3.3     | 33     | 330      | 3,300   | 33,000  | 330,000 | 3,300,000  | 33,000,000 | 330,000,000 |
| Р                  | 0.36 | 3.6     | 36     | 360      | 3,600   | 36,000  | 360,000 | 3,600,000  | 36,000,000 | 360,000,000 |
| Q                  | 0.39 | 3.9     | 39     | 390      | 3,900   | 39,000  | 390,000 | 3,900,000  | 39,000,000 | 390,000,000 |
| R                  | 0.43 | 4.3     | 43     | 430      | 4,300   | 43,000  | 430,000 | 4,300,000  | 43,000,000 | 430,000,000 |
| S                  | 0.47 | 4.7     | 47     | 470      | 4,700   | 47,000  | 470,000 | 4,700,000  | 47,000,000 | 470,000,000 |
| Т                  | 0.51 | 5.1     | 51     | 510      | 5,100   | 51,000  | 510,000 | 5,100,000  | 51,000,000 | 510,000,000 |
| U                  | 0.56 | 5.6     | 56     | 560      | 5,600   | 56,000  | 560,000 | 5,600,000  | 56,000,000 | 560,000,000 |
| V                  | 0.62 | 6.2     | 62     | 620      | 6,200   | 62,000  | 620,000 | 6,200,000  | 62,000,000 | 620,000,000 |
| W                  | 0.68 | 6.8     | 68     | 680      | 6,800   | 68,000  | 680,000 | 6,800,000  | 68,000,000 | 680,000,000 |
| Х                  | 0.75 | 7.5     | 75     | 750      | 7,500   | 75,000  | 750,000 | 7,500,000  | 75,000,000 | 750,000,000 |
| Υ                  | 0.82 | 8.2     | 82     | 820      | 8,200   | 82,000  | 820,000 | 8,200,000  | 82,000,000 | 820,000,000 |
| Z                  | 0.91 | 9.1     | 91     | 910      | 9,100   | 91,000  | 910,000 | 9,100,000  | 91,000,000 | 910,000,000 |
| а                  | 0.25 | 2.5     | 25     | 250      | 2,500   | 25,000  | 250,000 | 2,500,000  | 25,000,000 | 250,000,000 |
| b                  | 0.35 | 3.5     | 35     | 350      | 3,500   | 35,000  | 350,000 | 3,500,000  | 35,000,000 | 350,000,000 |
| d                  | 0.40 | 4.0     | 40     | 400      | 4,000   | 40,000  | 400,000 | 4,000,000  | 40,000,000 | 400,000,000 |
| е                  | 0.45 | 4.5     | 45     | 450      | 4,500   | 45,000  | 450,000 | 4,500,000  | 45,000,000 | 450,000,000 |
| f                  | 0.50 | 5.0     | 50     | 500      | 5,000   | 50,000  | 500,000 | 5,000,000  | 50,000,000 | 500,000,000 |
| m                  | 0.60 | 6.0     | 60     | 600      | 6,000   | 60,000  | 600,000 | 6,000,000  | 60,000,000 | 600,000,000 |
| n                  | 0.70 | 7.0     | 70     | 700      | 7,000   | 70,000  | 700,000 | 7,000,000  | 70,000,000 | 700,000,000 |
| t                  | 0.80 | 8.0     | 80     | 800      | 8,000   | 80,000  | 800,000 | 8,000,000  | 80,000,000 | 800,000,000 |
| у                  | 0.90 | 9.0     | 90     | 900      | 9,000   | 90,000  | 900,000 | 9,000,000  | 90,000,000 | 900,000,000 |



## **Tape & Reel Packaging Information**

KEMET offers multilayer ceramic chip capacitors packaged in 8, 12 and 16 mm tape on 7" and 13" reels in accordance with EIA Standard 481. This packaging system is compatible with all tape-fed automatic pick and place systems. See Table 2 for details on reeling quantities for commercial chips.

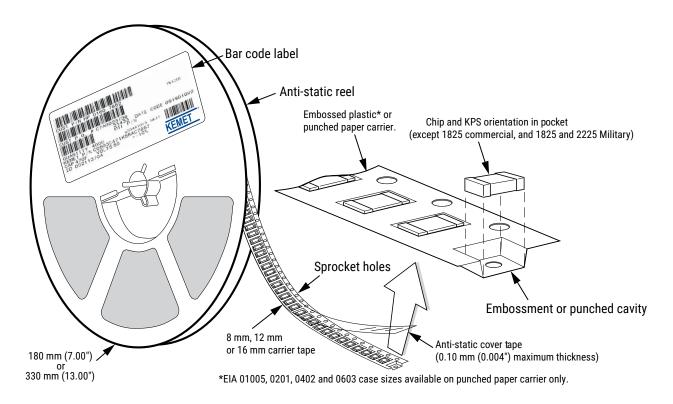


Table 5 - Carrier Tape Configuration, Embossed Plastic & Punched Paper (mm)

|                      | Tape | Embosse | d Plastic          | Punched Paper            |          |  |  |
|----------------------|------|---------|--------------------|--------------------------|----------|--|--|
| <b>EIA Case Size</b> | Size | 7" Reel | 13" Reel           | 7" Reel                  | 13" Reel |  |  |
|                      | (W)* | Pitch   | (P <sub>1</sub> )* | Pitch (P <sub>1</sub> )* |          |  |  |
| 01005 - 0402         | 8    |         |                    | 2                        | 2        |  |  |
| 0603                 | 8    |         |                    | 2/4                      | 2/4 -    |  |  |
| 0805                 | 8    | 4       | 4                  | 4                        | 4        |  |  |
| 1206 - 1210          | 8    | 4       | 4                  | 4                        | 4        |  |  |
| 1805 - 1808          | 12   | 4       | 4                  |                          |          |  |  |
| ≥ 1812               | 12   | 8       | 8                  |                          |          |  |  |
| KPS 1210             | 12   | 8       | 8                  |                          |          |  |  |
| KPS 1812<br>and 2220 | 16   | 12      | 12                 |                          |          |  |  |
| Array 0612           | 8    | 4       | 4                  |                          |          |  |  |

<sup>\*</sup>Refer to Figures 1 and 2 for W and  $P_1$  carrier tape reference locations.

| New 2 mm Pitch Reel Uptions | _ |
|-----------------------------|---|
|-----------------------------|---|

|   | Packaging<br>Ordering Code<br>(C-Spec) | Packaging Type/Options             |
|---|--|------------------------------------|
| • | C-3190                                 | Automotive grade 7" reel unmarked  |
|   | C-3191                                 | Automotive grade 13" reel unmarked |
|   | C-7081                                 | Commercial grade 7" reel unmarked  |
|   | C-7082                                 | Commercial grade 13" reel unmarked |

<sup>\* 2</sup> mm pitch reel only available for 0603 EIA case size. 2 mm pitch reel for 0805 EIA case size under development.

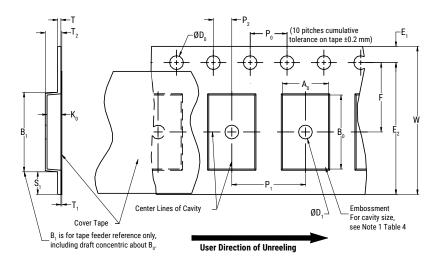
### Benefits of Changing from 4 mm to 2 mm Pitching Spacing

- Lower placement costs.
- Double the parts on each reel results in fewer reel changes and increased efficiency.
- Fewer reels result in lower packaging, shipping and storage costs, reducing waste.

<sup>\*</sup>Refer to Tables 6 and 7 for tolerance specifications.



## Figure 1 - Embossed (Plastic) Carrier Tape Dimensions



## **Table 6 – Embossed (Plastic) Carrier Tape Dimensions**

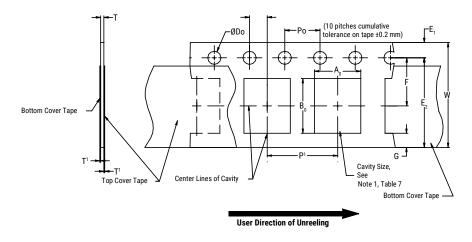
Metric will govern

|           |                                       | (                                | Constant Dime                | ensions — Mil               | limeters (Inc                | hes)                      |                                  |                                |                           |
|-----------|---------------------------------------|----------------------------------|------------------------------|-----------------------------|------------------------------|---------------------------|----------------------------------|--------------------------------|---------------------------|
| Tape Size | D <sub>0</sub>                        | D <sub>1</sub> Minimum<br>Note 1 | E <sub>1</sub>               | P <sub>0</sub>              | P <sub>2</sub>               | R Reference<br>Note 2     | S <sub>1</sub> Minimum<br>Note 3 | T<br>Maximum                   | T <sub>1</sub><br>Maximum |
| 8 mm      |                                       | 1.0<br>(0.039)                   |                              |                             |                              | 25.0<br>(0.984)           |                                  |                                |                           |
| 12 mm     | 1.5 +0.10/-0.0<br>(0.059 +0.004/-0.0) | 1.5                              | 1.75 ±0.10<br>(0.069 ±0.004) | 4.0 ±0.10<br>(0.157 ±0.004) | 2.0 ±0.05<br>(0.079 ±0.002)  | 30                        | 0.600<br>(0.024)                 | 0.600<br>(0.024)               | 0.100<br>(0.004)          |
| 16 mm     |                                       | (0.059)                          |                              |                             |                              | (1.181)                   |                                  |                                |                           |
|           |                                       | 1                                | Variable Dime                | ensions — Mil               | limeters (Inch               | nes)                      |                                  |                                |                           |
| Tape Size | Pitch                                 | B <sub>1</sub> Maximum<br>Note 4 | E <sub>2</sub><br>Minimum    | F                           | P <sub>1</sub>               | T <sub>2</sub><br>Maximum | W<br>Maximum                     | A <sub>0</sub> ,B <sub>0</sub> | & K <sub>0</sub>          |
| 8 mm      | Single (4 mm)                         | 4.35<br>(0.171)                  | 6.25<br>(0.246)              | 3.5 ±0.05<br>(0.138 ±0.002) | 4.0 ±0.10<br>(0.157 ±0.004)  | 2.5<br>(0.098)            | 8.3<br>(0.327)                   |                                |                           |
| 12 mm     | Single (4 mm)<br>and double (8 mm)    | 8.2<br>(0.323)                   | 10.25<br>(0.404)             | 5.5 ±0.05<br>(0.217 ±0.002) | 8.0 ±0.10<br>(0.315 ±0.004)  | 4.6<br>(0.181)            | 12.3<br>(0.484)                  | Not                            | te 5                      |
| 16 mm     | Triple (12 mm)                        | 12.1<br>(0.476)                  | 14.25<br>(0.561)             | 7.5 ±0.05<br>(0.138 ±0.002) | 12.0 ±0.10<br>(0.157 ±0.004) | 4.6<br>(0.181)            | 16.3<br>(0.642)                  |                                |                           |

- 1. The embossment hole location shall be measured from the sprocket hole controlling the location of the embossment. Dimensions of the embossment location and the hole location shall be applied independently of each other.
- 2. The tape with or without components shall pass around R without damage (see Figure 6.)
- 3. If  $S_1 < 1.0$  mm, there may not be enough area for a cover tape to be properly applied (see EIA Standard 481, paragraph 4.3, section b.)
- 4. B, dimension is a reference dimension for tape feeder clearance only.
- 5. The cavity defined by  $A_{\alpha}$ ,  $B_{\alpha}$  and  $K_{\alpha}$  shall surround the component with sufficient clearance that:
  - (a) the component does not protrude above the top surface of the carrier tape.
  - (b) the component can be removed from the cavity in a vertical direction without mechanical restriction, after the top cover tape has been removed.
  - (c) rotation of the component is limited to 20° maximum for 8 and 12 mm tapes and 10° maximum for 16 mm tapes (see Figure 3.)
  - (d) lateral movement of the component is restricted to 0.5 mm maximum for 8 and 12 mm wide tape and to 1.0 mm maximum for 16 mm tape (see Figure 4.)
  - (e) for KPS product,  $A_0$  and  $B_0$  are measured on a plane 0.3 mm above the bottom of the pocket.
  - (f) see addendum in EIA Standard 481 for standards relating to more precise taping requirements.



## Figure 2 - Punched (Paper) Carrier Tape Dimensions



## **Table 7 - Punched (Paper) Carrier Tape Dimensions**

Metric will govern

|           | Constant Dimensions — Millimeters (Inches) |                              |                             |                             |                            |                 |                       |  |  |  |  |  |
|-----------|--|------------------------------|-----------------------------|-----------------------------|----------------------------|-----------------|-----------------------|--|--|--|--|--|
| Tape Size | D <sub>0</sub>                             | E <sub>1</sub>               | P <sub>0</sub>              | P <sub>2</sub>              | T <sub>1</sub> Maximum     | G Minimum       | R Reference<br>Note 2 |  |  |  |  |  |
| 8 mm      | 1.5 +0.10 -0.0<br>(0.059 +0.004 -0.0)      | 1.75 ±0.10<br>(0.069 ±0.004) | 4.0 ±0.10<br>(0.157 ±0.004) | 2.0 ±0.05<br>(0.079 ±0.002) | 0.10<br>(0.004)<br>maximum | 0.75<br>(0.030) | 25<br>(0.984)         |  |  |  |  |  |
|           | Variable Dimensions — Millimeters (Inches) |                              |                             |                             |                            |                 |                       |  |  |  |  |  |
| Tape Size | Pitch                                      | E2 Minimum                   | F                           | P <sub>1</sub>              | T Maximum                  | W Maximum       | $A_0B_0$              |  |  |  |  |  |
| 8 mm      | Half (2 mm)                                | 6.25                         | 3.5 ±0.05                   | 2.0 ±0.05<br>(0.079 ±0.002) | 1.1                        | 8.3<br>(0.327)  | Note 1                |  |  |  |  |  |
| 8 mm      | Single (4 mm)                              | (0.246)                      | (0.138 ±0.002)              | 4.0 ±0.10<br>(0.157 ±0.004) | (0.098)                    | 8.3<br>(0.327)  | Note I                |  |  |  |  |  |

- 1. The cavity defined by  $A_{n}$ ,  $B_{n}$  and T shall surround the component with sufficient clearance that:
  - a) the component does not protrude beyond either surface of the carrier tape.
  - b) the component can be removed from the cavity in a vertical direction without mechanical restriction, after the top cover tape has been
  - c) rotation of the component is limited to 20° maximum (see Figure 3.)
  - d) lateral movement of the component is restricted to 0.5 mm maximum (see Figure 4.)
  - e) see addendum in EIA Standard 481 for standards relating to more precise taping requirements.
- 2. The tape with or without components shall pass around R without damage (see Figure 6.)



## **Packaging Information Performance Notes**

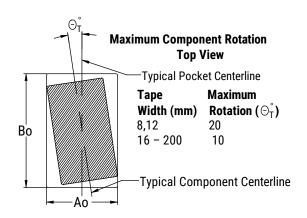
- 1. Cover Tape Break Force: 1.0 kg minimum.
- 2. Cover Tape Peel Strength: The total peel strength of the cover tape from the carrier tape shall be:

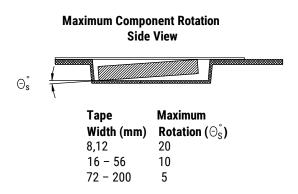
| Tape Width   | Peel Strength                    |  |
|--------------|----------------------------------|--|
| 8 mm         | 0.1 to 1.0 newton (10 to 100 gf) |  |
| 12 and 16 mm | 0.1 to 1.3 newton (10 to 130 gf) |  |

The direction of the pull shall be opposite the direction of the carrier tape travel. The pull angle of the carrier tape shall be 165° to 180° from the plane of the carrier tape. During peeling, the carrier and/or cover tape shall be pulled at a velocity of 300 ±10 mm/minute.

**3. Labeling:** Bar code labeling (standard or custom) shall be on the side of the reel opposite the sprocket holes. *Refer to EIA Standards 556 and 624*.

## **Figure 3 – Maximum Component Rotation**





## Figure 4 - Maximum Lateral Movement

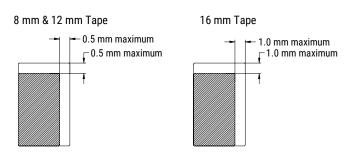


Figure 5 - Bending Radius

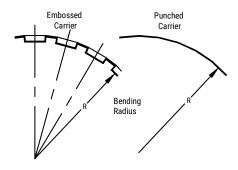
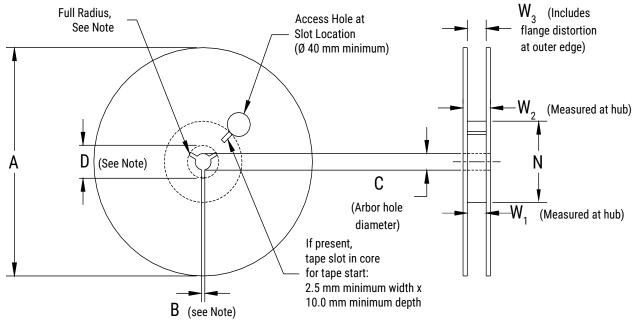




Figure 6 - Reel Dimensions



Note: Drive spokes optional; if used, dimensions B and D shall apply.

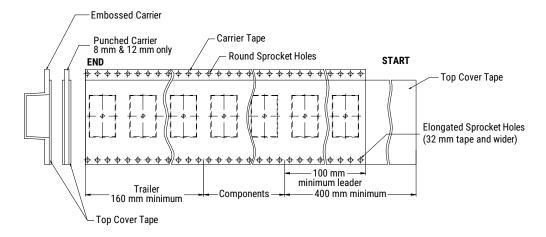
### **Table 8 - Reel Dimensions**

Metric will govern

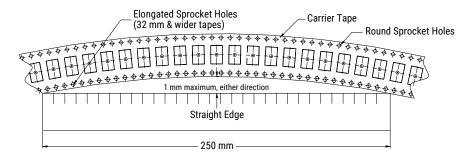
| Constant Dimensions — Millimeters (Inches) |                              |                                       |  |   |  |
|--|------------------------------|---------------------------------------|--|---|--|
| Tape Size                                  | A                            | B Minimum                             | С                                      | D Minimum   |  |
| 8 mm                                       | 178 ±0.20                    | 1.5<br>(0.059)                        | 13.0 +0.5/-0.2<br>(0.521 +0.02/-0.008) | 20.2<br>(0.795)                                   |  |
| 12 mm                                      | (7.008 ±0.008)<br>or         |                                       |  |   |  |
| 16 mm                                      | 330 ±0.20<br>(13.000 ±0.008) |                                       |  |   |  |
| Variable Dimensions — Millimeters (Inches) |                              |                                       |  |   |  |
| Tape Size                                  | N Minimum                    | W <sub>1</sub>                        | W <sub>2</sub> Maximum                 | $W_3$   |  |
| 8 mm                                       |                              | 8.4 +1.5/-0.0<br>(0.331 +0.059/-0.0)  | 14.4<br>(0.567)                        |   |  |
| 12 mm                                      | 50<br>(1.969)                | 12.4 +2.0/-0.0<br>(0.488 +0.078/-0.0) | 18.4<br>(0.724)                        | Shall accommodate tape width without interference |  |
| 16 mm                                      |                              | 16.4 +2.0/-0.0<br>(0.646 +0.078/-0.0) | 22.4<br>(0.882)                        |   |  |



## Figure 7 - Tape Leader & Trailer Dimensions



# Figure 8 – Maximum Camber





## **KEMET Electronics Corporation Sales Offices**

For a complete list of our global sales offices, please visit www.kemet.com/sales.

### **Disclaimer**

All product specifications, statements, information and data (collectively, the "Information") in this datasheet are subject to change. The customer is responsible for checking and verifying the extent to which the Information contained in this publication is applicable to an order at the time the order is placed. All Information given herein is believed to be accurate and reliable, but it is presented without guarantee, warranty, or responsibility of any kind, expressed or implied.

Statements of suitability for certain applications are based on KEMET Electronics Corporation's ("KEMET") knowledge of typical operating conditions for such applications, but are not intended to constitute – and KEMET specifically disclaims – any warranty concerning suitability for a specific customer application or use. The Information is intended for use only by customers who have the requisite experience and capability to determine the correct products for their application. Any technical advice inferred from this Information or otherwise provided by KEMET with reference to the use of KEMET's products is given gratis, and KEMET assumes no obligation or liability for the advice given or results obtained.

Although KEMET designs and manufactures its products to the most stringent quality and safety standards, given the current state of the art, isolated component failures may still occur. Accordingly, customer applications which require a high degree of reliability or safety should employ suitable designs or other safeguards (such as installation of protective circuitry or redundancies) in order to ensure that the failure of an electrical component does not result in a risk of personal injury or property damage.

Although all product-related warnings, cautions and notes must be observed, the customer should not assume that all safety measures are indicted or that other measures may not be required.

# **Mouser Electronics**

Authorized Distributor

Click to View Pricing, Inventory, Delivery & Lifecycle Information:

# KEMET:

| C0805C103K1RACTUAL | JTO C0603C102K5RACAL | JTO C0603C102K1RACAL | UTO C0805C103K2RACAUTO |
|--------------------|----------------------|----------------------|------------------------|
| C0805C224K3RACAUTO | C0805C474K3RACAUTO   | C0603C104J5RACAUTO   | C0805C103K1RACAU07     |
| C0603C473K5RACAUTO | C1206C103K5RACAUTO   | C0603C104K4RACAUTO   | C0805C105K4RACAUTO     |
| C0805C223K5RACAUTO | C1206C104K1RACAUTO   | C1206C106K4RACAUTO   | C1206C106K8RACAUTO     |
| C1206C225K5RACAUTO | C1206C473K2RACAUTO   | C1206C474K5RACAUTO   | C1210C105K1RACAUTO     |
| C1210C105M5RACAUTO | C1210C224K5RACAUTO   | C1210C225K5RACAUTO   | C0402C821K3RACAUTO     |
| C0603C102M5RACAUTO | C0603C103M5RACAUTO   | C0603C222K5RACAUTO   | C0805C105K8RACAUTO     |
| C0805C222K5RACAUTO | C0805C473K5RACAUTO   | C0805C102KARACAUTO   | C0805C103KARACAUTO     |
| C0805C472KARACAUTO | C0805C223KARACAUTO   | C1206C104KARACAUTO   | C1206C103KARACAUTO     |
| C1210C104KARACAUTO | C1812C474JARACAUTO   | C1812C474KARACAUTO   | C1812C104KARACAUTO     |
| C1812C394KARACAUTO | C2225C105KARACAUTO   | C0402C104K4RACAUTO   | C1206C105K5RACAUTO     |
| C1210C475K5RACAUTO | C0603C103K5RACAUTO   | C0603C104K5RACAUTO   | C0805C102K5RACAUTO     |
| C0805C103K5RACAUTO | C0805C104K5RACAUTO   | C1206C104K5RACAUTO   | C0603C221K1RACAUTO     |
| C0805C334K5RACAUTO | C0805C474K5RACAUTO   | C0805C102K2RACAUTO   | C1206C224K5RACAUTO     |
| C1206C105K3RACAUTO | C0603C104K3RACAUTO   | C0603C472K5RACAUTO   | C0603C332K5RACAUTO     |
| C0805C102K1RACAUTO | C1206C225J8RACAUTO   | C1206C475J8RACAUTO   | C1210C106J4RACAUTO     |
| C1206C225J4RACAUTO | C1206C475J9RACAUTO   | C1206C225J9RACAUTO   | C1206C475J4RACAUTO     |
| C0805C224K5RACAUTO | C0805C103K1RACAUTO   | C1210C106K3RACAUTO   | C0805C223K1RACAUTO     |
| C0603C333K5RACAUTO | C0805C224K4RACAUTO   | C1210C105K5RACAUTO   | C1206C103K2RACAUTO     |
| C0603C471K5RACAUTO | C1206C473K1RACAUTO   | C0805C393K1RACAUTO   | C1206C225K8RACAUTO     |
| C1206C223K5RACAUTO | C0402C682K5RACAUTO   | C0805C222K1RACAUTO   | C0402C222K5RACAUTO     |
| C0603C474K8RACAUTO | C0402C103K4RACAUTO   | C1206C475K3RACAUTO   | C1206C104K2RACAUTO     |
| C0402C153K4RACAUTO | C0603C102K2RACAUTO   | C0603C223K1RACAUTO   | C1206C106K9RACAUTO     |
| C0603C331K1RACAUTO | C1206C225K3RACAUTO   | C0805C103M5RACAUTO   | C0603C823K5RACAUTO     |
| C1206C105M3RACAUTO | C1812C224K2RACAUTO   | C1206C334K5RACAUTO   | C1206C474K3RACAUTO     |