# **RoHS Compliant**



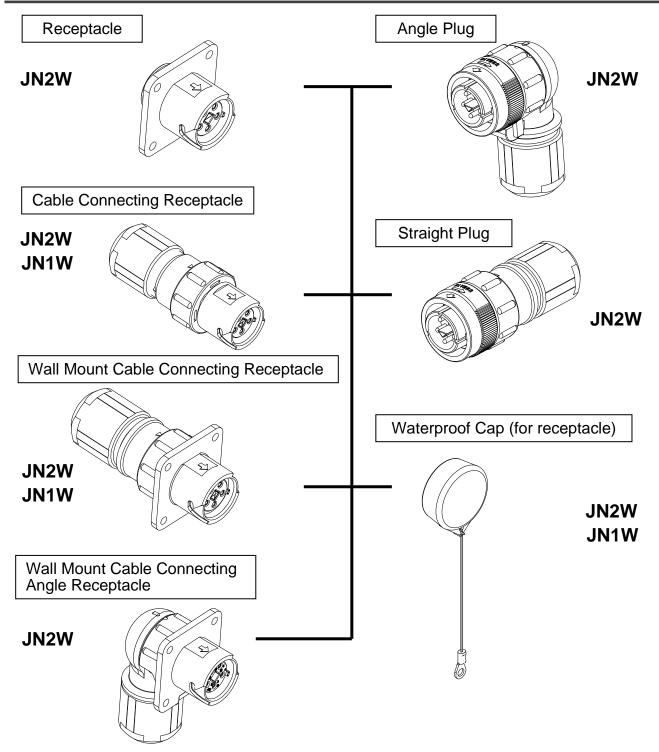


### **Small Circular Connector**

### CONNECTOR

MB-0178-5 December 2012

# JN1W / JN2W Series



This product series has been developed primarily for industrial device applications. It is available with either 5 contacts for power supply or 15 contacts for signal, and it is a larger size than the existing 4-contact and 10-contact JN1/JN2 Series. The 5-contact version is for 13 Amp, and the 15-contact version utilizes the same contacts (crimp) as that of the 10-contact version. This product series consists of waterproof circular connectors with a one-touch locking mechanism. (Patent and design registration applications have been filed). Please refer to MB-0226 for outdoor use JN2/W Series.

### **Features**

### JN1W

- 15-contact crimp type, available in cable connecting receptacle and flanged cable connecting receptacle versions.
- Easy and sure mating with push-in / twist-off type one-touch lock mechanism
- Waterproof and dustproof conforming to IP67 class.
- Superb environment resistant performance, such as vibration and oil resistance.
- Applicable to conduit mounting (attach O-ring to the connector to be waterproof).

#### JN2W

- Compatible with JN1W (15-contact), the robustness is significantly improved by using metal for the outer shell (breaking strength is tripled).
- Uses the same crimp contacts as that of the JN1.
- 15-contact: Receptacle is crimp connection
   Plug is crimp or solder connection
   (socket contact for plug can be selected as crimp or soldering)

5-contact: All solder connection

Note that 5-contact receptacle has a body grounding structure.

- 5-contact is a TUV certified product (application in process).
- Plug is available in straight and angle types. For angled type, the direction of the cable leader of the plug can be set in one of four directions in 90 degrees increments.
- For angled plug, 50.5 mm (5-contact) and 42.5 mm (15-contact) mating height from the panel surface.
- Waterproof and dustproof that conforms to IP67 class.
- Superb environment resistant performance, such as vibration and oil resistance.
- Applicable to conduit mounting (Attach O-ring to the connector to be waterproof).
- Mis-mating prevention key can be re-set in one of four positions (5-contact).

### **General Specifications**

### JN1W

	Specifications and Performance		
Item	15 pos. (cable connecting type, wall mount cable connecting type)		
Rated Current	3A/ pos. (#22 size contact)		
Rated Voltage	200 VAC		
Dielectric Withstanding Voltage	900 VAC (per minute)		
Insulation Resistance	1000 M ohm min. (DC500V energized )		
Waterproof	IP67		
Specification of Wire Connection	Crimp connection (AWG #20 to 28)		
Product Specification	JACS-5111		
Instruction Manual	JAHL-5119-4		
Durability	500 mating cycles		

Please refer to the drawings for each product for further information.

### JN2W

Item	Specifications and Performance				
No. of Contacts	15 position	5 position			
Rated Current	3A/ pos. (#22 size contact)	13A/ pos. (#16 size contact)			
Rated Voltage	200 VAC	400 VAC (pollution level 2, over-voltage category II)			
Dielectric Withstanding Voltage	900 VAC (per minute)	2000 VAC (per minute)			
Insulation Resistance	1000M ohm min. (DC500V energized)	1000M ohm min. (DC500V energized)			
Waterproof	IP67	IP67			
Specification of Wire Connection	Receptacle: Crimp connection 20 to 28 AWG Plug: Crimp connection 20 to 28 AWG Soldering connection 20 AWG max.	All Soldering connection (AWG #14 max.)			
Product Specification	JACS-5119	JACS-5119-4			
Instruction Manual	JAHL-5119-4	JAHL-5119-4			
Durability	500 mating cycles	500 mating cycles			

Please refer to the drawings for each product for further information. Please refer to MB-0226 for outdoor use JN2/W Series.

# Materials and Finishes

## JN1W

	Component	Material / Finish	
	Insulator	Synthetic resin	
	Assembly nut	Synthetic resin	
	Sraight endbell	Synthetic resin	
Cable Connecting Receptacle	O-Ring	Synthetic rubber	
riocopiacio	Bushing (*)	Synthetic rubber (color: black)	
	Grand nut	Synthetic resin	
	Pin contact (#22)	Copper alloy / Au plating	

	Component	Material / Finish
	Сар	Synthetic rubber
Waterproof Cap	Wire	Stainless steel
	Crimp terminal	Copper alloy / Sn plating

<sup>\*</sup> Waterproof cap (for receptacle) is the same for JN1W and JN2W.

# JN2W

	Component	Material / Finish			
Receptacle	Insulator	Synthetic resin			
	Shell	Zinc die-cast / Zinc plating			
	Contact	Copper alloy / Au plating (15 pos.),			
	Contact	Silver plating (5 pos.)			
	O-Ring	Synthetic rubber (5 pos.)			
	Mis-mating	Synthatia racin (F. nac.)			
	prevention key	Synthetic resin (5 pos.)			
	Insulator	Synthetic resin			
	Shell	Zinc die-cast / Zinc plating			
	Contact	Copper alloy / Silver plating (5 pos.)			
	Assembly nut	Zinc die-cast / Zinc plating (Angle endbell)			
Cable	Assembly nut	Synthetic resin			
Cable	Angle endbell	Synthetic resin			
Receptacle	Straight endbell	Synthetic resin			
Treceptacie	O-Ring	Synthetic rubber			
	Bushing (*)	Synthetic rubber (color: black)			
	Grand nut	Synthetic resin			
	Mis-mating	Synthotic rocin (F. p.c.)			
	prevention key	Synthetic resin (5 pos.)			
Plug	Cover insulator	Synthetic resin (15 pos.)			
	Insulator	Synthetic resin			
	Coupling nut	Zinc die-cast / Zinc plating			
	Assembly nut	Zinc die-cast / Zinc plating (Angle endbell)			
	Assembly nut	Synthetic resin (Straight endbell)			
	Angle endbell	Synthetic resin			
	Straight endbell	Synthetic resin			
	O-Ring	Synthetic rubber			
	Bushing (*)	Synthetic rubber (color: black)			
	Grand nut	Synthetic resin			
	Spring	Stainless steel			
	Spring pin	Copper alloy / Ni plating (15 pos.)			
	Contact	Copper alloy/ Au plating (15 pos.),			
	Contact	Silver plating (5 pos.)			
	Mis-mating	Synthetic resin (5 pos.)			
	prevention key				

<sup>\*</sup>The modification code shown on the part number stands for the applicable wire. (JN1W, JN2W common use)

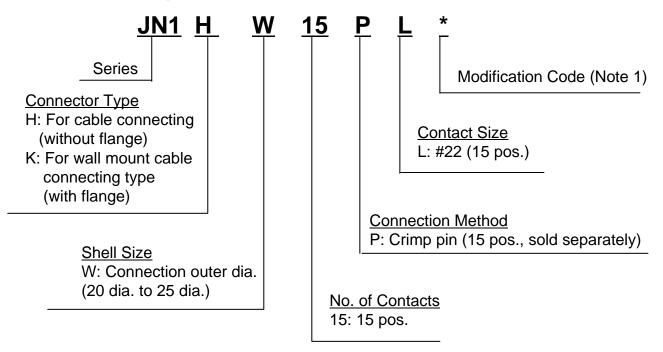
Please refer to the list below for part number and applicable cable.

Madification Code	Applicable Cable	
Modification Code	5 pos., 15 pos.	
1	8 to 10 Dia.	
2	10 to 12 Dia.	
3	4 to 6 Dia.	

## **Ordering Information**

### JN1W

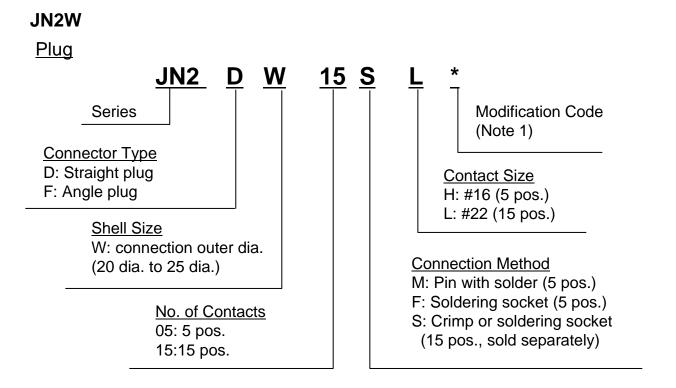
### Cable Connecting Receptacle



Note1 The modification code meaning is different for each product. Please refer to drawing of each product for details.

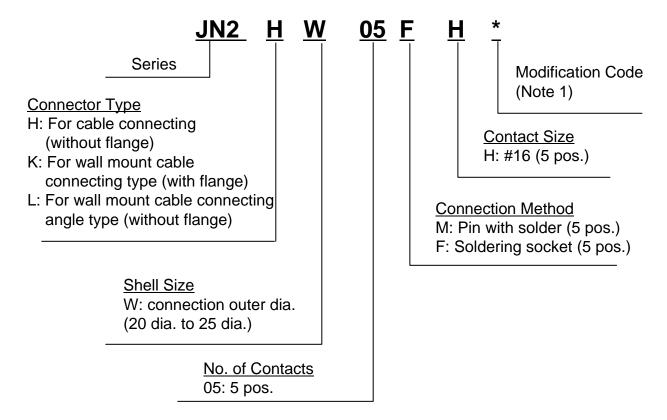
### JN2W Receptacle JN2 15 P W Series Modification Code (Note 1) Connector Type A: Panel attached Contact Size receptacle H: #16 (5 pos.) L: #22 (15 pos.) Shell Size W: connection outer dia. **Connection Method** (20 dia. to 25 dia.) M: Pin with solder (5 pos.) F: Soldering socket (5 pos.) P: Crimp pin (15 pos., sold separately) No. of Contacts 05: 5 pos. 15:15 pos.

Note1 The modification code meaning is different for each product. Please refer to drawing of each product for details.



Note1 The modification code meaning is different for each product. Please refer to drawing of each product for details.

# JN2W Cable Connecting Receptacle



Note1 The modification code meaning is different for each product. Please refer to drawing of each product for details.

# Ordering Information

## JN1W 15-Contact

	No. of Cont acts	Туре	Part Number	SJ Drawing	Performance / Shape
	15	Cable Connecting Receptacle	JN1HW15PL1	SJ107690	Waterproof (when mated), crimp pin (sold separately), cable dia. 8 to 10
JN1W	13	Wall Mount Cable Connecting Receptacle	JN1KW15PL1	SJ107691	Waterproof (when mated), crimp pin (sold separately), cable dia. 8 to 10
Waterproof Cap		JN2-AW-DC1	SJ108228	JN1, 2W-15 pos., JN2W-5 pos. for receptacle, IP67, with wire	

<sup>\*</sup> Uses the same contact as JN1.

# **JN2W 15-Contact**

	No. of Cont acts	Туре	Part Number	SJ Drawing	Performance / Shape
		Receptacle	JN2AW15PL1	SJ105327	Waterproof (when mated), crimp pin (sold separately)
JN2W	15	Straight Plug	JN2DW15SL1	SJ105815	Waterproof (when mated), crimp or soldering socket (sold separately) cable dia. 8 to 10
JINZVV	Angle Plug		JN2FW15SL1	SJ105328	Waterproof (when mated), crimp or soldering socket (sold separately) cable dia. 8 to 10
	Waterproof Cap		JN2-AW-DC1	SJ108228	JN1, 2W-15 pos., JN2W-5 pos. for receptacle, IP67, with wire

<sup>\*</sup> Uses the same contact as JN1.

# Ordering Information

# **JN2W 5-Contact**

	No. of Cont acts	Туре	Part Number	SJ Drawing	Performance/ Shape
		Decented	JN2AW05FH1	SJ107967	Waterproof (when mated), solder socket body grounding structure
		Receptacle	JN2AW05MH1	SJ108150	Waterproof (when mated), solder pin body grounding structure
		Cable Connecting	JN2HW05FH1	SJ107970	Waterproof (when mated), solder socket cable dia. 8 to 10, body grounding structure
		Receptacle	JN2HW05MH1	SJ108152	Waterproof (when mated), solder pin cable dia. 8 to 10, body grounding structure
			JN2KW05FH1	SJ107969	Waterproof (when mated), solder socket cable dia. 8 to 10, body grounding structure
	Wall Mount Cable Connecting Receptacle  Wall Mount Cable Connecting Angle Receptacle  Straight Plug	Cable Connecting	JN2KW05FH2	SJ107969	Waterproof (when mated), solder socket cable dia. 10 to 12, body grounding structure
		JN2KW05MH3	SJ108151	Waterproof (when mated), solder pin cable dia. 4 to 6, body grounding structure	
JN2W		Wall Mount Cable Connecting Angle	JN2LW05FH1	SJ109972	Waterproof (when mated), solder pin cable dia. 8 to 10, body grounding structure
			JN2DW05MH1	SJ107971	Waterproof (when mated), solder pin cable dia. 8 to 10
		Straight	JN2DW05MH2	SJ107971	Waterproof (when mated), solder pin cable dia. 10 to 12
		Plug	JN2DW05MH3	SJ107971	Waterproof (when mated), solder pin cable dia. 4 to 6
			JN2DW05FH1	SJ108153	Waterproof (when mated), solder socket cable dia. 8 to 10
	Anada Dive	JN2FW05MH1	SJ107972	Waterproof (when mated), solder pin cable dia. 8 to 10	
		Angle Plug	JN2FW05FH1	SJ108154	Waterproof (when mated), solder socket cable dia. 8 to 10
	Waterproof Cap		JN2-AW-DC1	SJ108228	JN1, 2W-15 pos., JN2W-5 pos. for receptacle, IP67, with wire

	No. of Cont acts	Туре	Conne ction Type	Packaging	Part Number	SJ Drawing	Performance / Shape
					JN1-22-20S-R-PKG100	SJ035503	20-21AWG Outer Dia. 1.5 max.
				In pieces (100 pcs.)	JN1-22-22S-PKG100	SJ035503	21-25AWG Outer Dia. 1.5 max.
			Crimp		JN1-22-26S-PKG100	SJ035503	26-28AWG Outer Dia. 1.1 max.
			Chilip		JN1-22-20S-R-10000	SJ035504	20-21AWG Outer Dia. 1.5 max.
		Socket Contact		In reels (10, 000 pcs.)	JN1-22-22S-10000	SJ035504	21-25AWG Outer Dia. 1.5 max.
	1 15 1			JN1-22-26S-10000	SJ035504	26-28AWG Outer Dia. 1.1 max.	
JN1W		Solder	In pieces	JN1-22-22F-PKG100	SJ109855	In pieces (100 pcs.), 20AWG max. Outer Dia. 1.5 max.	
JN2W		ing		JN1-22-22F-PKG10	SJ109855	In pieces (10 pcs.), 20AWG max. Outer Dia. 1.5 max.	
					JN1-22-20P-R-PKG100	SJ037430	20-21AWG Outer Dia. 1.5 max.
				In pieces (100 pcs.)	JN1-22-22P-PKG100	SJ037430	21-25AWG Outer Dia. 1.5 max.
	Pin Contact Crimp	Crimp		JN1-22-26P-PKG100	SJ037430	26-28AWG Outer Dia. 1.1 max.	
		In reels	JN1-22-20P-R-10000	SJ037431	20-21AWG Outer Dia. 1.5 max.		
				(10, 000 pcs.)	JN1-22-22P-10000	SJ037431	21-25AWG Outer Dia. 1.5 max.
					JN1-22-26P-10,000	SJ037431	26-28AWG Outer Dia. 1.1 max.

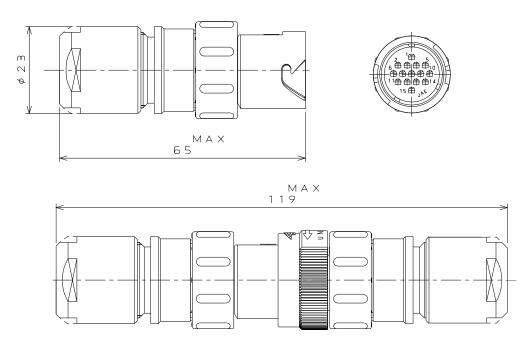
Note 1: Contact for 15-contact type JN1W and JN2W is same as JN1.

Note 2: Contact removal tool (Part Number: ET-JN1) is also available.

Please refer to the connector handling instructions concerning removal.

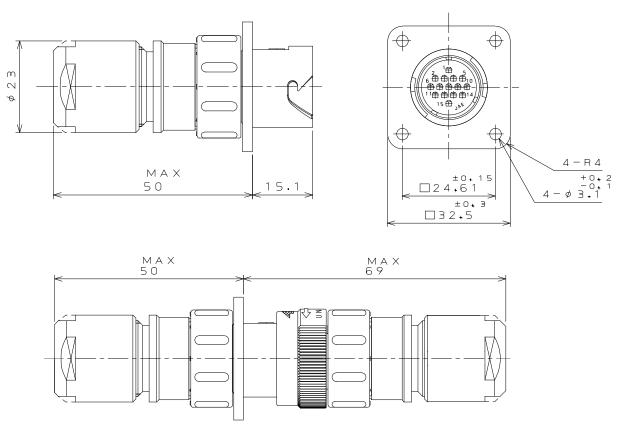
# JN1W 15-Contact

■ Cable Connecting Receptacle JN1HW15PL\*



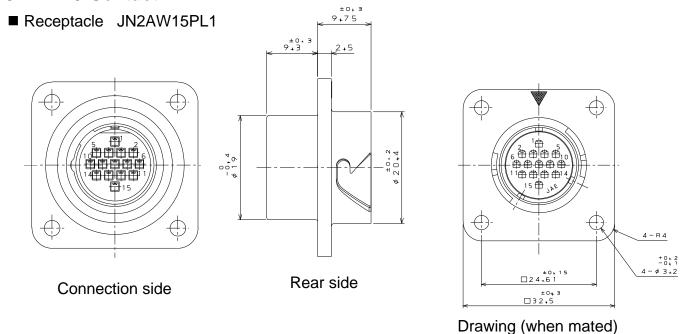
Drawing (when mated)

■ Wall Mount Cable Connecting Receptacle JN1KW15PL\*

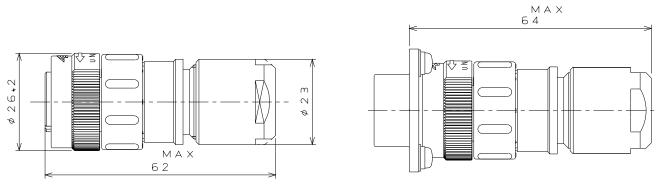


Drawing (when mated)

### JN2W 15-Contact

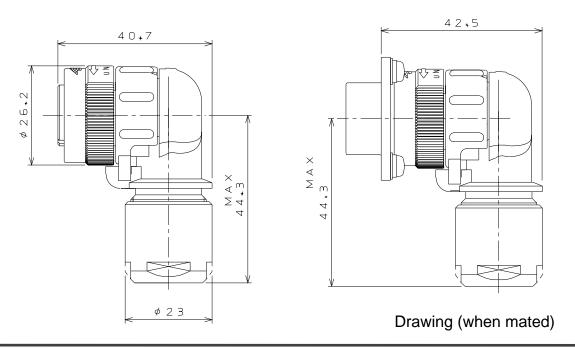


■ Straight Plug JN2DW15SL\*



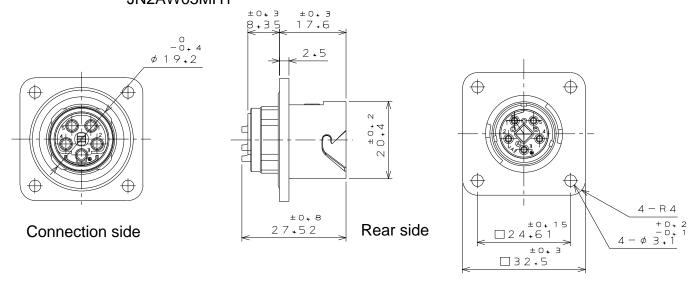
Drawing (when mated)

■ Angle Plug JN2FW15SL\*

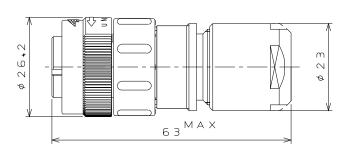


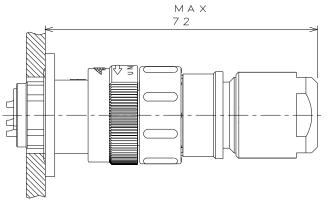
### **JN2W 5-Contact**

# ■ Receptacle JN2AW05FH1 JN2AW05MH1



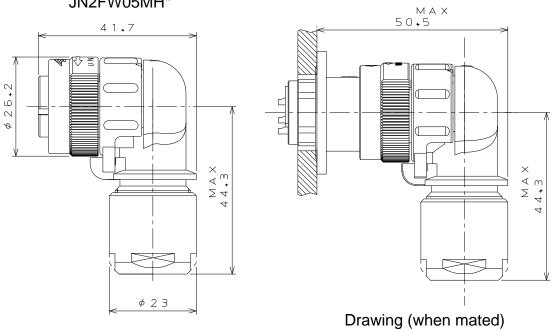
■ Straight Plug JN2DW05FH\* JN2DW05MH\*





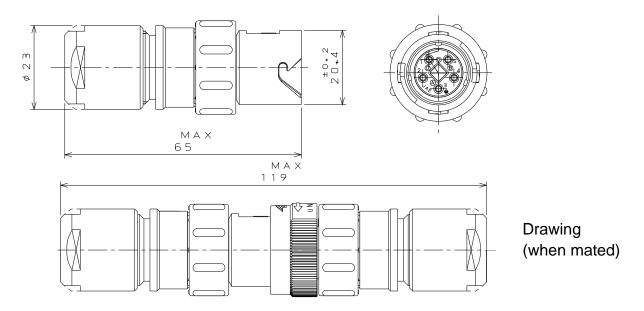
Drawing (when mated)

# ■ Angle Plug JN2FW05FH\* JN2FW05MH\*

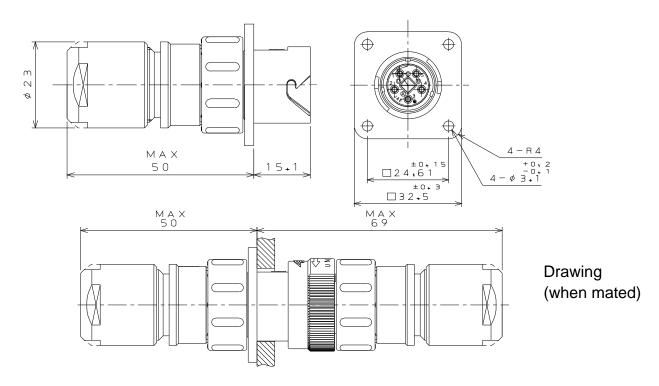


## **JN2W 5-Contact**

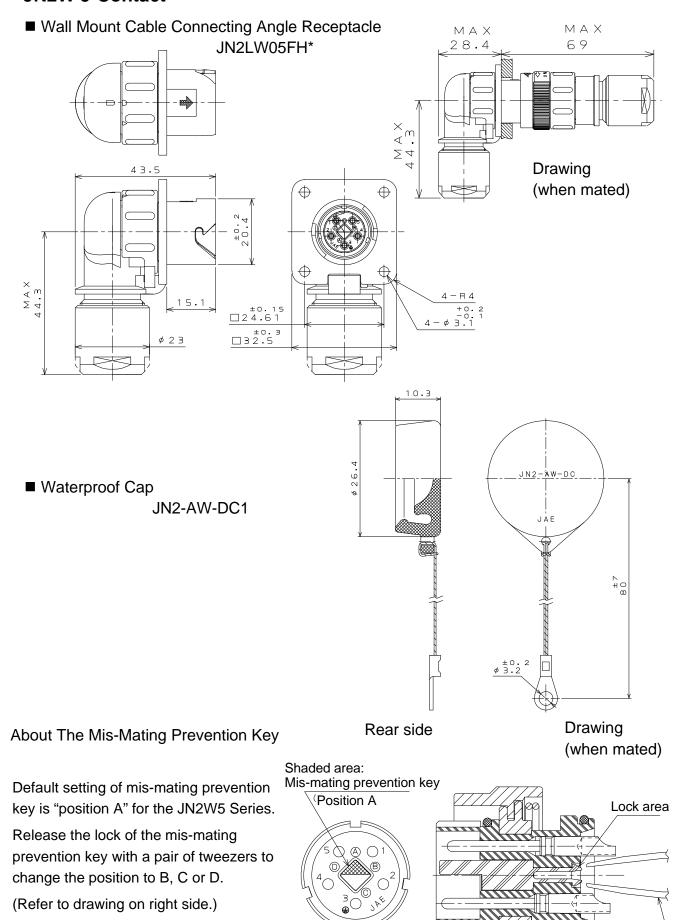
■ Cable Connecting Receptacle JN2HW05FH\* JN2HW05MH\*



■ Wall Mount Cable Connecting Receptacle JN2KW05FH\* JN2KW05MH\*



### JN2W 5-Contact



Pinch with tweezers

### Crimp Contact Part Number and Applicable Wires and Tooling

Type of Tool	Instruction Manual for Tooling	Applicable Tooling	Applicable Wire	Outer Diameter	Part Number of Applicable Contact (Note 1)
		CT150-2-JN1-D	20, 21AWG	Dia. 1.3 to 1.5	JN1-22-20*-R-PKG100
Hand	T700253	C1150-2-JN1-D	25AWG	Dia. 0.8 to 1.0	JN1-22-22*-PKG100
Crimp	1700255	CT150-2-JN1-E	21, 23AWG	Dia. 1.0 to 1.5	JN1-22-22*-PKG100
contacts in pieces)			25AWG	Dia. 0.8 to 1.0	JN1-22-22 -PNG100
pieces)	T700238	CT150-2-JN1-B	22, 24AWG	Dia. 1.0 to 1.3	JN1-22-22*-PKG100
	1700236		26, 28AWG	Dia. 0.8 to 1.0	JN1-22-26*-PKG100
Semi- Automatic Crimp	T703294	350-JN1-2C (Old model) Note 4	20 to 28AWG	Dia. 0.8 to 1.5	JN1-22-20*-R-10000 JN1-22-22*-10000
(for reel contacts)	`   T702/12   000E		ZOAVVG		JN1-22-26*-10000

- Note 1: The \* in the part number will stand for P: Pin contact, S: Socket contact.
- Note 2: Contact removal tool (Part Number: ET-JN1) is also available. Please refer to the connector handling instructions concerning removal.
- Note 3: Please contact us concerning connection tool, contact removal tool and the RoHS compliance of tools for the JN1W and 2W series.
- Note 4: Part number for new model is 3502-JN1-2C.

  Please note that production of the old model was stopped in March 2009.

### ■ Suggested Conduit

Part Number	Application
N2KY20-SP491 (for SANFLEKI ROBO)	Flexible resin
KMKYP16-SP492 (for KEIFLEX)	Flexible metal

Please consult with Sankei Seisakusho regarding use of conduit.

**Notice:** Products shown in this brochure are made for the applications listed below. However, if the above-mentioned products are to be used in aerospace devices, marine cable-connection devices, atomic power control systems, medical equipment for life-support systems, or any other specific application requiring extremely high reliability, please contact JAE for further information.

Recommended applications: Computers, Office machines, Measuring devices, Telecommunication devices (Terminals, Mobile devices), AV devices, Household applications, FA devices, etc.

#### Japan Aviation Electronics Industry, Limited

Product Marketing Division

Aobadai Building, 3-1-19, Aobadai, Meguro-ku, Tokyo 153-8539

Phone: +81-3-3780-2882 FAX: +81-3-3780-2897

<sup>\*</sup> The specifications in this brochure are subject to change without notice. Please contact JAE for information.

# **Mouser Electronics**

**Authorized Distributor** 

Click to View Pricing, Inventory, Delivery & Lifecycle Information:

JAE Electronics:

JN2AW05FH1 JN2DW05MH1 JN2FW05FH1