Model 44

Cermet Trimming Potentiometer



Features:

- Space saving SMD package for the most compact board designs
- Sealed to withstand aggressive water wash
- Long life—set and forget construction
- BI quality and reliability
- Available in top and side adjustment versions and J-Hook or gull wing termination



Applications:

Consumer electronics

- Any application requiring adjustability or calibration
- Medical

Electrical

Standard resistance range	10 Ohms to 2 Megohms			
Standard resistance tolerance	±10% (<100 Ohms = ±20%)			
Input voltage	300 Vdc max. or rms not to exceed power rating			
Slider current	100 mA max. or within rated power, whichever is less			
Power rating	0.25 Watts at 85°C derating to 0 at 150°C			
End resistance	1% or 2 Ohms max., whichever is greater			
Actual electrical travel	9 turns nominal			
Dielectric strength	600 Vrms			
Insulation resistance	1,000 Megohms minimum			
Resolution	Essentially infinite			
Contact resistance variation	1% or 3 Ohm max., whichever is greater			

Environmental

Seal	85°C Fluorinert® (No Leaks)		
Temperature coefficient	±100 ppm/°C (<100 Ohms = ±250 ppm/°C)		
Operating temperature range	-65°C to +150°C		
Thermal shock	Five cycles –65°C to +150°C (2% ΔRT, 1% ΔVR)		
Moisture resistance	Ten 24 hour cycles (2% ΔRT, IR 10 Megohms min.)		
Shock	6 ms saw-tooth, 100 G's (1% ΔRT, 1% ΔVR)		
Vibration	20 G's, 10 to 2,000 Hz (1% ΔRT, 1% ΔVR)		
Rotational life	200 cycles (3% ΔRT, 1% CRV)		
Load life	1,000 hours at 85°C & 0.25 Watts (2% ΔRT, 1% CRV)		
Resistance to solder heat	260°C for 10 sec. (1% ΔRT)		
Temperature exposure	215°C for 3 min. maximum (1% ΔRT)		
Solderability	Per MIL-STD-202, method 208		

Issue C 04/2019 Page 1

Cermet Trimming Potentiometer



Mechanical

Mechanical stops	Clutch action, both ends
Torque, starting	3 ozin. max. (0.021 N-m)
Weight	0.01 oz. nominal (0.3 grams)

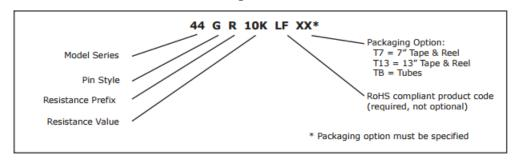
Packaging

Standard: Embossed Tape & Reel. All units oriented with #1 pin to the right of the direction of feed.

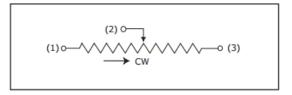
	13" Reel			7" Reel		
	Pin Style	G & J	\mathbf{W}	G & J	\mathbf{W}	
Tape	Width =	12 mm	16 mm	12 mm	16 mm	
	Sprocket =	4 mm pitch	4 mm pitch	4 mm pitch	4 mm pitch	
	Capacity =	1,000 units	1,000 units	500 units	250 units	
Reel	Diameter =	13" (330.2 mm)		7" (178 mm)		

Option: Anti-static tubes. All units oriented with #1 pin to same side. Tube capacity = 100 units.

Ordering Information



Circuit Diagram

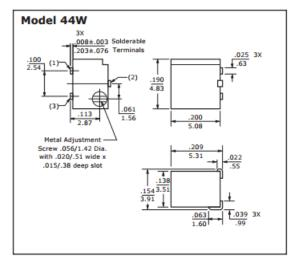


Model 44

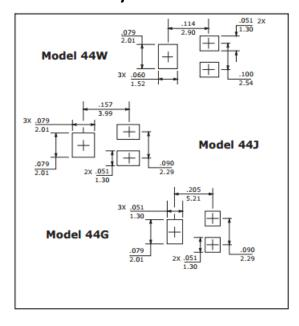
Cermet Trimming Potentiometer



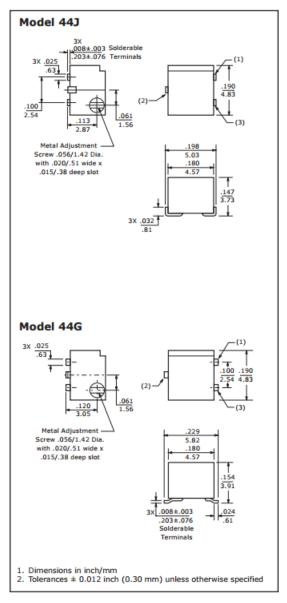
Top Adjustment



Solder Pad Layout



Side Adjustment



Standard Resistance Values

10	100	1K	10K	50K	250K	2Meg
20	200	2K	20K	100K	500K	
50	500	5K	25K	200K	1Meg	

Issue C 04/2019 Page 3