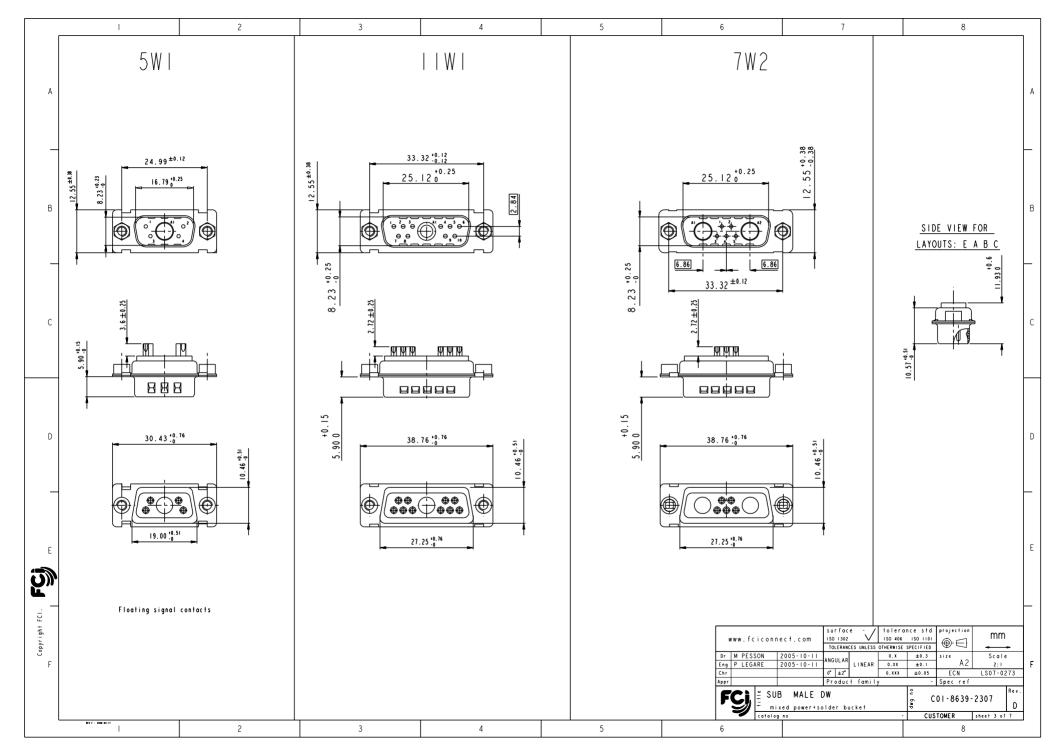
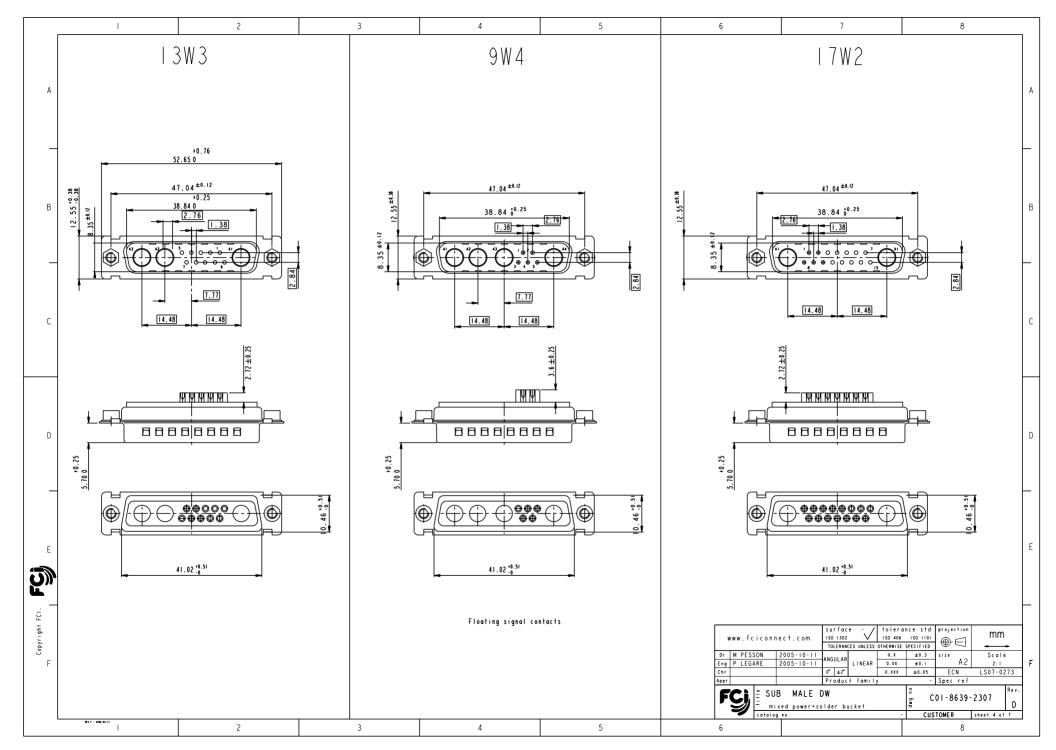
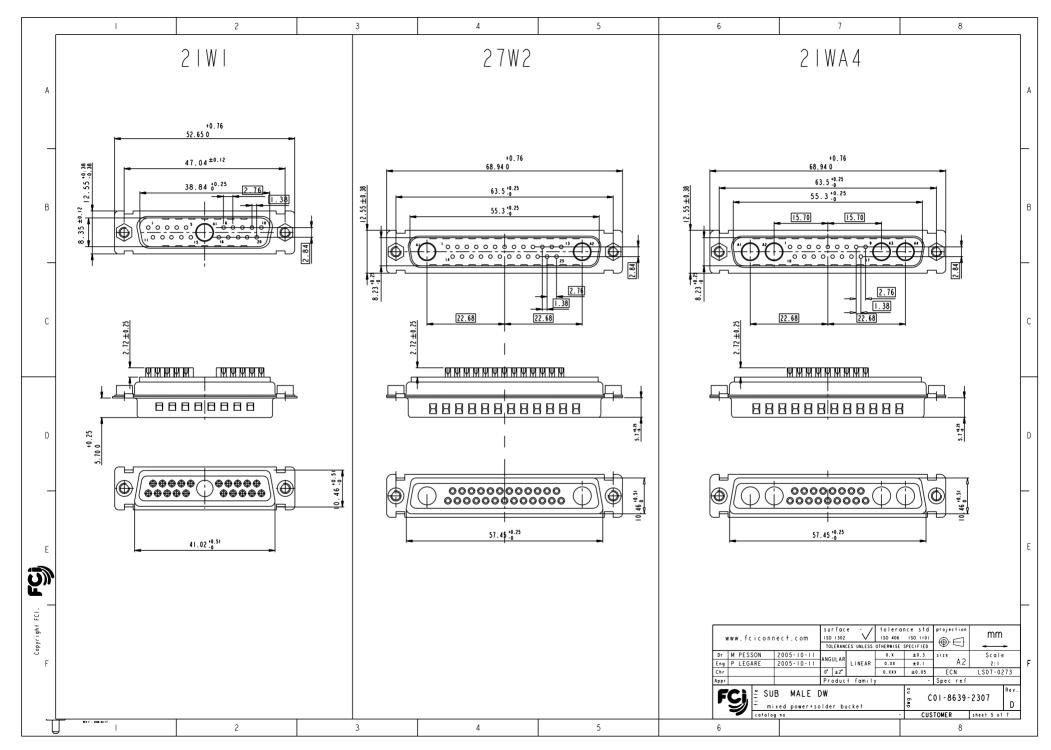
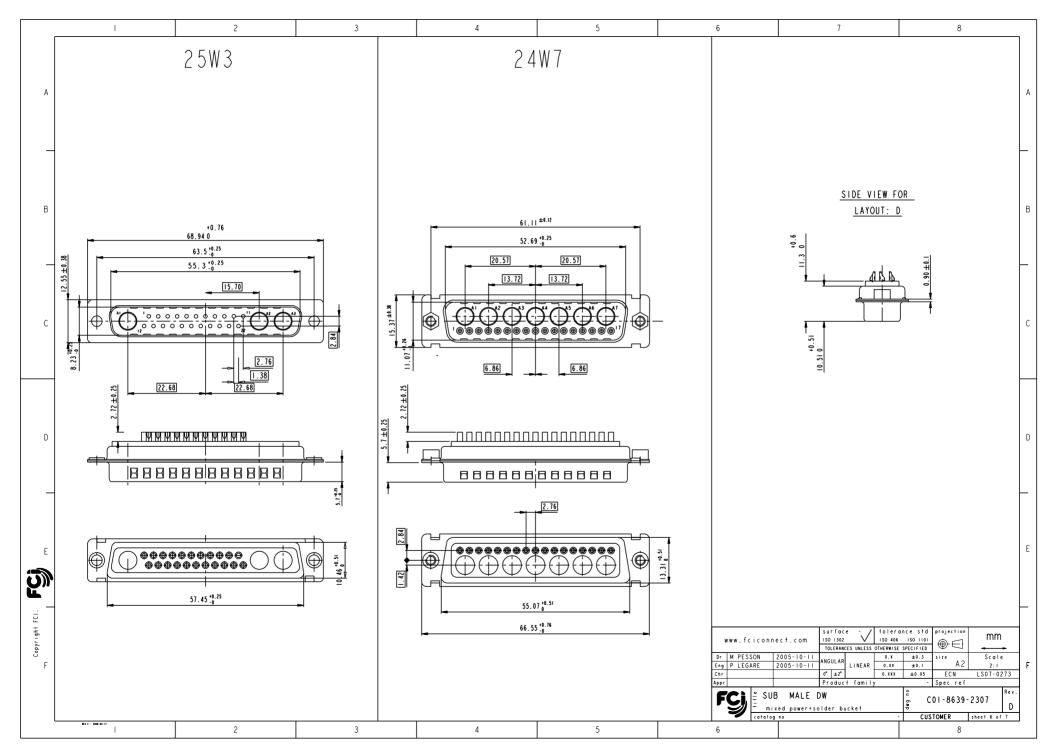


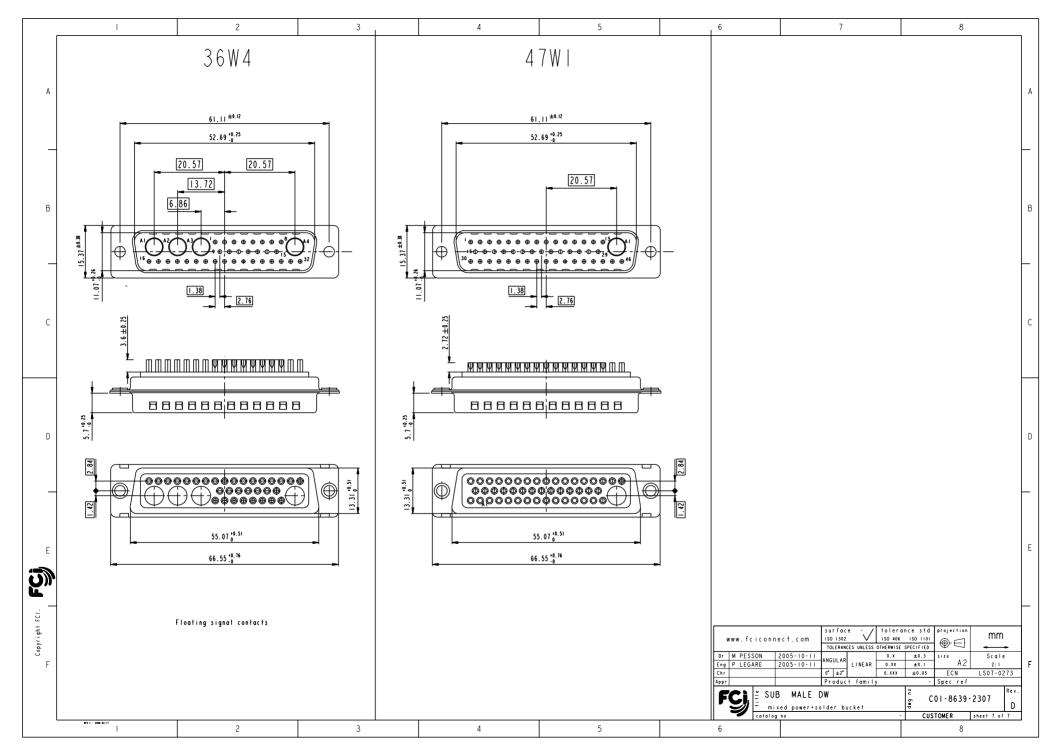
		2	3	4	5	6	7	8
A		+0.2 1.30 -0.1 she11s 9-15-25-37	1.70 moxi shell 50					A
В								В
_		FRONT ACCESSORY PCB ACCESSORIES	Blank without A without	L insert M3 O insert UNC 4 A without	. 40			_
C		PART NUMBER D*xWxPA00LF D*LxWxPA00LF D*OxWxPA00LF	UNMATINGS AC 200 - 200 ii	RONT PCB CESSORY ACCESSORIES without without nsert M3 without sert UNC 4.40 without	shell size • E A A	LAYOUTS xWx 5WI 1IWI 7W2		c
D		D • x W x P 0 4 3 A 0 0 L F D • L x W x P 0 4 3 A 0 0 L F D • O x W x P 0 4 3 A 0 0 L F	500 i	without without nsert M3 without sert UNC 4,40 without	A B B B B	2 I W I I 7W2 I 3W3 9W4		D
_					C C C	25W3 2IWA4 27W2		_
<b>.</b>					D D D	4 7 W I 2 4 W 7 3 6 W 4		Ε
Copyright FCL.					SCALE :		sct.com <u>Iso 1302</u> <u>V</u> <u>Iso 40</u> <u>TOLERANCES UNLESS OTHERNES</u> <u>2005-10-11</u> <u>ANGULAR</u> <u>I.NEAR 0.xxx</u> <u>0' toduct family</u> <b>MALE DW</b> red power+solder bucket	±0.3 size Scale ±0.1 A2 2:1 F
	KY 7 - 2004-04-17	2	3	4	5	6		8











## **Mouser Electronics**

Authorized Distributor

Click to View Pricing, Inventory, Delivery & Lifecycle Information:

## FCI / Amphenol:

DA11W1PA00LF DA7W2PA00LF DAL11W1P043A00LF DAO7W2PA00LF DB13W3PA00LF DB17W2PA00LF DB21W1PA00LF DB9W4PA00LF DBL13W3PA00LF DB013W3PA00LF DB017W2PA00LF DC21WA4PA00LF DC25W3PA00LF DC27W2PA00LF DD24W7PA00LF DD36W4PA00LF DA7W2P043A00LF DAL7W2PA00LF DB13W3P043A00LF DDL24W7PA00LF DE5W1PA00LF DD47W1PA00LF DAO7W2P043A00LF DBL9W4P043A00LF DB09W4PA00LF DE5W1P043A00LF DEL5W1P043A00LF DD024W7P043A00LF DB17W2P043A00LF