

# WIREMOLD® 400/800/2300 Series™ Raceway

# Low Profile Design Combines Functionality With Aesthetics Ideal for Low Voltage and Power Applications

400, 800, 2300 and 2300BACD Series™ Raceway, are a family of low-profile raceways that are designed for communication or power applications. 400, 800 and 2300 Raceway offer a single channel for either communication or power. And when power and low voltage services are both needed in a single raceway, the divided 2300BACD Raceway with it's low-profile design, is an easy-to-install option.

400,800,2300 and 2300BACD Raceways are an ideal solution for use in classrooms, offices, hospitality applications, or anywhere a small, secure, low profile raceway is needed.



2300D Series Raceway in a typical office application.

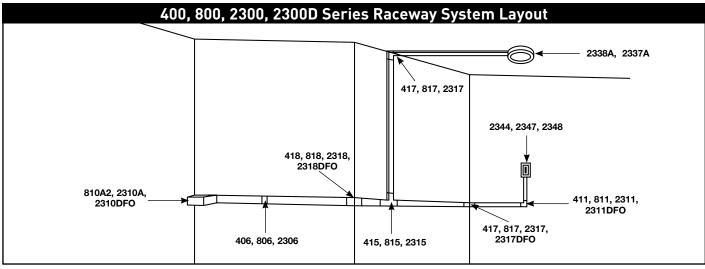
# FEATURES & BENEFITS

- Accommodates communication and/or power wiring. Can be used for communications, computer lines, surveillance systems, fire alarms, outlets, and more.
- Available in three sizes. 400, 800, and 2300 sizes provide flexibility for meeting a variety of capacity and space requirements. Perfect for most small drops and horizontal runs to work stations.
- Durable, textured PVC construction. Available in ivory or white finish to blend with any decor. Also paintable using latex paint. Consult factory for custom color options.
- Single- and dual-compartment low profile design. Provides functionality and flexibility with aesthetics for single- or dual-service applications.
- Adhesive backing for low voltage (under 50V) applications. Allows base to be pressed onto mounting surface. Speeds installation.
- Lightweight and easy to handle. Saves time and labor costs. Standard 5' (1.525m) raceway lengths can be easily installed by one person. Custom lengths up to 10' (3.05m) are also available.

- **Divided FiberReady® fittings.** For use with 2300BAC and 2300BACD. Full capacity fittings provide 2" (51mm) bend radius.
- Over-the-raceway box for 2300 and 2300D. Boxes mount over continuous run of raceway base eliminating the need to cut raceway when locating devices.
- Sure-Snap® boxes for 2300BACD. Provides flush look and ease of installation.
- Snap-on cover. Provides security with access to wiring for changes or additions.
- Datacom connectivity options. Accepts industry standard and proprietary devices from a wide range of manufacturers to provide a seamless and aesthetically pleasing interface for voice, data, audio, and video applications at the point of use.
- cULus Listed. File E90378 Raceway, E90377 Fittings.



Download this product's PEP ecopasport environmental product declaration at www.legrand.us/resources-and-downloads. This declaration conforms with ISO 14025 and 14040 and is in alignment with EN 15804.



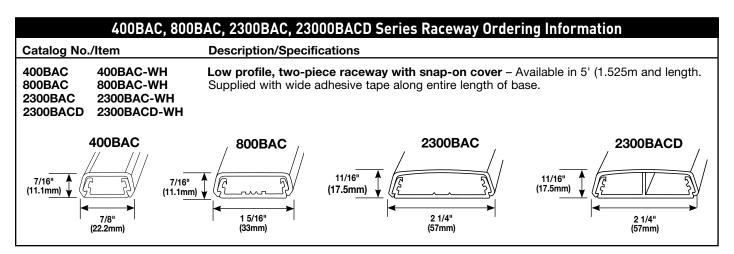
NOTE: Illustration shows product applications only. 2315 Tee Fitting cannot be used with 2300D Divided Raceway.

400, 800, 2300, 2300D Raceway Series Wire Fill Capacities for Power						
WIRE SIZE THHN/THWN	O. Inches	.D. (mm)	400BAC	NUMBER OF 800BAC	CONDUCTORS 2300BAC	2300BACD <sup>†</sup>
14 AWG	0.111	(2.8)	5	6	15	7
12 AWG	0.130	(3.3)	3	5	14	6
10AWG	0.164	(4.2)	0	4	12	5

	400, 800, 2300, 2300D Raceway Series Wire Fill Capacities for Communications						
		O.D			40% FILL*		
	CABLE/WIRE SIZE	inches	(mm)	400	800	2300	2300D <sup>†</sup>
UNSHIELDED	4-Pair, 24 AWG Cat. 3	0.190	(4.8)	1	3	11	5
TWISTED PAIR	4-Pair, 24 AWG Cat. 5e 4-Pair. 24 AWG Cat. 6	0.210 0.250	(5.3) (6.3)	1 1	3 2	9	4 3
	4-Pair, 24 AWG Cat. 6a** 25-Pair, 24 AWG	0.354 0.410	(9.0) (10.4)	0	1	3	1
COAXIAL	RG6/U	0.410	(6.9)	0	1	5	2
FIBER	Zip Cord 0.118 x 0.157 Round 4 Strand Fiber	(3 x 6) 0.187	1 (4.8)	3	12	6 12	6
	Round 6 Strand Fiber	0.167	(6.5)	1	2	6	3

<sup>\*</sup> Wire capacity is reduced to allow for proper conductor bend radius and maximum permissible heat rise.

<sup>†</sup> each compartment.



<sup>\*\*</sup> Category 6 augmented (6a) cable for 10 gigabit ethernet – max allowed cable diameter per addenda No. 11 ANSI TIA/EIA 568-B.2.

# 400, 800, 2300, 2000D Series Fittings Ordering Information

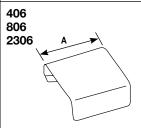
#### Catalog No./Item

#### **Description/Specifications**

400WC 800WC 2300WC

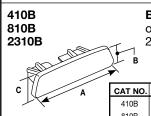
Wire Clip - For holding conductors in place.

CAT NO.		Α
400WC1	/2"	(12.7mm)
800WC	1"	(25mm)
2300WC	1"	(25mm)



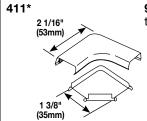
Cover Clip - For covering joint where two pieces of 400BAC, 800BAC or 2300BAC Series Raceway cover come together.

CAT NO.	Α
406	13/16" (20.6mm)
806	1" (25mm)
2306	2" (51mm)



Blank End Fitting - For closing open end of 400BAC, 800BAC, or 2300BAC Raceway Series.

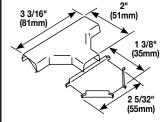
CAT NO.	Α		В		С	
410B	13/16"	(20.6mm)	1/2"	(12.7mm)	3/8	(9.5mm)
810B	1 1/4"	(32mm)	1/2"	(12.7mm)	3/8	(9.5mm)
2310B	2 1/4"	(57mm)	1"	(25mm)	3/8	(9.5mm)



90° Flat Elbow - For right angle turns on same surface.



Tee - For branches at right angles.





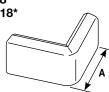
Internal Elbow - For surfaces at right angles.

NOTE: No suffix denotes ivory finish. Add "-WH" suffix for white finish.

For 2300BAC and 2300BACD Raceway must be mitered to use 2311 and 2318. 2315 cannot be used in divided raceway.

## Catalog No./Item

#### 418 818 2318\*



# **Description/Specifications**

#### 90° External Elbow - For right angle turns around external corners.

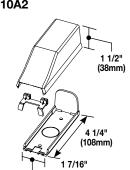
CAT NO.	Α			
418	11/2	(38mm)		
818	2"	(51mm)		
2318	2 1/2"	(64mm)		

PVC-1



**PVC Cutter** - Regular duty cutter. Ideal for use with small nonmetallic raceway.





(37mm)

Entrance End Fitting - For connecting 400 or 800 Series Raceway with 1/2" trade size conduit or armored cable. 1/2" trade size KO on end and bottom.

811



90° Flat Elbow - For right angle turns on same surface.

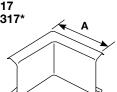
CAT NO.	Α
811	2 1/2" (64mm)
2311	4 3/16" (106mm)



Tee - For right angles turns on same surface.

CAT NO 4 1/8" (105mm) 2 3/4" (70mm) 815 6" (152mm) 4 1/8" (105mm) 2315

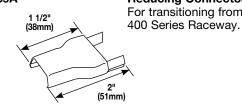




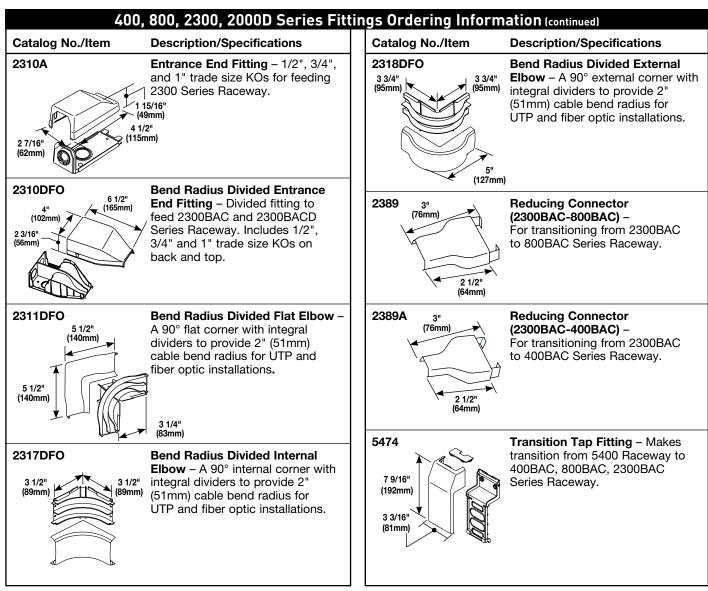
Internal Elbow - For surfaces at right angles.

CAT NO.	Į.	4
817	2"	(51mm)
2317	2 1/2"	(64mm)

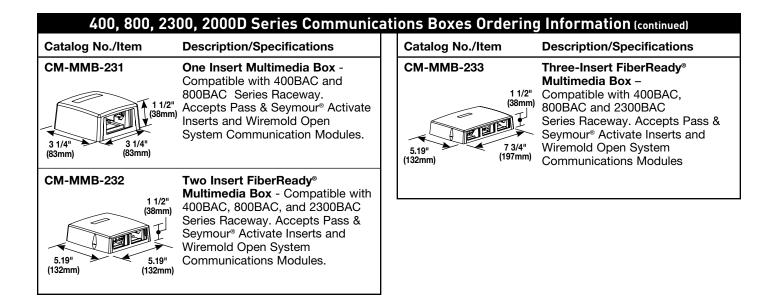
#### 889A



Reducing Connector (800-400) -For transitioning from 800 to



NOTE: No suffix denotes ivory finish. Add "-WH" suffix for white finish.



# 400, 800, 2300 Series Raceway Sure-Snap® Device Boxes

- Interchangeable covers and bases. Provides installation flexibility.
- Large knockout. Accommodates many cable types and quantities.
- Cover removes easily. One twist of a screwdriver removes the cover for fast changes.
- No screws to assemble. The secure snap assembly requires fewer tools and parts, which means a shorter installation time.



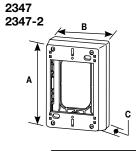
Sure-Snap Device Boxes are available in a variety of sizes and depths.

# 400, 800, 2300 Series Raceway Sure-Snap® Device Boxes Ordering Information (For Non-Divided Raceways)

# Catalog No./Item **Description/Specifications** 2344 Extra Deep Device Box -2344-2

2344 one-gang, 2344-2 two-gang. 2344-2 base has rectangular KO to enable extension from existing single-gang flush wall box and 1/2" and 1" trade size concentric KOs. Accepts NEMA Faceplates

CAT #	GANG(s)	Α	В	С
2344	1	4 3/4" (121mm)	3" (76mm)	2 3/4" (70mm)
2344-2	2	4.3/4" (121mm)	4 7/8" (124mm)	2 3/4" (70mm)



Device Box - 2347 one-gang, 2347-2 two-gang. For standard switches and devices. 2347 and 2347-2 Bases have rectangular KO to enable extension from existing flush wall box and 1/2" and 1" trade size concentric KOs. Accepts NEMA Faceplates

CAT #	GANG(S)	Α	В	С
2347	1	4 3/4" (121mm)	3" (76mm)	1 3/8" (35mm)
2347-2	2	4 3/4" (121mm)	4 7/8" (124mm)	1 3/8" (35mm)

NOTE: No suffix denotes ivory finish. Add "-WH" suffix for white finish.

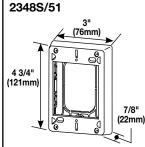
All single-gang bases have a rectangular knockout on the base.

Catalog	No./Item
2348 2348-2 2348-3	/ <u>B</u>
A	C

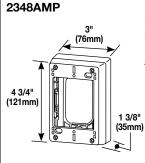
## **Description/Specifications**

Deep Device Box - 2348 one-gang, 2348-2 two-gang, 2348-3 three-gang. For deeper switches and devices. 2348, 2348-2, and 2348-3 Bases have rectangular KO to enable extension from existing flush wall box and 1/2" and 1" concentric KOs. Accepts NEMA Faceplates.

CAT #	GANG(S)	Α	В	С
2348	1	4 3/4" (121mm)	3" (76mm)	1 3/4" (35mm)
2348-2	2	4 3/4" (121mm)	4 7/8" (124mm)	1 3/4" (44mm)
2348-3	3	4 3/4" (121mm)	7" (178mm)	1 3/4" (44mm)



#### Shallow Device Box/ Extension Box - For shallow switches and receptacles. Base has rectangular KO. Accepts NEMA Faceplates.



**Magnetic Deep Device Box** (with Grommet) - For deeper switches and devices. Magnetic backing. Base has rectangular KO. Accepts NEMA Faceplates

400, 800, 2300 Series Raceway Round Fixture Boxes for Non-Divided Raceway Ordering Information								
Item	Description	Cat. No.	Diameter	Depth	Specifications			
0	Blank Cover	2336	4 1/2" (114mm)	_	Use with any round nonmetallic device box to convert into junction box.			
	Round Extension Box	2337A	5 1/2" (140mm)	1" (25mm)	For hanging fixtures, smoke/fire alarms and other security devices with 3 1/2" (89mm) or 4 1/16" (103mm) mounting centers. 5 1/2" (140mm) diameter with open base. Not for use with ceiling fans.			
	Fixture Box	2338A	5 1/2" (140mm)	1" (25mm)	For hanging smoke/fire alarms and other security devices with 3 1/2" (89mm) or 4 1/16" (103mm) mounting centers. Not for use with ceiling fans.			

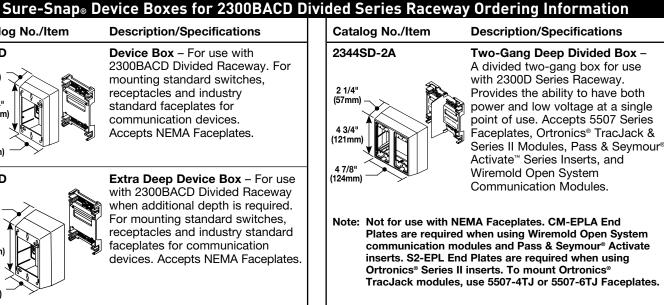
NOTE: No suffix denotes ivory finish. Add "-WH" suffix for white finish.

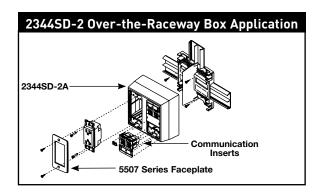
# Sure-Snap® Device Boxes for 2300BACD Divided Series Raceway

The 2300BAC and 2300BACD Series Divided Raceway Box family provides two unique benefits; labor savings with "over-theraceway" installation and Sure-Snap® device boxes. The 2348D and 2344D "over-the-raceway" design eliminates cutting the raceway base to mount boxes. The base snaps on anywhere along the raceway. The Sure-Snap integral device box of the 2344SD-2A combines aesthetics with labor savings. 5507 Series Faceplates, Pass & Seymour Activate Inserts, Wiremold Open System Communication Modules and Ortronics Series II and TracJack Modules snap directly into the Sure-Snap Device Box, eliminating the need for additional faceplates. The single-gang boxes accept standard NEMA faceplates.

#### Catalog No./Item **Description/Specifications** 2348D **Device Box** – For use with 2300BACD Divided Raceway, For 1 3/4" (44mm) mounting standard switches, receptacles and industry 4 3/4" standard faceplates for (121mm) communication devices. Accepts NEMA Faceplates. (76mm) Extra Deep Device Box - For use 2344D with 2300BACD Divided Raceway 2 3/4 when additional depth is required. (70mm) For mounting standard switches, receptacles and industry standard faceplates for communication (121mm)

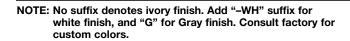
devices. Accepts NEMA Faceplates.





(76mm)

		5507 Series Faceplat	es Ordering Informati	on
Catalog	No./Item	Description/Specifications	Catalog No./Item	Description/Specifications
5507AD		Modular Furniture Adapter – For mounting Activate modular furniture bezels and other modular furniture adapters. Not for use with rectangular (decorator) style	5507RJ	Dual RJ11/RJ45 Connector Faceplate – For mounting one or two RJ type connectors – has one opening and a KO for the other.
5507B		Blank Faceplate – For covering unused compartments in the device bracket.	5507FRJ	Flush Dual RJ11/RJ45 Connector Faceplate – Same as 5507RJ except the connectors are recessed to provide a flush installation.
5507D		Duplex Receptacle Faceplate – For covering duplex style devices. Accepts 106 Frame.	5507-4TJ	Ortronics® Faceplate – For mounting Ortronics® datacom inserts. Accepts four TracJack Devices.
5507R		Rectangular Receptacle Faceplate – For covering rectangular decorator style devices.	5507-6TJ	Ortronics® Faceplate – For mounting Ortronics® datacom inserts. Accepts six TracJack Devices.
5507S		Rectangular Spacer – For mounting commercial device plates. Installs between the device bracket and a device.	CM-EPLA	End Plates – Includes two outlet identification labels with clear covers and two matching screw covers. Required for mounting Pass & Seymour® Activate™ and Wiremold Open System communication modules into the 2344SD-2A.
5507SW		<b>Switch Faceplate</b> – For covering standard toggle switches.		
5507T1		Single Receptacle Faceplate – For covering single receptacles – 1.59" (40mm) diameter.	S2-EPL	End Plates – Includes two outlet identification labels with clear covers and two matching screw covers. Required for mounting Ortronics® Series II modules into the 2344SD-2A.
5507T2	000	Single Receptacle Faceplate – For covering single receptacles – 1.41" (36mm) diameter.		





## **Electrical Wiring Systems**

60 Woodlawn Street West Hartford, CT 06110 Phone: 1.877.BY.LEGRAND (295-3472) www.legrand.us

570 Applewood Crescent Vaughan, Ontario L4K 4B4 Phone:905.738.9195 www.legrand.ca



# **Mouser Electronics**

**Authorized Distributor** 

Click to View Pricing, Inventory, Delivery & Lifecycle Information:

# Wiremold:

<u>400BAC 800BAC 2300BAC 400WC 800WC 2300WC 406 806 2306 810B 2310B 411 811 2311 2311DFO</u>

<u>415 815 2315 417 817 2317 2317DFO 418 818 2318 2318DFO 810A2 2310A 2310DFO 889A 2389 2389A</u>

<u>2338A 2337A 2336 2300BACD 2300BACD-WH 2300BAC-WH 400BAC-WH 800BAC-WH</u>