
MMBD6050

Vishay Semiconductors



Small Signal Switching Diode



DESIGN SUPPORT TOOLS click logo to get started

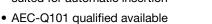


MECHANICAL DATA

Case: SOT-23 Weight: approx. 8.8 mg Packaging codes / options: 18/10K per 13" reel (8 mm tape), 10K/box 08/3K per 7" reel (8 mm tape), 15K/box

FEATURES

- Silicon epitaxial planar diode
- Fast switching diode in case SOT-23, especially suited for automatic insertion



- Base P/N-E3 RoHS-compliant, commercial grade
 RoHS
 COMPLIANT
- Base P/N-HE3 RoHS-compliant, AEC-Q101 qualified
- Material categorization: for definitions of compliance please see <u>www.vishay.com/doc?99912</u>

PARTS TABLE					
PART	ORDERING CODE	CIRCUIT CONFIGURATION	TYPE MARKING	REMARKS	
MMBD6050	MMBD6050-E3-08 or MMBD6050-E3-18	Single	5AM	Tape and reel	
	MMBD6050-HE3-08 or MMBD6050-HE3-18	Single	SAM		

ABSOLUTE MAXIMUM RATINGS (T _{amb} = 25 °C, unless otherwise specified)					
PARAMETER	TEST CONDITION	SYMBOL	VALUE	UNIT	
Continuous reverse voltage		V _R	70	V	
Forward current		I _F	200	mA	
Peak forward surge current		I _{FSM}	500	mA	
Maximum neuror dissinction on ED 5 board ⁽¹⁾		P _{tot}	225	mW	
Maximum power dissipation on FR-5 board ⁽¹⁾	Derate above 25 °C	P _{tot}	1.8	mW/°C	
Maximum power dissipation on alumina		P _{tot}	300	mW	
substrate ⁽²⁾	Derate above 25 °C	P _{tot}	2.4	mW/°C	

Notes

⁽¹⁾ FR-5 = 1.0" x 0.75" x 0.062"

(2) Alumina = 0.4" x 0.3" x 0.024" 99.5 % alumina

THERMAL CHARACTERISTICS (T _{amb} = 25 °C, unless otherwise specified)					
PARAMETER	TEST CONDITION	SYMBOL	VALUE	UNIT	
Thermal resistance FR-5		R _{thJA}	556	°C/W	
Junction to ambient alumina		R _{thJA}	417	°C/W	
Maximum junction temperature		Tj	150	°C	
Storage temperature range		T _{stg}	-55 to +150	°C	
Operating temperature range		T _{op}	-55 to +150	°C	

Rev. 1.8, 13-Feb-18

1

Document Number: 85735

For technical questions within your region: <u>DiodesAmericas@vishay.com</u>, <u>DiodesAsia@vishay.com</u>, <u>DiodesEurope@vishay.com</u> THIS DOCUMENT IS SUBJECT TO CHANGE WITHOUT NOTICE. THE PRODUCTS DESCRIBED HEREIN AND THIS DOCUMENT ARE SUBJECT TO SPECIFIC DISCLAIMERS, SET FORTH AT <u>www.vishay.com/doc?91000</u>



www.vishay.com

MMBD6050

Vishay Semiconductors

ELECTRICAL CHARACTERISTICS (T _{amb} = 25 °C, unless otherwise specified)						
PARAMETER	TEST CONDITION	SYMBOL	MIN.	TYP.	MAX.	UNIT
Reverse breakdown voltage	I _R = 100 μA	V _(BR)	70			V
Forward voltage	I _F = 1 mA	VF	0.55		0.7	V
Forward voltage	I _F = 100 mA	V _F	0.85		1.1	V
Reverse leakage current	V _R = 50 V	I _R			100	nA
Reverse recovery time	$I_{\rm F} = I_{\rm R} = 10$ mA, $i_{\rm R} = 1$ mA	t _{rr}			4	ns
Diode capacitance	V _R = 0	C _D			2.5	pF

TYPICAL CHARACTERISTICS (Tamb = 25 °C, unless otherwise specified)

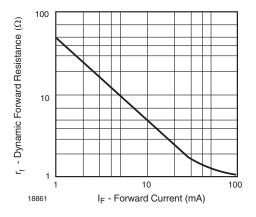


Fig. 1 - Dynamic Forward Resistance vs. Forward Current

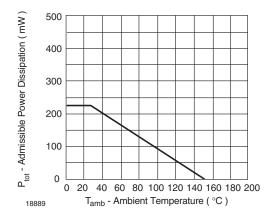


Fig. 2 - Admissible Power Dissipation vs. Ambient Temperature

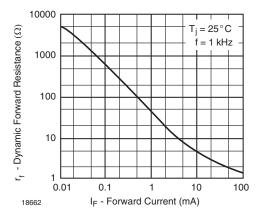


Fig. 3 - Dynamic Forward Resistance vs. Forward Current

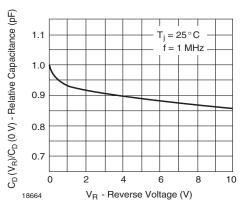


Fig. 4 - Relative Capacitance vs. Reverse Voltage



MMBD6050

Vishay Semiconductors

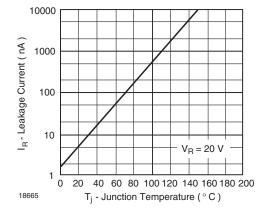


Fig. 5 - Leakage Current vs. Junction Temperature

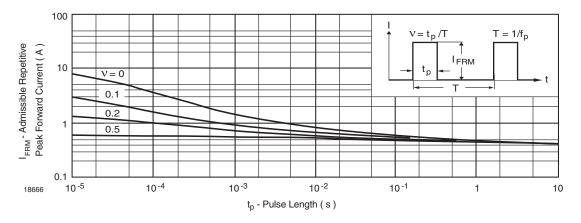
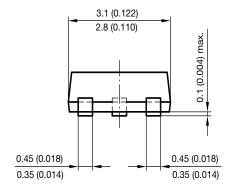


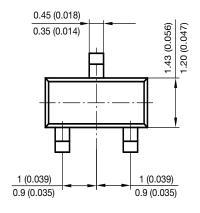
Fig. 6 - Admissible Repetitive Peak Forward Current vs. Pulse Duration

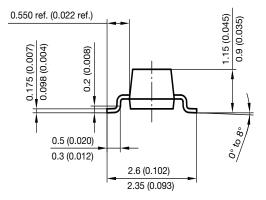


Vishay Semiconductors

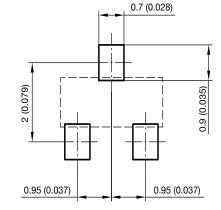
PACKAGE DIMENSIONS in millimeters (inches): SOT-23







Foot print recommendation:



Document no.: 6.541-5014.01-4 Rev. 8 - Date: 23.Sept.2009 17418

Rev. 1.8, 13-Feb-18 4 Document Number: 85735 For technical questions within your region: DiodesAmericas@vishay.com, DiodesAsia@vishay.com, DiodesEurope@vishay.com THIS DOCUMENT IS SUBJECT TO CHANGE WITHOUT NOTICE. THE PRODUCTS DESCRIBED HEREIN AND THIS DOCUMENT ARE SUBJECT TO SPECIFIC DISCLAIMERS, SET FORTH AT www.vishay.com/doc?91000



Vishay

Disclaimer

ALL PRODUCT, PRODUCT SPECIFICATIONS AND DATA ARE SUBJECT TO CHANGE WITHOUT NOTICE TO IMPROVE RELIABILITY, FUNCTION OR DESIGN OR OTHERWISE.

Vishay Intertechnology, Inc., its affiliates, agents, and employees, and all persons acting on its or their behalf (collectively, "Vishay"), disclaim any and all liability for any errors, inaccuracies or incompleteness contained in any datasheet or in any other disclosure relating to any product.

Vishay makes no warranty, representation or guarantee regarding the suitability of the products for any particular purpose or the continuing production of any product. To the maximum extent permitted by applicable law, Vishay disclaims (i) any and all liability arising out of the application or use of any product, (ii) any and all liability, including without limitation special, consequential or incidental damages, and (iii) any and all implied warranties, including warranties of fitness for particular purpose, non-infringement and merchantability.

Statements regarding the suitability of products for certain types of applications are based on Vishay's knowledge of typical requirements that are often placed on Vishay products in generic applications. Such statements are not binding statements about the suitability of products for a particular application. It is the customer's responsibility to validate that a particular product with the properties described in the product specification is suitable for use in a particular application. Parameters provided in datasheets and / or specifications may vary in different applications and performance may vary over time. All operating parameters, including typical parameters, must be validated for each customer application by the customer's technical experts. Product specifications do not expand or otherwise modify Vishay's terms and conditions of purchase, including but not limited to the warranty expressed therein.

Except as expressly indicated in writing, Vishay products are not designed for use in medical, life-saving, or life-sustaining applications or for any other application in which the failure of the Vishay product could result in personal injury or death. Customers using or selling Vishay products not expressly indicated for use in such applications do so at their own risk. Please contact authorized Vishay personnel to obtain written terms and conditions regarding products designed for such applications.

No license, express or implied, by estoppel or otherwise, to any intellectual property rights is granted by this document or by any conduct of Vishay. Product names and markings noted herein may be trademarks of their respective owners.

Mouser Electronics

Authorized Distributor

Click to View Pricing, Inventory, Delivery & Lifecycle Information:

Vishay:

 MMBD6050-V-GS08
 MMBD6050-V-GS18
 MMBD6050-HE3-08
 MMBD6050-G3-18
 MMBD6050-HE3-18

 MMBD6050-E3-08
 MMBD6050-E3-18
 MMBD6050-E3-18
 MMBD6050-G3-18
 MMBD6050-G3-18