


High power low ohmic chip resistors \langle Wide terminal type \rangle

LTR series Datasheet

Features

- 1) Chip Resistors for current detection : $10m\Omega \sim$
- 2) High joint reliability with long side terminations.
- 3) Improvement of rated power enables to displace smaller size of resistors, and it contributes space savings in your set.
- 4) ROHM resistors have obtained ISO9001 / ISO / TS16949 certification.
- 5) Corresponds to AEC-Q200.



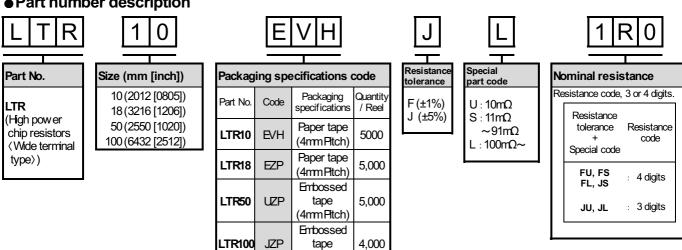
Products list

Part No.	Size		Rated power tolerance		Temperature coefficient	Resistano	e range	Operating temperature range		
	(mm)	(inch)	(70°C) (W)	(%)	(ppm/°C)	(Ω)	(0)			
LTD40	0040	0005	` '	F(±1%)	±150	0.047≦R<0.100	(E24 series)	(°C)		
LTR10	2012	0805	0.5	J(±5%)	±150	0.100≦R<10	(E24 series)	-55 ~ +155		
				0~300	R=0.010	(E24 series)				
				E(140/)	0~300	0.010 <r<0.020< td=""><td>(E24 series)</td><td></td></r<0.020<>	(E24 series)			
LTR18	3216	1206	1.0	F(±1%) J(±5%)	0~200	0.020≦R<0.050	(E24 series)	-55 ~ +155		
					0~150	0.050≦R<0.500	(E24 series)			
					±100	0.500≦R≦1.000	(E24 series)			
		2550 1020					0~300	R=0.010	(E24 series)	
				F(±1%) J(±5%)	0~300	0.010 <r<0.020< td=""><td>(E24 series)</td><td></td></r<0.020<>	(E24 series)			
LTR50	2550		1020 2.0		0~200	0.020≦R<0.051	(E24 series)	-55 ~ +155		
				0(±0/0)	0~150	0.051≦R<0.100	(E24 series)			
					±100	0.100≦R≦0.910	(E24 series)			
				F(±1%)	0~+150	0.100≦R<0.200	(E24 series)			
LTR100	6432	2512	2512 2.0	F(±1%)	0~+100	0.200≦R<1	(E24 series)	-55 ~ +155		
				J(±5%)	±200	0.100≦R<1	(E24 series)			

Design and specifications are subject to change without notice.

Carefully check the specification sheet supplied with the product before using or ordering it.

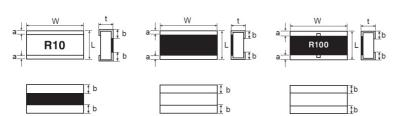
Part number description



(4mm Pitch)

•Chip resistor dimensions and markings

■LTR10 ■LTR 18 / 100 ■LTR 50



<Marking method>

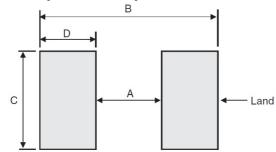
There are four digits used for the calculation number according to IEC code. "L" means decimal point of $m\Omega$ unit in case resistance value is 0.01Ω or less. "R" means decimal point of Ω unit in case resistance value is above $0.01\Omega.$

Example : 4digits......10m Ω =10L0, 100m Ω =R100 3digits......100m Ω =R10, 1 Ω =1R0

/1	Jhit:	mm)
ι,	JI III.	,

Part No.	(mm)	(inch)	L	W	t	а	b	Marking existence
LTR10	2012	0805	1.2±0.10	2.0±0.10	0.55±0.10	0.30±0.20	0.35±0.20	Yes
LTR18	3216	1206	1.6±0.10	3.2±0.10	0.58±0.10	0.50 ±0.20	0.50±0.20	No
LTR50	2550	1020	2.50 ±0.15	5.00 ±0.15	0.58±0.15	0.38±0.20	0.90±0.20	Yes
LTR100	6432	2512	3.2±0.15	6.4±0.15	0.55±0.15	0.40±0.25	1.13±0.25	No

● Land pattern example



1	1 6	٦i	ŧ٠	n	~	~
(u	٦I	ι.	П	ı	I

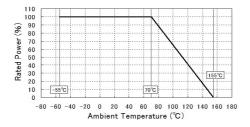
	_			(Orincitity)
Dimensions Part No.	Α	В	С	D
LTR10	0.50	1.98	2.20	0.74
LTR18	0.55	2.90	3.20	1.18
LTR50	0.80	3.35	5.00	1.28
LTR100	0.83	3.69	6.40	1.43

LTR series -low ohmic-Datasheet

Derating curve

When the ambient temperature exceeds 70°C, power dissipation must be adjusted according to the derating curves below.

■LTR 10 / 18 / 50 / 100



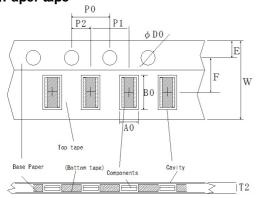
Characteristics

To ad idamas	Guaranteed value	Took oon diki oo		
Test items	Resistor type	- Test conditions		
Resistance	See P.1	20°C Measuring method: Measure Bottom termination by 4 proves. (Bottom terminations) probes		
Variation of resistance with temperature	See P.1	Measurement: +25/-55, +25/+125°C		
Overload	±(2.0%+0.0005Ω)	Rated voltage(current)×2.5, 2s		
Solderability	Anew uniform coating of minimum of 95% of the surface being immersed and no soldering damage.	Rosin-ethanol solution25% (Wweight) Soldering condition: 245±5°C Duration of immersion: 2.0±0.5s		
Resistance to soldering heat	$\pm (1.0\% + 0.0005\Omega)$ No remarkable abnormality on the appearance.	Soldering condition: 260±5°C Duration of immersion: 10±1s		
Rapid change of temperature	±(1.0%+0.0005Ω)	Test temp:-55°C~+125°C 5cycle		
Damp heat, steady state	±(3.0%+0.0005Ω)	40°C, 93%(Relative humidity) Test time: 1,000h		
Endurance at 70°C	±(3.0%+0.0005Ω)	Rated voltage(current),70°C 1.5h:ON – 0.5h:OFF Test time: 1,000h		
Endurance	±(3.0%+0.0005Ω)	155°C Test time: 1,000h		
Resistance to solvent	±(1.0%+0.0005Ω)	23±5°c, Immersion deaning, 5±0.5min Solvent: 2-propanol		
Bend strength of the end face plating	Without mechanical damage such as breaks.	-		

Compliance Standard(s): IEC60115-8

●Tape dimensions

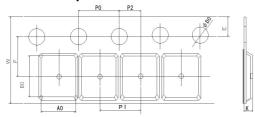
■Paper tape



=	-				(Unit:mm)
Part No.	W	F	Е	A0	B0
LTR10	8.0±0.3	3.5±0.05	1.75±0.1	1.45±0.1	2.3±0.1
LTR18	8.0±0.3	3.5±0.05	1.75±0.1	1.95 ^{+0.1} -0.05	3.5 ^{+0.15} -0.05

Part No.	D0	P0	P1	P2	T2
LTR10	Ф1.5 ^{+0.1}	4.0±0.1	4.0±0.1	2.0±0.05	MAX1.1
LTR18	Ф1.5 ^{+0.1}	4.0±0.1	4.0±0.1	2.0±0.05	MAX1.1

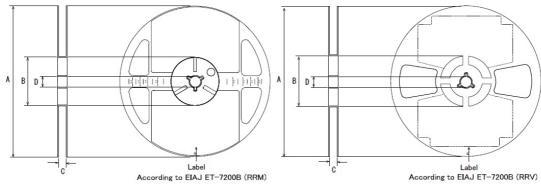
■Embossed tape



					(Unit:mm)
Part No.	W	F	Е	A0	B0
LTR50	±0.3±0.3	5.5±0.05	1.75±0.1	3.4±0.2	5.6±0.2
LTR100	12.0 12.0	5.5±0.05	1.75±0.1	3.5±0.2	6.7±0.2

Part No.	D0	P0	PI	P2	K
LTR50	Ф1.5 ^{+0.1}	4.0±0.1	4.0±0.1	2.0±0.05	1.0±0.2
LTR100	Ф1.5 ^{+0.1}	4.0±0.1	4.0±0.1	2.0±0.05	MAX1.1

Reel dimensions



-	a			(Unit:mm)
Part No.	А	В	С	D
LTR10			9 ^{+1.0}	
LTR18	Ф180 ⁰ -1.5	Ф60 0+1	90	• Ф13±0.2
LTR50			13 ^{+1.0} ₀	
LTR100				

Notice

Precaution on using ROHM Products

1. If you intend to use our Products in devices requiring extremely high reliability (such as medical equipment (Note 1), aircraft/spacecraft, nuclear power controllers, etc.) and whose malfunction or failure may cause loss of human life, bodily injury or serious damage to property ("Specific Applications"), please consult with the ROHM sales representative in advance. Unless otherwise agreed in writing by ROHM in advance, ROHM shall not be in any way responsible or liable for any damages, expenses or losses incurred by you or third parties arising from the use of any ROHM's Products for Specific Applications.

(Note1) Medical Equipment Classification of the Specific Applications

JAPAN	USA	EU	CHINA
CLASSⅢ	OL ACOM	CLASS II b	ОГУООШ
CLASSIV	CLASSⅢ	CLASSⅢ	CLASSⅢ

- 2. ROHM designs and manufactures its Products subject to strict quality control system. However, semiconductor products can fail or malfunction at a certain rate. Please be sure to implement, at your own responsibilities, adequate safety measures including but not limited to fail-safe design against the physical injury, damage to any property, which a failure or malfunction of our Products may cause. The following are examples of safety measures:
 - [a] Installation of protection circuits or other protective devices to improve system safety
 - [b] Installation of redundant circuits to reduce the impact of single or multiple circuit failure
- 3. Our Products are not designed under any special or extraordinary environments or conditions, as exemplified below. Accordingly, ROHM shall not be in any way responsible or liable for any damages, expenses or losses arising from the use of any ROHM's Products under any special or extraordinary environments or conditions. If you intend to use our Products under any special or extraordinary environments or conditions (as exemplified below), your independent verification and confirmation of product performance, reliability, etc, prior to use, must be necessary:
 - [a] Use of our Products in any types of liquid, including water, oils, chemicals, and organic solvents
 - [b] Use of our Products outdoors or in places where the Products are exposed to direct sunlight or dust
 - [c] Use of our Products in places where the Products are exposed to sea wind or corrosive gases, including Cl₂, H₂S, NH₃, SO₂, and NO₂
 - [d] Use of our Products in places where the Products are exposed to static electricity or electromagnetic waves
 - [e] Use of our Products in proximity to heat-producing components, plastic cords, or other flammable items
 - If Sealing or coating our Products with resin or other coating materials
 - [g] Use of our Products without cleaning residue of flux (even if you use no-clean type fluxes, cleaning residue of flux is recommended); or Washing our Products by using water or water-soluble cleaning agents for cleaning residue after soldering
 - [h] Use of the Products in places subject to dew condensation
- 4. The Products are not subject to radiation-proof design.
- 5. Please verify and confirm characteristics of the final or mounted products in using the Products.
- 6. In particular, if a transient load (a large amount of load applied in a short period of time, such as pulse. is applied, confirmation of performance characteristics after on-board mounting is strongly recommended. Avoid applying power exceeding normal rated power; exceeding the power rating under steady-state loading condition may negatively affect product performance and reliability.
- 7. De-rate Power Dissipation depending on ambient temperature. When used in sealed area, confirm that it is the use in the range that does not exceed the maximum junction temperature.
- 8. Confirm that operation temperature is within the specified range described in the product specification.
- 9. ROHM shall not be in any way responsible or liable for failure induced under deviant condition from what is defined in this document.

Precaution for Mounting / Circuit board design

- 1. When a highly active halogenous (chlorine, bromine, etc.) flux is used, the residue of flux may negatively affect product performance and reliability.
- 2. In principle, the reflow soldering method must be used on a surface-mount products, the flow soldering method must be used on a through hole mount products. If the flow soldering method is preferred on a surface-mount products, please consult with the ROHM representative in advance.

For details, please refer to ROHM Mounting specification

Precautions Regarding Application Examples and External Circuits

- 1. If change is made to the constant of an external circuit, please allow a sufficient margin considering variations of the characteristics of the Products and external components, including transient characteristics, as well as static characteristics.
- 2. You agree that application notes, reference designs, and associated data and information contained in this document are presented only as guidance for Products use. Therefore, in case you use such information, you are solely responsible for it and you must exercise your own independent verification and judgment in the use of such information contained in this document. ROHM shall not be in any way responsible or liable for any damages, expenses or losses incurred by you or third parties arising from the use of such information.

Precaution for Electrostatic

This Product is electrostatic sensitive product, which may be damaged due to electrostatic discharge. Please take proper caution in your manufacturing process and storage so that voltage exceeding the Products maximum rating will not be applied to Products. Please take special care under dry condition (e.g. Grounding of human body / equipment / solder iron, isolation from charged objects, setting of lonizer, friction prevention and temperature / humidity control).

Precaution for Storage / Transportation

- 1. Product performance and soldered connections may deteriorate if the Products are stored in the places where:
 - [a] the Products are exposed to sea winds or corrosive gases, including Cl2, H2S, NH3, SO2, and NO2
 - [b] the temperature or humidity exceeds those recommended by ROHM
 - [c] the Products are exposed to direct sunshine or condensation
 - [d] the Products are exposed to high Electrostatic
- Even under ROHM recommended storage condition, solderability of products out of recommended storage time period
 may be degraded. It is strongly recommended to confirm solderability before using Products of which storage time is
 exceeding the recommended storage time period.
- 3. Store / transport cartons in the correct direction, which is indicated on a carton with a symbol. Otherwise bent leads may occur due to excessive stress applied when dropping of a carton.
- 4. Use Products within the specified time after opening a humidity barrier bag. Baking is required before using Products of which storage time is exceeding the recommended storage time period.

Precaution for Product Label

A two-dimensional barcode printed on ROHM Products label is for ROHM's internal use only.

Precaution for Disposition

When disposing Products please dispose them properly using an authorized industry waste company.

Precaution for Foreign Exchange and Foreign Trade act

Since concerned goods might be fallen under listed items of export control prescribed by Foreign exchange and Foreign trade act, please consult with ROHM in case of export.

Precaution Regarding Intellectual Property Rights

- 1. All information and data including but not limited to application example contained in this document is for reference only. ROHM does not warrant that foregoing information or data will not infringe any intellectual property rights or any other rights of any third party regarding such information or data.
- 2. ROHM shall not have any obligations where the claims, actions or demands arising from the combination of the Products with other articles such as components, circuits, systems or external equipment (including software).
- 3. No license, expressly or implied, is granted hereby under any intellectual property rights or other rights of ROHM or any third parties with respect to the Products or the information contained in this document. Provided, however, that ROHM will not assert its intellectual property rights or other rights against you or your customers to the extent necessary to manufacture or sell products containing the Products, subject to the terms and conditions herein.

Other Precaution

- 1. This document may not be reprinted or reproduced, in whole or in part, without prior written consent of ROHM.
- 2. The Products may not be disassembled, converted, modified, reproduced or otherwise changed without prior written consent of ROHM.
- In no event shall you use in any way whatsoever the Products and the related technical information contained in the Products or this document for any military purposes, including but not limited to, the development of mass-destruction weapons.
- 4. The proper names of companies or products described in this document are trademarks or registered trademarks of ROHM, its affiliated companies or third parties.

Notice-PAA-E Rev.003

General Precaution

- 1. Before you use our Products, you are requested to carefully read this document and fully understand its contents. ROHM shall not be in any way responsible or liable for failure, malfunction or accident arising from the use of any ROHM's Products against warning, caution or note contained in this document.
- 2. All information contained in this document is current as of the issuing date and subject to change without any prior notice. Before purchasing or using ROHM's Products, please confirm the latest information with a ROHM sales representative.
- 3. The information contained in this document is provided on an "as is" basis and ROHM does not warrant that all information contained in this document is accurate and/or error-free. ROHM shall not be in any way responsible or liable for any damages, expenses or losses incurred by you or third parties resulting from inaccuracy or errors of or concerning such information.

Notice – WE Rev.001

Mouser Electronics

Authorized Distributor

Click to View Pricing, Inventory, Delivery & Lifecycle Information:

ROHM Semiconductor:

```
LTR18EZPFSR024 LTR10EVHFL1R50 LTR10EVHFL5R10 LTR10EVHFSR051 LTR10EVHFL2R70
LTR10EVHFLR220 LTR10EVHFLR910 LTR18EZPFSR022 LTR18EZPFSR050 LTR10EVHFLR200
LTR10EVHFL6R20 LTR10EVHFLR390 LTR18EZPFL1R00 LTR18EZPFLR100 LTR10EVHFLR330
LTR10EVHFLR240 LTR10EVHFLR100 LTR10EVHFL3R00 LTR10EVHFLR820 LTR18EZPFLR200
LTR10EVHFL4R30 LTR10EVHFL4R70 LTR10EVHFL2R00 LTR10EVHFL1R00 LTR18EZPFU10L0
LTR10EVHFLR750 LTR18EZPFSR047 LTR18EZPFSR016 LTR18EZPFLR390 LTR18EZPFSR033
LTR18EZPFSR091 LTR18EZPFSR018 LTR10EVHFLR360 LTR18EZPFSR013 LTR18EZPFSR015
LTR18EZPFSR030 LTR18EZPFSR020 LTR18EZPFLR130 LTR10EVHFL1R20 LTR10EVHFLR510
LTR18EZPFLR150 LTR10EVHFLR300 LTR18EZPFLR330 LTR18EZPFLR470 LTR10EVHFL5R60
LTR10EVHFLR180 LTR10EVHFLR470 LTR10EVHFLR680 LTR10EVHFSR068 LTR10EVHFLR120
LTR10EVHFLR620 LTR10EVHFL8R20 LTR10EVHFSR047 LTR10EVHFLR560 LTR10EVHFL2R40
LTR10EVHFL1R10 LTR10EVHFLR270 LTR10EVHFLR110 LTR10EVHJLR82 LTR10EVHFL1R60 LTR18EZPJLR15
 LTR18EZPFLR510 LTR10EVHFS6R80 LTR18EZPJLR33 LTR10EVHJL7R5 LTR10EVHFSR100 LTR10EVHJLR62
LTR18EZPFLR240 LTR10EVHFLR500 LTR18EZPJLR30 LTR18EZPJLR13 LTR18EZPJLR10 LTR10EVHFL1R80
LTR18EZPFLR120 LTR10EVHJLR12 LTR18EZPFSR062 LTR18EZPJSR082 LTR18EZPJL1R0 LTR18EZPFSR056
 LTR18EZPFSR012 LTR10EVHJSR047 LTR18EZPFLR160 LTR10EVHJLR75 LTR18EZPJLR20
LTR18EZPFSR075 LTR10EVHJLR15 LTR18EZPFSR082 LTR10EVHJL1R0 LTR18EZPFLR220 LTR18EZPFLR680
 LTR10EVHFLR430 LTR10EVHJL4R3 LTR18EZPFLR430 LTR10EVHJLR33 LTR10EVHFL3R30 LTR18EZPJLR27
 LTR10EVHFLR118 LTR10EVHFL3R60 LTR10EVHJLR43 LTR18EZPFLR180
```