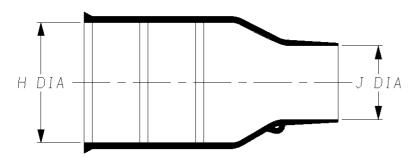
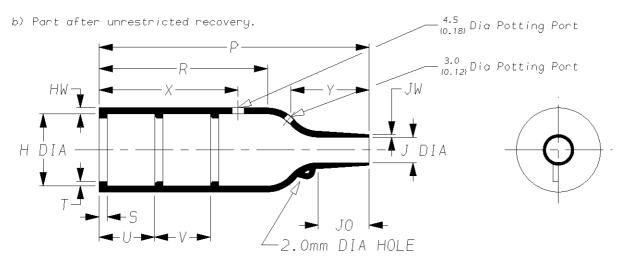
Specification Control Drawing

a) Part as supplied.

202K1**-100



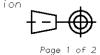


_															
	Part No.		H Max b	Min	J Max b	P ±10% b	R ±10% b	5 ±10% b	T ±10% b	U&V ±10% b	J0 ±10% b	HW ±20% b	JW ±20% b	X ±20% b	Y ±20% b
_ ① :	202K121	24 {0.94}	10.4	14 (0.55)	5.6 (0.22)	38	21 {0.83}	3.0 {0.12}	1.0	12 {0.47}	8.5 (0.33)	1.6 (0.06)	0.9 {0.04}	24 {0,94} (2)	13 {0.51}
1) 2	202K132	30 (1.18)	14.2 {0.56}	15 (0.59)	5.9 {0.23}	55 {2,17}	32 {1.26}	3.0 (0.12)	1.0 (0.04)	12 (0.47)	11.5 {0.45}	1.8	1.0	24 (0.94)	18 (0.71)
1	202K142	31 {1.22}	18.0 (0.71)	18 (0.71)	7.1 (0.28)	67 {2.64}	35 (1.38)	3.0 (0.1 <i>2</i>)	1.0	20 {0.79}	17.0 {0.67}	1.8	1.0	32 {1.26}	25 (0.98)
1) .	202K153	36 {1.42}	22.4 (0.88)	21 {0.83}	8.4 {0.33}	80 (3. 15)	42 {1.65}	3.0 (0.12)	1.0	20 {0.79}	19.5 (0.77)	2.0 (0.08)	1.0	32 {1.26}	30 (1.18)
	202K163	43 {1.69}	28.2 (1.11)	25 {0.98}	9.9 {0.39}	99 {3.90}	61 {2.40}	3.0 (0.12)	1.7	20 (0.79)	21.0 (0.83)	2.2 (0.09)	1.0	52 {2.05}	30 (1.18)
-	202K174	52 {2.05}	35.1 (1.38)	39 {1.54}	15.7 {0.62}	130 {5.12}	72 {2.83}	3.0 (0.12)	1.7	20 {0.79}	39.0 {1.54}	3.2 {0.13}	1.5 {0.06}	52 {2.05}	50 {1.97}
	202K185	66 {2,60}	44.5 (1.75)	42 {1.65}	16.8 {0.66}	170 (6.69)	90 {3.54}	3.0 (0.12)	2.0 {0.08}	20 {0.79}	51.5 (2.03)	3.8 (0.15)	2.0 {0.08}	52 {2.05}	70 {2.76}

See over for explanation of Notes

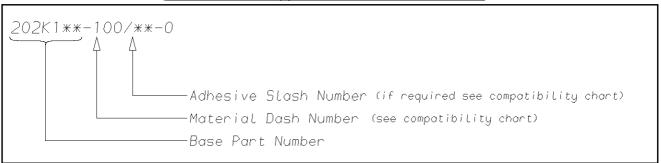
3rd Angle Projection

Not to Scale



=	TE TE Conne	Specifica Control [Part Number 202K1%%-100 Issue 5				
Iss.	Date	E.C.R. No.	Detail	s of Change				
2 3 4	December 1985 May 1990 February 2007	4502 **** CR06-HM-012		was on 2 seperate drawings dimensions added				

Ordering Information



(COMPATIBILITY CHART)

Material Dash Number	Material Description	SPEC Number	Coating Slash Number
-100	Zero Halogen	RT-1323, RK-6717	/86, /180

NOTES

- (1) Supplied with 2 lips only, Dimension V does not apply.
- (2) Potting Port X @ 90° to Potting Port Y on 202K121.
- 3 Potting Ports are optional, when specified by suffix -00 they will be located as shown.
- 4 As supplied dimensions are for uncoated parts, when coating is added entry diameters will reduce by 1.5mm Max.
- (i.e. 202K132-100-0-CS-1858).

England	TE Connectivity 300, Constitution Drive, Menlo Park, CA 94025 USA Telephone (650) 361-3860 Fax: (650) 361-5579
Cage Code K1010	Cage Code 06090

Mouser Electronics

Authorized Distributor

Click to View Pricing, Inventory, Delivery & Lifecycle Information:

<u>TE Connectivity</u>: 202K132-100-0