

SMDJ-HR Series



Agency Approvals							
AGENCY	Agency Recognition						
91 °	E230531						

Maximum Ratings and Thermal Characteristics (T_A =25°C unless otherwise noted)

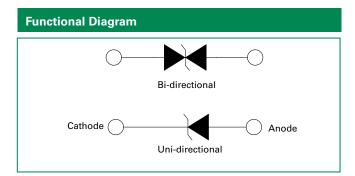
Parameter	Symbol	Value	Unit
Peak Pulse Power Dissipation by 10/1000µs waveform (Note 1), (Note 2)	P _{PPM}	3000	W
Power Dissipation on infinite heat sink at $\rm T_L=50^\circ C$	P _D	6.5	W
Peak Forward Surge Current, 8.3ms Single Half Sine Wave (Note 3)	I _{fsm}	300	А
Maximum Instantaneous Forward Voltage at 100A for Unidirectional only	V _F	3.5	V
Operating Junction and Storage Temperature Range	T _J , T _{stg}	-65 to 150	°C
Typical Thermal Resistance Junction to Lead	R _{eJL}	15	°C/W
Typical Thermal Resistance Junction to Ambient	R _{øja}	75	°C/W

Notes:

1. Non-repetitive current pulse per Fig. 2 and derated above $\rm T_{\rm \scriptscriptstyle A}$ = 25°C per Fig. 3.

2. Mounted on copper pad area of 0.31x0.31" (8.0 x 8.0mm) to each terminal

 Measured on 8.3ms single half sine wave or equivalent square wave for unidirectional component only, duty cycle=4 per minute maximum.



Description

The SMDJ-HR High Reliability series is designed specifically to protect sensitive electronic equipment from voltage transients induced by lightning and other transient voltage events.

Features

- 3000W peak pulse power capability at 10/1000µs waveform, repetition rate (duty cycles):0.01%
- For surface mounted applications in order to optimize board space
- Low profile package
- Built-in strain relief
- V_{BR} @ $T_{J} = V_{BR}$ @25°C x (1+ α T x (T_{J} - 25)) (α T:Temperature Coefficient, typical value is 0.1%)
- Glass passivated chip junction
- Fast response time: typically less than 1.0ps from 0V to V_{BB} min
- Excellent clamping capability
- Low incremental surge resistance

Applications

TVS components are ideal for the protection of I/O Interfaces, $\rm V_{cc}$ bus and other vulnerable circuits used in Telecom, Computer, Industrial and Consumer electronic applications.

• Typical $I_R \le 2\mu A$ for V_R >10V

RoHS RoHS 63

- Meet MSL level1, per J-STD-020, LF maximun peak of 260°C
- UL Recognized compound meeting flammability rating V-0.
- Matte tin lead-free plated
- Halogen free and RoHS compliant
- Pb-free E3 means 2nd level interconnect is Pb-free and the terminal finish material is tin(Sn) (IPC/ JEDEC J-STD-609A.01)



Electrical Characteristics

Part Number (Uni)	Part Number (Bi)	Mar	king	Reverse Stand off Voltage V	Break Voltag (Volts		Test Current I _T	Maximum Clamping Voltage V _c @ 1	Maximum Peak Pulse Current I _{pp}	Maximum Reverse Leakage I _R @ V _R	Agency Approval
(0111)	(51)	UNI	BI	V _R (Volts)	MIN	MAX	(mA)	(V) ^{pp}	(A)	(µA)	
SMDJ5.0A-HR	SMDJ5.0CA-HR	RDE	DDE	5.0	6.40	7.00	10	9.2	326.1	800	Х
SMDJ6.0A-HR	SMDJ6.0CA-HR	RDG	DDG	6.0	6.67	7.37	10	10.3	291.3	800	Х
SMDJ6.5A-HR	SMDJ6.5CA-HR	RDK	DDK	6.5	7.22	7.98	10	11.2	267.9	500	Х
SMDJ7.0A-HR	SMDJ7.0CA-HR	PDM	DDM	7.0	7.78	8.60	10	12.0	250.0	200	Х
SMDJ7.5A-HR	SMDJ7.5CA-HR	PDP	DDP	7.5	8.33	9.21	1	12.9	232.6	100	Х
SMDJ8.0A-HR	SMDJ8.0CA-HR	PDR	DDR	8.0	8.89	9.83	1	13.6	220.6	50	Х
SMDJ8.5A-HR	SMDJ8.5CA-HR	PDT	DDT	8.5	9.44	10.40	1	14.4	208.3	20	Х
SMDJ9.0A-HR	SMDJ9.0CA-HR	PDV	DDV	9.0	10.00	11.10	1	15.4	194.8	10	Х
SMDJ10A-HR	SMDJ10CA-HR	PDX	DDX	10.0	11.10	12.30	1	17.0	176.5	5	Х
SMDJ11A-HR	SMDJ11CA-HR	PDZ	DDZ	11.0	12.20	13.50	1	18.2	164.8	2	Х
SMDJ12A-HR	SMDJ12CA-HR	PEE	DEE	12.0	13.30	14.70	1	19.9	150.8	2	Х
SMDJ13A-HR	SMDJ13CA-HR	PEG	DEG	13.0	14.40	15.90	1	21.5	139.5	2	Х
SMDJ14A-HR	SMDJ14CA-HR	PEK	DEK	14.0	15.60	17.20	1	23.2	129.3	2	Х
SMDJ15A-HR	SMDJ15CA-HR	PEM	DEM	15.0	16.70	18.50	1	24.4	123.0	2	Х
SMDJ16A-HR	SMDJ16CA-HR	PEP	DEP	16.0	17.80	19.70	1	26.0	115.4	2	Х
SMDJ17A-HR	SMDJ17CA-HR	PER	DER	17.0	18.90	20.90	1	27.6	108.7	2	Х
SMDJ18A-HR	SMDJ18CA-HR	PET	DET	18.0	20.00	22.10	1	29.2	102.7	2	Х
SMDJ20A-HR	SMDJ20CA-HR	PEV	DEV	20.0	22.20	24.50	1	32.4	92.6	2	Х
SMDJ22A-HR	SMDJ22CA-HR	PEX	DEX	22.0	24.40	26.90	1	35.5	84.5	2	Х
SMDJ24A-HR	SMDJ24CA-HR	PEZ	DEZ	24.0	26.70	29.50	1	38.9	77.1	2	Х
SMDJ26A-HR	SMDJ26CA-HR	PFE	DFE	26.0	28.90	31.90	1	42.1	71.3	2	Х
SMDJ28A-HR	SMDJ28CA-HR	PFG	DFG	28.0	31.10	34.40	1	45.4	66.1	2	Х
SMDJ30A-HR	SMDJ30CA-HR	PFK	DFK	30.0	33.30	36.80	1	48.4	62.0	2	Х
SMDJ33A-HR	SMDJ33CA-HR	PFM	DFM	33.0	36.70	40.60	1	53.3	56.3	2	Х
SMDJ36A-HR	SMDJ36CA-HR	PFP	DFP	36.0	40.00	44.20	1	58.1	51.6	2	Х
SMDJ40A-HR	SMDJ40CA-HR	PFR	DFR	40.0	44.40	49.10	1	64.5	46.5	2	Х
SMDJ43A-HR	SMDJ43CA-HR	PFT	DFT	43.0	47.80	52.80	1	69.4	43.2	2	Х
SMDJ45A-HR	SMDJ45CA-HR	PFV	DFV	45.0	50.00	55.30	1	72.7	41.3	2	Х
SMDJ48A-HR	SMDJ48CA-HR	PFX	DFX	48.0	53.30	58.90	1	77.4	38.8	2	Х
SMDJ51A-HR	SMDJ51CA-HR	PFZ	DFZ	51.0	56.70	62.70	1	82.4	36.4	2	Х
SMDJ54A-HR	SMDJ54CA-HR	RGE	DGE	54.0	60.00	66.30	1	87.1	34.4	2	Х
SMDJ58A-HR	-	PGG	-	58.0	64.40	71.20	1	93.6	32.1	2	Х
SMDJ60A-HR	-	PGK	-	60.0	66.70	73.70	1	96.8	31.0	2	Х
SMDJ64A-HR	-	PGM	-	64.0	71.10	78.60	1	103.0	29.1	2	Х
SMDJ70A-HR	-	PGP	-	70.0	77.80	86.00	1	113.0	26.5	2	Х
SMDJ75A-HR	-	PGR	-	75.0	83.30	92.10	1	121.0	24.8	2	Х
SMDJ78A-HR	-	PGT	-	78.0	86.70	95.80	1	126.0	23.8	2	Х
SMDJ85A-HR	-	PGV	-	85.0	94.40	104.00	1	137.0	21.9	2	Х
SMDJ90A-HR	-	PGX	-	90.0	100.00	111.00	1	146.0	20.5	2	Х
SMDJ100A-HR	-	PGZ	-	100.0	111.00	123.00	1	162.0	18.5	2	Х
SMDJ110A-HR	-	PHE	-	110.0	122.00	135.00	1	177.0	16.9	2	Х
SMDJ120A-HR	-	PHG	-	120.0	133.00	147.00	1	193.0	15.5	2	Х
SMDJ130A-HR	-	PHK	-	130.0	144.00	159.00	1	209.0	14.4	2	X
SMDJ150A-HR	-	PHM	-	150.0	167.00	185.00	1	243.0	12.3	2	Х

Note:

1. For bidirectional type having $\rm V_{_R}\,$ of 10 volts and less, the $\rm I_{_R}\,limit$ is double.

2. Each lot of parts will pass group B test requirements.



Screen Process

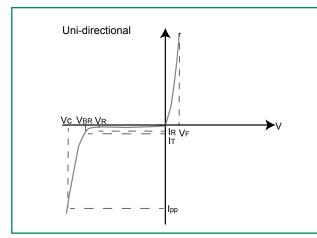
100% Vision Inspection	MIL-STD-750 method 2074				
100% High Temperature Storage Life (168hrs,175°C)	MIL-STD-750 method 1031				
100% X-RAY inspection	MIL-STD-750 method 2076				
100% Temperature Cycle Test (-55 to150°C, 20 cycles, dwell time 15 min)	MIL-STD-750 method 1051				
100% Reflow (2X)	JEDEC J-STD-020				
100% SurgeTest (2x)	MIL-STD-750 method 4066				
100% HTRB 150°C Bias=VR(80% breakdown voltage, 96hrs, and each direction 96hrs for Bi-directional products)	MIL-STD-750 method 1038				
Final Electrical Test(100% 3 sigma limit, 100% dynamic test and PAT limit)	MIL-STD-750 method 4016.4021.4011				

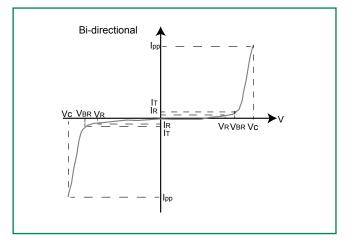
Note: Up-screen program can be specified by customer's request via contacting Littlefuse service

Group B Test Requirements

Screen	Method	Condition	Requirement
Surge test	10/1000 µs Peak Pulse Waveform	Maximum clamping Voltage (V _c) @ Peak Pulse Current (I _{PP})	Sample Size 45 perform 10x Accept 0 failures
Burn - In (HTRB)	MIL-STD-750, Method 1038.5	Applied voltage 100% V _R @150°C	Sample size 45 340 hours (680 hours for bi- direction products, each direction 340 hours) Accept 0 failures
Electrical test		I _R @V _R , V(_{BR})@I _T	Sample size 45 Accept 0 failures

I-V Curve Characteristics





 $\mathbf{P}_{_{\text{PPM}}}$ Peak Pulse Power Dissipation – Max power dissipation

- $\mathbf{V}_{_{\!R}}$ Stand-off Voltage -- Maximum voltage that can be applied to the TVS without operation
- $V_{_{BR}}$ Breakdown Voltage Maximum voltagethat flows though the TVS at a specified test current (I,)
- V_c Clamping Voltage Peak voltage measured across the suppressor at a specified lppm (peak impulse current)
- I_R Reverse Leakage Current -- Current measured at V_R
- $V_{\scriptscriptstyle F}$ $\,$ Forward Voltage Drop for Uni-directional $\,$



Ratings and Characteristic Curves (T_==25°C unless otherwise noted)

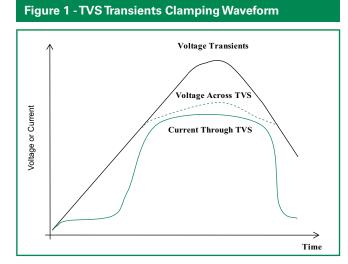


Figure 2 - Peak Pulse Power Rating

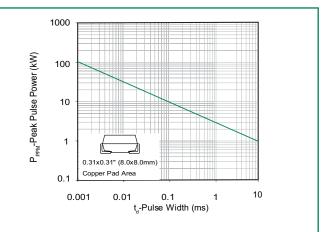
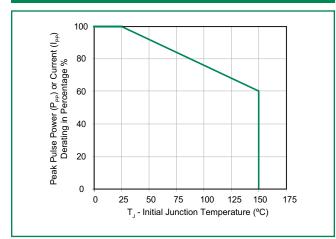
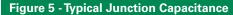


Figure 3 - Pulse Derating Curve





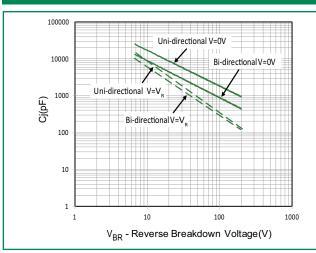


Figure 4 - Pulse Waveform

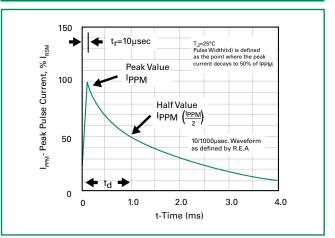
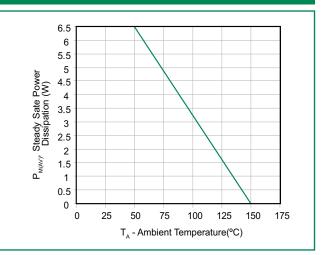


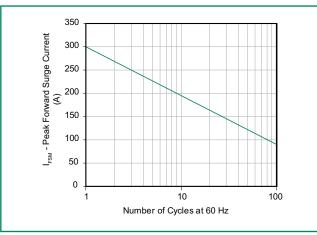
Figure 6 - Steady State Power Derating Curve



^{© 2018} Littelfuse, Inc. Specifications are subject to change without notice. Revised: 03/07/18







Soldering Parameters

Reflow Co	ndition	Lead–free assembly				
	-Temperature Min (T _{s(min)})	150°C				
Pre Heat	-Temperature Max (T _{s(max)})	200°C				
	-Time (min to max) (t _s)	60 – 180 secs				
Average ra (T _L) to pea	amp up rate (LiquidusTemp k	3°C/second max				
$T_{S(max)}$ to T_{L}	- Ramp-up Rate	3°C/second max				
Reflow	-Temperature (T _L) (Liquidus)	217°C				
Reliow	-Time (min to max) (t _s)	60 – 150 seconds				
PeakTemp	erature (T _P)	260 ^{+0/-5} °C				
Time with Temperatu	in 5°C of actual peak ıre (t _p)	20 – 40 seconds				
Ramp-dov	vn Rate	6°C/second max				
Time 25°C	to peakTemperature (T _P)	8 minutes Max.				
Do not exc	ceed	260°C				

T_p-T_c-T_s(max)-

Environmental Specifications

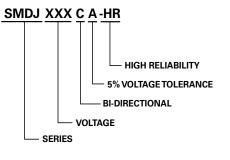
High Temp. Storage	JESD22-A103
HTRB	JESD22-A108
Thermal Shock	JESD22-A106
MSL	JEDEC-J-STD-020, Level 1
H3TRB	JESD22-A101
RSH	JESD22-A111

Physical Specifications

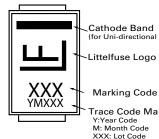
Weight	0.007 ounce, 0.21 grams
Case	JEDEC DO214AB. Molded plastic body over glass passivated junction
Polarity	Color band denotes positive end (cathode) except Bidirectional.
Terminal	Matte Tin-plated leads, Solderable per JESD22-B102



Part Numbering System



Part Marking System



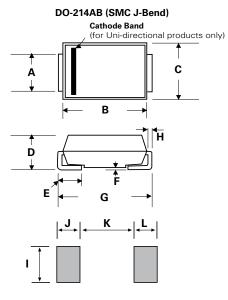
Cathode Band (for Uni-directional products only)

Littelfuse Logo

Trace Code Marking Y:Year Code M: Month Code XXX: Lot Code

Packaging				
Part number	Component Package	Quantity	Packaging Option	Packaging Specification
SMDJxxxXX-HR	DO-214AB	500	Tape & Reel – 16mm tape/7" reel	EIA STD RS-481

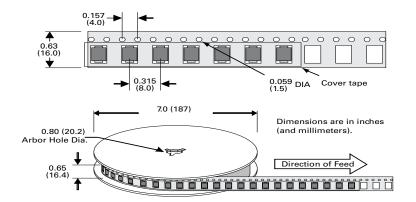
Dimensions

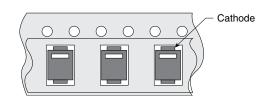


Dimensions	Inc	hes	Millimeters				
Dimensions	Min	Max	Min	Max			
А	0.114	0.126	2.900	3.200			
В	0.260	0.280	6.600	7.110			
С	0.220	0.245	5.590	6.220			
D	0.079	0.103	2.060	2.620			
E	0.030	0.060	0.760	1.520			
F	0.002	0.008	0.051	0.203			
G	0.305	0.320	7.750	8.130			
Н	0.006	0.012	0.152	0.305			
I	0.129	-	3.300	-			
J	0.094	-	2.400	-			
К	-	0.165		4.200			
L	0.094	-	2.400	-			

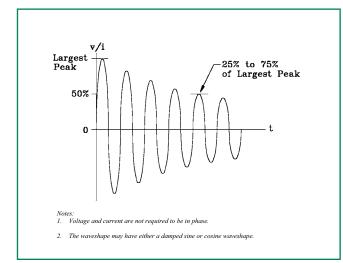


Tape and Reel Specification

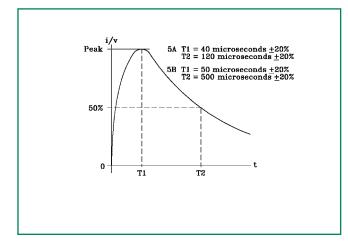




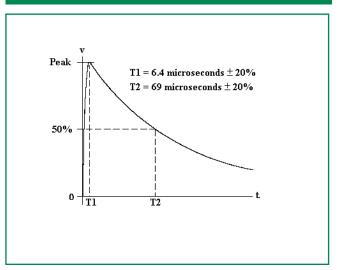
RTCA/DO-160G Wave 3



RTCA/DO-160G Wave 5



RTCA/DO-160G Wave 4





Pin Injection Protection Per RTCA/DO-160G

25C							70C						120C						
Part	Part	Wave			Wave 4				Nave Wave 4			Wave 5a		Wave			Wave 5a		
Number	Number	3		6.4/69u			20us)	3	-	6.4/69u			20us)	3		6.4/69u			20us)
(Uni)	(Bi)	L5	L3	L4	L5	L3	L4	L5	L3	L4	L5	L3	L4	L5	L3	L4	L5	L3	L4
		128A	60A	150A	320A	300A	750A	128A	60A	150A	320A	300A	750A	128A	60A	150A	320A	300A	750A
SMDJ5.0A-HR	SMDJ5.0CA-HR	pass	pass	pass	pass	pass	pass	pass	pass	pass	pass	pass	pass	pass	pass	pass	pass	pass	pass
SMDJ6.0A-HR	SMDJ6.0CA-HR	pass	pass	pass	pass	pass	pass	pass	pass	pass	pass	pass	pass	pass	pass	pass	pass	pass	pass
SMDJ6.5A-HR	SMDJ6.5CA-HR	pass	pass	pass	pass	pass	pass	pass	pass	pass	pass	pass	pass	pass	pass	pass	pass	pass	-
SMDJ7.0A-HR	SMDJ7.0CA-HR	pass	pass	pass	pass	pass	pass	pass	pass	pass	pass	pass	-	pass	pass	pass	pass	pass	-
SMDJ7.5A-HR	SMDJ7.5CA-HR	pass	pass	pass	pass	pass	pass	pass	pass	pass	pass	pass	-	pass	pass	pass	pass	pass	-
SMDJ8.0A-HR	SMDJ8.0CA-HR	pass	pass	pass	pass	pass	pass	pass	pass	pass	pass	pass	-	pass	pass	pass	pass	pass	-
SMDJ8.5A-HR	SMDJ8.5CA-HR	pass	pass	pass	pass	pass	pass	pass	pass	pass	pass	pass	-	pass	pass	pass	pass	pass	-
SMDJ9.0A-HR	SMDJ9.0CA-HR	pass	pass	pass	pass	pass	pass	pass	pass	pass	pass	pass	-	pass	pass	pass	pass	pass	-
SMDJ10A-HR	SMDJ10CA-HR	pass	pass	pass	pass	pass	pass	pass	pass	pass	pass	pass	-	pass	pass	pass	pass	pass	-
SMDJ11A-HR	SMDJ11CA-HR	pass	pass	pass	pass	pass	-	pass	pass	pass	pass	pass	-	pass	pass	pass	pass	-	-
SMDJ12A-HR	SMDJ12CA-HR	pass	pass	pass	pass	pass	-	pass	pass	pass	pass	pass	-	pass	pass	pass	pass	-	-
SMDJ13A-HR	SMDJ13CA-HR	pass	pass	pass	pass	pass	-	pass	pass	pass	pass	pass	-	pass	pass	pass	pass	-	-
SMDJ14A-HR	SMDJ14CA-HR	pass	pass	pass	pass	pass	-	pass	pass	pass	pass	pass	-	pass	pass	pass	pass	-	-
SMDJ15A-HR	SMDJ15CA-HR	pass	pass	pass	pass	pass	-	pass	pass	pass	pass	pass	-	pass	pass	pass	pass	-	-
SMDJ16A-HR	SMDJ16CA-HR	pass	pass	pass	pass	pass	-	pass	pass	pass	pass	-	-	pass	pass	pass	-	-	-
SMDJ17A-HR	SMDJ17CA-HR	pass	pass	pass	pass	pass	-	pass	pass	pass	pass	-	-	pass	pass	pass	-	-	-
SMDJ18A-HR	SMDJ18CA-HR	pass	pass	pass	pass	pass	-	pass	pass	pass	pass	-	-	pass	pass	pass	-	-	-
SMDJ20A-HR	SMDJ20CA-HR	pass	pass	pass	pass	pass	-	pass	pass	pass	pass	-	-	pass	pass	pass	-	-	-
SMDJ22A-HR	SMDJ22CA-HR	pass	pass	pass	-	-	-	pass	pass	pass	-	-	-	pass	pass	pass	-	-	-
SMDJ24A-HR	SMDJ24CA-HR	pass	pass	pass	-	-	-	pass	pass	pass	-	-	-	pass	pass	pass	-	-	-
SMDJ26A-HR	SMDJ26CA-HR	pass	pass	pass	-	-	-	pass	pass	pass	-	-	-	pass	pass	pass	-	-	-
SMDJ28A-HR	SMDJ28CA-HR	pass	pass	pass	-	-	-	pass	pass	pass	-	-	-	pass	pass	pass	-	-	-
SMDJ30A-HR	SMDJ30CA-HR	pass	pass	pass	-	-	-	pass	pass	pass	-	-		pass	pass	pass	-	-	-
SMDJ33A-HR	SMDJ33CA-HR	pass	pass	pass	-	-	-	pass	pass	pass	-	-	-	pass	pass	pass	-	-	-
SMDJ36A-HR	SMDJ36CA-HR	pass	pass	pass	-	-	-	pass	pass	pass	-	-	-	pass	pass	pass	-	-	-
SMDJ40A-HR	SMDJ40CA-HR	pass	pass	pass	-	-	-	pass	pass	pass	-	-	-	pass	pass	pass	-	-	-
SMDJ43A-HR	SMDJ43CA-HR	pass	pass	pass	-	-	-	pass	pass	pass	-	-	-	pass	pass	-	-	-	-
SMDJ45A-HR	SMDJ45CA-HR	pass	pass	pass	-	-	-	pass	pass	-	-	-	-	pass	pass	-	-	-	-
SMDJ48A-HR	SMDJ48CA-HR	pass	pass	pass	-	-	-	pass	pass	-	-	-	-	pass	pass	-	-	-	-
SMDJ51A-HR	SMDJ51CA-HR	pass	pass	pass	-	-	-	pass	pass	-	-	-	-	pass	pass	-	-	-	-
SMDJ54A-HR	SMDJ54CA-HR	pass	pass	pass	-	-	-	pass	pass	-	-	-	-	pass	pass	-	-	-	-
SMDJ58A-HR	-	pass	pass	-	-	-	-	pass	pass	-	-	-	-	pass	pass	-	-	-	-
SMDJ60A-HR	-	pass	pass	-	-	-	-	pass	pass	-	-	-	-	pass	pass	-	-	-	-
SMDJ64A-HR	-	pass	pass	-	-	-	-	pass	pass	-	-	-	-	pass	-	-	-	-	-
SMDJ70A-HR	-	pass	pass	-	-	-	-	pass	pass	-	-	-	-	pass	-	-	-	-	-
SMDJ75A-HR	-	pass	pass	-	-	-	-	pass	pass	-	-	-	-	pass	-	-	-	-	-
SMDJ78A-HR	-	pass	pass	-	-	-	-	pass	pass	-	-	-	-	pass	-	-	-	-	-
SMDJ85A-HR	-	pass	pass	-	-	-	-	pass	pass	-	-	-	-	pass	-	-	-	-	-
SMDJ90A-HR	-	pass	pass	-	-	-	-	pass	-	-	-	-	-	pass	-	-	-	-	-
SMDJ100A-HR	-	pass	pass	-	-	-	-	pass	-	-	-	-	-	pass	-	-	-	-	-
SMDJ110A-HR	-	pass	pass	-	-	-	-	pass	-	-	-	-	-	pass	-	-	-	-	-
SMDJ120A-HR	-	pass	pass	-	-	-	-	pass	-	-	-	-	-	pass	-	-	-	-	-
SMDJ130A-HR	-	pass	pass	-	-	-	-	pass	-	-	-	-	-	pass	-	-	-	-	-
SMDJ150A-HR	-	pass	pass	-	-	-	-	pass	-	-	-	-	-	pass	-	-	-	-	-

Note:

1. L1 = Level1, L2 = Level 2, L3 = Level 3, L4 = Level 4, L5 = Level 5

Disclaimer Notice - Information furnished is believed to be accurate and reliable. However, users should independently evaluate the suitability of and test each product selected for their own applications. Littlefuse products are not designed for, and may not be used in, all applications. Read complete Disclaimer Notice at http://www.littlefuse.com/disclaimer-electronics.

Mouser Electronics

Authorized Distributor

Click to View Pricing, Inventory, Delivery & Lifecycle Information:

Littelfuse:

SMDJ85A-HR SMDJ6.0CA-HR SMDJ9.0CA-HR SMDJ45.0CA-HR SMDJ170.0CA-HR SMDJ18.0A-HR SMDJ13.0CA-HR SMDJ14.0CA-HR SMDJ160.0A-HR SMDJ110.0CA-HR SMDJ18.0CA-HR SMDJ90.0CA-HR SMDJ170.0A-HR SMDJ36.0A-HR SMDJ7.0A-HR SMDJ11.0CA-HR SMDJ15.0A-HR SMDJ7.0CA-HR SMDJ26.0CA-HR SMDJ64.0CA-HR SMDJ7.5A-HR SMDJ70.0A-HR SMDJ11.0A-HR SMDJ120.0A-HR SMDJ5.0CA-HR SMDJ120.0CA-HR SMDJ26.0A-HR SMDJ10.0A-HR SMDJ12.0A-HR SMDJ51.0CA-HR SMDJ60.0A-HR SMDJ78.0A-HR SMDJ5.0A-HR SMDJ75.0CA-HR SMDJ8.0CA-HR SMDJ33.0A-HR SMDJ12.0CA-HR SMDJ9.0A-HR SMDJ22.0A-HR SMDJ130.0A-HR SMDJ40.0CA-HR SMDJ75.0A-HR SMDJ17.0CA-HR SMDJ10.0CA-HR SMDJ58.0A-HR SMDJ43.0CA-HR SMDJ100.0CA-HR SMDJ6.0A-HR SMDJ20.0A-HR SMDJ17.0A-HR SMDJ8.5CA-HR SMDJ30.0CA-HR SMDJ85.0A-HR SMDJ30.0A-HR SMDJ40.0A-HR SMDJ6.5CA-HR SMDJ48.0CA-HR SMDJ70.0CA-HR SMDJ7.5CA-HR SMDJ36.0CA-HR SMDJ54.0A-HR SMDJ110.0A-HR SMDJ160.0CA-HR SMDJ16.0CA-HR SMDJ150.0CA-HR SMDJ14.0A-HR SMDJ24.0A-HR SMDJ8.5A-HR SMDJ90.0A-HR SMDJ33.0CA-HR SMDJ20.0CA-HR SMDJ24.0CA-HR SMDJ130.0CA-HR SMDJ28.0A-HR SMDJ16.0A-HR SMDJ45.0A-HR SMDJ100.0A-HR SMDJ6.5A-HR SMDJ13.0A-HR SMDJ150.0A-HR SMDJ43.0A-HR SMDJ48.0A-HR SMDJ22.0CA-HR SMDJ54.0CA-HR SMDJ8.0A-HR SMDJ60.0CA-HR SMDJ85.0CA-HR SMDJ78.0CA-HR SMDJ15.0CA-HR SMDJ28.0CA-HR SMDJ64.0A-HR SMDJ51.0A-HR SMCJ5.0A-T7 SMDJ130A-HR SMDJ13A-HR SMDJ13CA-HR SMDJ0A-HR SMDJCA-HR SMDJ15CA-HR SMDJ14A-HR