# PLASTIC FILM CAPACITORS

#### Metallized Polyester Film Capacitor

for 105°C (Electrical Appliance and Material Safety

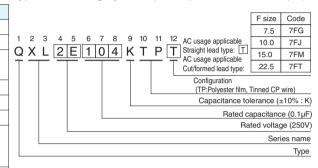
Law (Japan) approved for AC power source)

- Highly reliable and superior in high frequency applications, self-healing and non-inductive construction, using a dielectric of metallized polyester film.
- Finished by inner dipping, with liquid epoxy resin and outer coating with flame-retardant epoxy resin, those double coatings provide excellent humidity resistance.
- Designed in a small and compact size, but yet with higher capacitance, for high density mounting.
- Compliant to the RoHS directive (2011/65/EU).



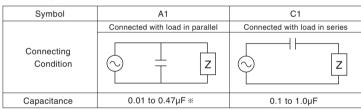
### Type numbering system (Example : 250VAC 0.1µF)

Item	Performance Characteristics							
Category Temperature Range	-40 to +105°C							
Rated Voltage	125, 250VAC							
Rated Capacitance Range	Safety performance A1 0.01 to $0.47\mu F \approx$ Safety performance C1 0.1 to $1.0\mu F$							
Capacitance Tolerance	±10% (K)							
Dielectric Loss Tangent	0.8% or less (at 1kHz 20°C)							
Insulation Resistance	$\label{eq:constraint} C \leq 0.47 \mu F \ 2000 \ M\Omega \ or \ more \qquad C > 0.47 \mu F \ 1000 \ \Omega F \ or \ more$							
Withstand Voltage	Between Terminals : Rated Voltage x 2.3VAC 1min. (Safety performance : A1) Rated Voltage x 1.75VAC 1 min. (Safety performance : C Between Terminals Coverage : (Rated Voltage 125VAC) 1000VAC 1 min. (Rated Voltage 250VAC) 1500VAC 1 min.							
Encapsulation	Flame-retardant epoxy resin							



#### Safety performance

Specifications



Note : When using capacitors as an across-the-line capacitor, at least either one of the conditions shown below has to be fulfilled:

1) A varistor of 2 times or below of rated voltage shall be connected with a capacitor in parallel.

2) Pulse of higher than rated voltage x 2 shall not be applied to both terminals of capacitor.



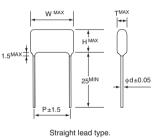
Dimensions Unit : mm													
	V(Code)	V(Code) 125VAC (2B)						250VAC (2E)					
Cap.(µF) Co	de Size	Т	W	н	d	Р	F	Т	W	Н	d	Р	F
0.01	103							4.4	13.5	9.5	0.6	10.0	10.0
0.015	153							4.7	13.5	9.8	0.6	10.0	10.0
0.022	223	4.3	11.0	7.9	0.6	7.5	7.5	5.1	13.5	10.8	0.6	10.0	10.0
0.033	333	4.6	11.0	8.2	0.6	7.5	7.5	5.9	13.5	11.6	0.6	10.0	10.0
0.047	473	5.1	11.0	8.8	0.6	7.5	7.5	6.4	13.5	13.7	0.6	10.0	10.0
0.068	683	5.8	11.0	9.5	0.6	7.5	7.5	5.8	18.5	11.5	0.6	15.0	15.0
0.1	104	6.8	11.0	10.4	0.6	7.5	7.5	6.4	18.5	13.7	0.6	15.0	15.0
0.15	154	6.5	13.5	11.1	0.6	10.0	10.0	7.1	18.5	15.9	0.6	15.0	15.0
0.22	224	7.6	13.5	12.2	0.6	10.0	10.0	9.6	18.5	15.3	0.6	15.0	15.0
0.33	334	6.7	18.5	11.9	0.6	15.0	15.0	7.9	25.5	16.7	0.8	22.5	22.5
0.47	474	7.7	18.5	12.9	0.6	15.0	15.0	9.4	25.5	18.2	0.8	22.5	22.5
0.68	684	9.1	18.5	14.3	0.6	15.0	15.0						
1.0	105	8.0	25.5	15.3	0.8	22.5	22.5						

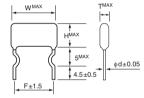
F : lead pitch for cut / formed lead wires.

\* In case of safety performance A1, we can also custom-make for 0.47µF or more as well.

Please contact us and let us know the specification you need.

## Drawing





Cut / formed lead type.

# **Mouser Electronics**

Authorized Distributor

Click to View Pricing, Inventory, Delivery & Lifecycle Information:

Nichicon:

QXL2B474KTPTZHQXL2E223KRP7FLQXL2E223KTP3TEQXL2E223KTP7FJQXL2B334KTPTQXL2B105KTPTQXL2B683KTPTQXL2E224KTPTQXL2E104KTPTQXL2E473KTPTQXL2E223KTPTQXL2B333KTPTQXL2B104KTPTQXL2B474KTPTQXL2E334KTPTQXL2B473KTPTQXL2E154KTPTQXL2E333KTPTQXL2B684KTPTQXL2E683KTPTQXL2B224KTPTQXL2E153KTPTQXL2E103KTPTQXL2B223KTPTQXL2E474KTPTQXL2B154KTPTQXL2B154KTPTQXL2B154KTPTQXL2B223KTPTQXL2E474KTPTQXL2B154KTPTQXL2B154KTPTQXL2B154KTPT