

POWER TRANSFORMER Chassis Mount: Single Secondary

F-117X

Electrical Specifications (@25C)

- 1. Maximum Power: 9.6 VA
- 2. Primary: 115V 50/60 Hz
- 3. Secondary: 24.0VCT @ 0.400 Amps
- 4. Voltage Regulation: 20 % TYP @ full load to no load
- 5. Temperature Rise: 35C TYP (45C MAX allowed)

Description:

The F-117X is part of a series which has a long history of reliable service in the field, made from a proven design and constructed with UL recognized materials.

Construction:

Wound on a single channel nylon bobbin. Materials are UL recognized, Class B (130° C) rated.

Safety:

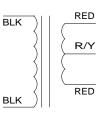
These products are 100% hipot tested with an insulation of 1500V between primary and secondary windings as well as between the primary / secondary windings and the core.

Dimensions:	Units: In inches

А	В	С	D
1.625	2.812	1.625	2.375

Mounting Hole Diameter: .187 in Lead length: 7.0 inches <u>+</u> 1 inch Weight: 0.80 lbs

Schematic:



Primary: Black to Black Secondary: Red to Red

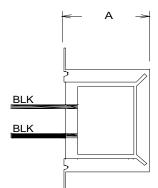
RoHS Compliance: As of manufacturing date February 2005, all standard products meet the requirements of 2011/65/EU, known as the RoHS initiative.

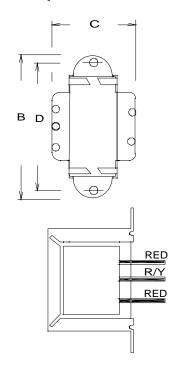
* Upon printing, this document is considered "uncontrolled". Please contact Triad Magnetics' website for the most current version.

Web: www.TriadMagnetics.com Phone 951-277-0757 Fax 951-277-2757

460 Harley Knox Blvd. Perris, California 92571







Mouser Electronics

Authorized Distributor

Click to View Pricing, Inventory, Delivery & Lifecycle Information:

Triad Magnetics: F-117X