

NECTOR S Line lighting components

Flexible solutions for your lighting designs



The lighting industry is always changing. It is constantly in pursuit of more energy-efficient products with longer life-spans that can be used in different places under different circumstances. **TE Connectivity can** assist developers, designers and innovators in gaining a head start in this competitive industry. For over 60 years we have worked with lighting industry leaders providing them with strong competitive advantages. Today, with over 500,000 part numbers, we are a leader in passive electronic components. Tomorrow we can apply our expertise to your design and development programs.





NECTOR S Line

The Nector S Line connector is a small, power-to-luminaire connector designed to meet the lighting industry's need for a compact, easy-to-install interconnect solution. This 7.5mm connector can easily fit in an 8 mm opening compared to other connectors that require much larger openings. The Nector S Line connector is ideal for applications where a power connection and coupling between lamps is needed. Targeted applications include lighting wiring in offices, kitchens, bathrooms, display cabinets, mountable lightings, shop and household furniture.

Whether it's showing you our value-added solutions or designing a new product; our commitment to advanced engineering and world-class manufacturing delivers innovation to advance your lighting project.





is believing

Lighting solutions that increase sales

Products need to stand out

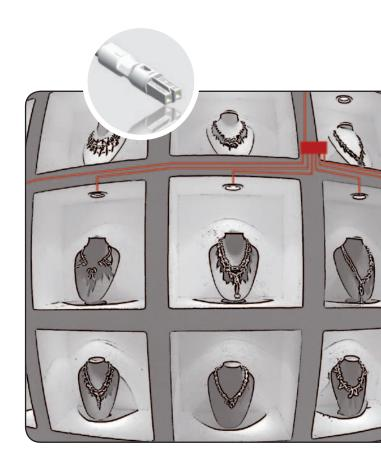
Every product deserves the best presentation possible. Not only in a photograph used for an advertisement, but in its display at a store, a product fair or in the reseller's showroom. Most of the lighting featured in such product presentations should showcase the product in the most optimal way.


THE PROBLEM: An unreliable lighting connection can lead to light failure, which in turn can lead to poor product presentation.

OUR SOLUTION: A **reliable** lighting fixture with a proven connector system. **THE END RESULT:** A **flexible**, high-quality fixture that provides more value through an integrated connector system.

We can make your product stand out


Now you can have a plug-and-play interconnection system that easily conducts power anywhere. With the NECTOR S Line connector, you are no longer limited by the size and shape of a connector. The small, smart wiring solution can make the presentation of any product outstanding.











It's easy and reliable.

Easy. Fast. Compact.

It's our job to make lighting connectors easy to use and fast to implement. The compact NECTOR S Line connector allows you to think freely with your lighting design as its flexibility enables you to move fixtures around product displays for optimum lighting without worrying about any practical implications.

Our connectors can make your lighting visualizations a reality.







imagined it

Flexible solutions with every design.


The creative use of light sources

Every interior designer knows what proper lighting can do to a room, a desk or a cabinet. It can set a room's ambiance, tone a wall color, or apply an accent on just the right spot. Your wiring can be just as **flexible** as your imagination.

Just give us 8mm

If you give us an opening as little as 8mm, the NECTOR S Line connector can fit there. You can power your lights just about anywhere: in a cabinet, inside kitchen furniture or in a headboard. The connector is easy to use, fast to implement and small enough to fit almost anywhere.



















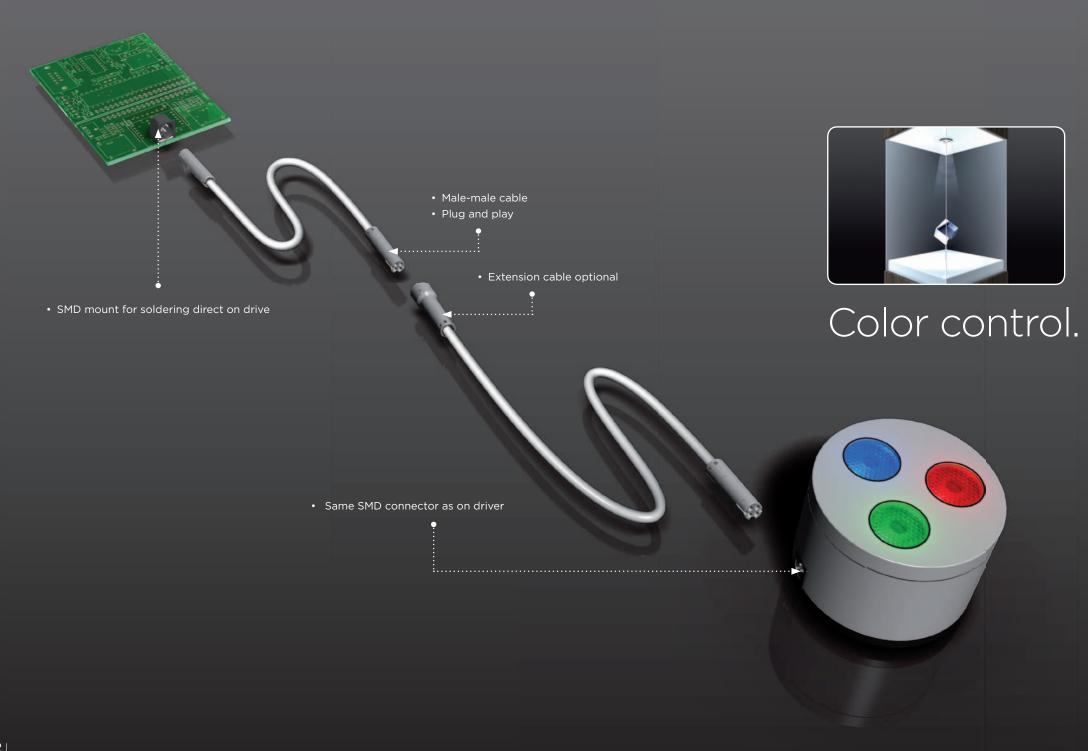


Electricity where you need it.


It's the little things


The overall atmosphere of any interior lighting design can change because of a 7.5mm connector. Those few millimeters can give you unparalleled freedom to power your lights. Whether it is 250V, 125V or a low voltage, the plug-and-play connector can expand a lighting system beyond its wall outlet.









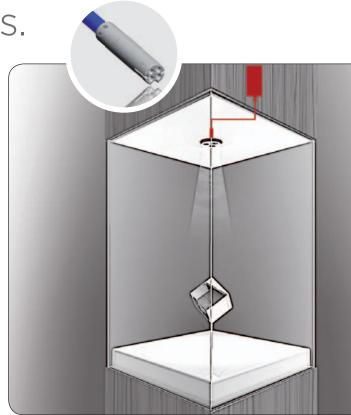


4 pole connector for control applications.

If you need more control.

In many applications you like extra wires for control applications. This 4 pole connector fits through the same hole size diameter as the 2-pole NECTOR S line connector. The same small size is suitable for low voltage applications such as dimming or color control. The 4 pole series includes a SMD connector for pcb mounting and a male and female connector on wire.

Standard cable assemblies for coupling are available in 50 centimeter intervals up to 2.5 (meters) and from 2 feet up to 16 feet in two foot intervals.















optimal connectivity

Freedom in energy distribution.


Less use of space, energy, and design equals better lighting installations.


With the development of LEDs, lighting fixtures are now smaller in size and the possibilities of lighting are expanding. The NECTOR S Line connector can power small fixtures that are designed to fit into almost any space.

Our connector goes places

Well balanced lighting inside a refrigerator or freezer system can increase sales. Products are more noticeable, more appealing and consequently they sell better. When you use the NECTOR S Line connector to power the lights inside your current conventionally-lit freezer or refrigerator case, you have the flexibility to quickly and easily change to a new LED lighting system.

In refrigerator or freezer applications, the sealed NECTOR S Line connector is easy to use. In both new and retrofit installations, its small size makes it almost invisible. The sealed NECTOR S Line connector system includes a range of easy-to-install, flexible products specifically designed for commercial refrigeration and freezer systems.




















Upgrade your inventory.

What you see is what you get

Customers want to take a good look at the products they are about to purchase. Supermarkets and department stores pay close attention to their overall use of lighting to ensure that the products on their shelves are noticeable. With refrigeration and freezer systems, good lighting is never easy to achieve. New systems are equipped with interior lighting that is optimized. Retrofitting an existing lighting system is a costly operation often not done unless other upgrades are needed.

Upgrade now

When you use the NECTOR S Line connector to retrofit the lighting inside your current system, you have the opportunity to use the latest in interconnect and lighting technology. Not only will the products on your shelves look and sell better, but your store will look better too!



Cable Assembly **Euro Style** Cable

te.com/lighting

Cable Color ● Black ○ White

		Rate (S	E	都 种		-INE-)E	
Description		S Line Plug to Outle	t	S Line Plug to Pigtail		S Line Outlet to Pigtail	
	0.5m	1-2083029-1	•	1-2083031-1		1-2083033-1	
250 VAC	1m	1-2083029-2	•	1-2083031-2	•	1-2083033-2	
HV-1	1.5m	1-2083029-3	•	1-2083031-3	•	1-2083033-3	
	2m	1-2083029-4	•	1-2083031-4	•	1-2083033-4	•
	0.5m	1-2083029-5	0	1-2083031-5	0	1-2083033-5	0
	1m	1-2083029-6	0	1-2083031-6	0	1-2083033-6	0
Max. 2.5 Amp.	1.5m	1-2083029-7	0	1-2083031-7	0	1-2083033-7	0
	2m	1-2083029-8	0	1-2083031-8	0	1-2083033-8	0
	0.5m			2-2083031-1			
250 VAC HV-2 (switch)	1m			2-2083031-2			
nv-2 (SWILCII)	1.5m			2-2083031-3			
	2m			2-2083031-4	•		
	0.5m			2-2083031-5	0		
	1m			2-2083031-6	0		
Max. 2.5 Amp.	1.5m			2-2083031-7	0		
	2m			2-2083031-8	0		
	0.5m	1-2083030-1		1-2083032-1		1-2083034-1	
42 VAC	1m	1-2083030-2	•	1-2083032-2	•	1-2083034-2	
LV-I	1.5m	1-2083030-3	•	1-2083032-3		1-2083034-3	
	2m	1-2083030-4	•	1-2083032-4		1-2083034-4	
	0.5m	1-2083030-5	0	1-2083032-5	0	1-2083034-5	
	1m	1-2083030-6	0	1-2083032-6	0	1-2083034-6	
Max. 7 Amp.	1.5m	1-2083030-7	0	1-2083032-7	0	1-2083034-7	
	2m	1-2083030-8	0	1-2083032-8	0	1-2083034-8	
42 VDC	0.5m	2-2083030-1	•	2-2083032-1	•	2-2083034-1	
42 VDC	1m	2-2083030-2	•	2-2083032-2	•	2-2083034-2	
	1.5m	2-2083030-3	•	2-2083032-3		2-2083034-3	
	2m	2-2083030-4	•	2-2083032-4	•	2-2083034-4	
	0.5m	2-2083030-5	0	2-2083032-5	0	2-2083034-5	
	1m	2-2083030-6	0	2-2083032-6	0	2-2083034-6	
Max. 7 Amp.	1.5m	2-2083030-7	0	2-2083032-7	0	2-2083034-7	
	2m	2-2083030-8	0	2-2083032-8	0	2-2083034-8	

	S Line 6 Way Distribut Pigtail	S Line 6 Way Distribut Pigtail (switchable)	tor	
1m	1-2083038-1	•		
1m	1-2083038-2	0		
1m			1-2083040-1	•
1m			1-2083040-2	0
1m	1-2083039-1	•	1-2083041-1	•
1m	1-2083039-2	0	1-2083041-2	0
1m	2-2083039-1	•	2-2083041-1	•
1m	2-2083039-2	0	2-2083041-2	0

	S Line Outlet to Europi	ug	S Line 6 Way distribut to Europlug	cor	S Line 6 Way Distribut to Europlug (switchable)	or
1.8m	1-2083035-1	•	1-2083036-1	•		
1.8m	1-2083035-2	0	1-2083036-2	0		
1.8m					1-2083037-1	•
1.8m					1-2083037-2	0



Standard Components **Euro Style**

te.com/lighting

	Description	Bus Bar With Fixing	g Hook	Bus Bar Witho Fixing Hook		Splitter Parall	el	Splitter Serial		Outlet PCB Conn (straight versio	ector	Outlet PCB Conn	ector	hite O Light Grey Plug PCB Conn (straight versie	ector	T Transparent Plug PCB Conne (straight angled ve	ector
	250 VAC	293300-1	0	293300-3	0	293234-3	0			293313-1	0	293315-1	0	293308-1	0	293311-1	0
	HV-I	293300-2	•	293300-4	•	293234-9	•			293313-2	•	293315-2	•	293308-2	•	293311-2	•
		293270-11	0	293270-31	0					293313-93	0	293315-6³	0				
_		293270-22	0	293270-4²	0					1-293313-0³	•	293315-73	•				
	250 VAC HV-2 (switch)									293313-8	•			293308-4	•	293311-4	•
	42 VAC	293300-9	0	1-293300-0	0	293234-7	0			293313-4	0	293315-4	0	293308-5	0	293311-5	0
_	42 VDC LV-2	1-293300-1	0	1-293300-2	0	293234-8	0	293235-4 (LV2(LV2-LV2))	0	293313-5	0	293315-5	0	293308-6	0	293311-6	0
	LV-2	293270-51		293270-71	0												
		293270-6²		293270-8²	0												
_																	

1: feed through sealed 2: end run sealed 3: gold plated contact


Handtool for LP Crimp contacts (complete tool)

2-1579004-2
Handgripper for Crimphead + 2-1579005-1
Crimphead for LP Crimpcontacts (both parts needed) 3-1579021-8
Applicator for ST Crimpcontacts 9-541803-2
To be used on machine 1725950-6
Handtool for ring clip 3-1579002-1
Contact Extraction tool 1-1579007-4

tools for components on this page

Loose Piece Components Euro style

NECTOR S Line is acc IEC 60320. For more technical specifications go to **te.com/lighting**



Plug Housing (to be used with socket contact)		Socket Contact	Tube H0 VVH2	3	Ring Cli	o
1740259-1	0					
1740259-2	•					
1740259-5	•					
		1740336-1 (unplated) 1740336-4 (tin plated)	1740260-1	0	1740261-1	0
1740449-1	0	1740336-7 ^(gold plated)	1740260-2		1740261-2	•
1740449-2	0					

Panel Moun Outlet (to b used with pi contact)	e	Pin Contact
		1740335-1 (unplated) 1740335-4 (tin plated) 1740335-7 (gold plated)
293224-5 293224-6	•	

Description	6 Way Distributor B	ody	Cover	74
250 VAC	1740317-1	0		
HV-1	1740317-3	•		
250 VAC				
HV-2 (switch)			1740315-1	0
42 VAC	1740317-7	0	1740315-2	•
LV-1				
42 VDC	1740317-9	0		
LV-2				

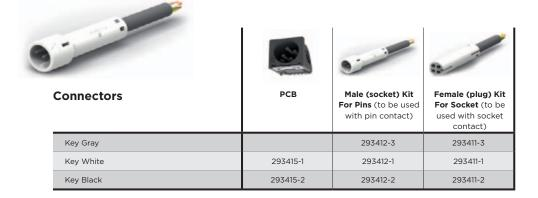


IP Boot (to be used on plug and outlet	Wall Outl Assembl (inclusiv blind boo	y e	Wall Outl Frame Assembl	
293284-1	293285-1	0	293286-1 293286-2 293286-3	• 0 0

Chassis Mo Frame (Panel thic ness 0.5m to 1.5mm	:k- m	Chassi Mou Housing Su port (to be u with chass mount fram	i p- ised is
293302-1	0	293303-1	0

4 Pole Version Euro style

NECTOR S Line is acc IEC 60320. For more technical specifications go to **te.com/lighting**



	Pin contact	Socket contact	Tool
Loose piece	166293-1	166291-1	169341-1 or 91503-1
Small reel for reel fed Hand tool	5-166053-1	5-166051-1	169424-1
Large reel for applicator	166053-1	166051-1	SC-15 (on request)

Cable Assembly - 4 Pole	Female - Female	
0.5m	1-2083115-1	•
1m	1-2083115-2	•
1.5m	1-2083115-3	•
2m	1-2083115-4	•
2.5m	1-2083115-5	•
0.5m	2-2083115-1	0
1m	2-2083115-2	0
1.5m	2-2083115-3	0
2m	2-2083115-4	0
2.5m	2-2083115-5	0

Cable Assembly - 4 Pole	Male - Female	
2m	1-2083116-1	•
4m	1-2083116-2	•
2m	2-2083116-1	0
4m	2-2083116-2	0

Cable Assemblies **UL Style** Cable

te.com/lighting

Cable assemblies will be made with SPT-2 and SVT cable

7.3	,											able Color	O White
		1		SPT-2	ı				1	SVT		1	
		#999 95		服 争巨	_	-15H+) C	_	#(MP)	E	200 PI	_	-12EE =) C	
Description		S Line Plug to Outle	et	S Line Plug to Pigta	iil	S Line Outlet to Pig	tail	S Line Plug to Outle	t	S Line Plug to Pigtai	l	S Line Outlet to P	
	2ft			2181148-1	0					2-2083074-1	0		
125 VAC	4ft			2181148-2	0					2-2083074-2	0		
switch lead HV-2 Max. 6 Amp.	6ft			2181148-3	0					2-2083074-3	0		
11V 21 ldx. 67 lllp.	8ft			2181148-4	0					2-2083074-4	0		
	10ft			2181148-5	0					2-2083074-5	0		
	12ft			2181148-6	0					2-2083074-6	0		
	14ft			2181148-7	0					2-2083074-7	0		
	16ft			2181148-8	0					2-2083074-8	0		
	2ft	2181143-1	0	2181193-1	0	2181196-1	0	1-2083073-1	0	1-2083075-1	0	1-2083077-	1 0
125 VAC	4ft	2181143-2	0	2181193-2	0	2181196-2	0	1-2083073-2	0	1-2083075-2	0	1-2083077-2	2 0
HV-3 Max. 6 Amp.	6ft	2181143-3	0	2181193-3	0	2181196-3	0	1-2083073-3	0	1-2083075-3	0	1-2083077-3	3 0
	8ft	2181143-4	0	2181193-4	0	2181196-4	0	1-2083073-4	0	1-2083075-4	0	1-2083077-4	4 0
	10ft	2181143-5	0	2181193-5	0	2181196-5	0	1-2083073-5	0	1-2083075-5	0	1-2083077-5	5 O
	12ft	2181143-6	0	2181193-6	0	2181196-6	0	1-2083073-6	0	1-2083075-6	0	1-2083077-6	6 O
	14ft	2181143-7	0	2181193-7	0	2181196-7	0	1-2083073-7	0	1-2083075-7	0	1-2083077-7	7 0
	16ft	2181143-8	0	2181193-8	0	2181196-8	0	1-2083073-8	0	1-2083075-8	0	1-2083077-8	8 0
	2ft	2181191-1	0	2181194-1	0	2181197-1	0	1-2083072-1	0	1-2083074-1	0	1-2083076-	1 0
125 VAC ⊢V-4	4ft	2181191-2	0	2181194-2	0	2181197-2	0	1-2083072-2	0	1-2083074-2	0	1-2083076-2	2 0
HV-4 Max. 6 Amp.	6ft	2181191-3	0	2181194-3	0	2181197-3	0	1-2083072-3	0	1-2083074-3	0	1-2083076-3	3 O
	8ft	2181191-4	0	2181194-4	0	2181197-4	0	1-2083072-4	0	1-2083074-4	0	1-2083076-4	4 O
	10ft	2181191-5	0	2181194-5	0	2181197-5	0	1-2083072-5	0	1-2083074-5	0	1-2083076-5	5 0
	12ft	2181191-6	0	2181194-6	0	2181197-6	0	1-2083072-6	0	1-2083074-6	0	1-2083076-6	6 O
	14ft	2181191-7	0	2181194-7	0	2181197-7	0	1-2083072-7	0	1-2083074-7	0	1-2083076-7	7 0
	16ft	2181191-8	0	2181194-8	0	2181197-8	0	1-2083072-8	0	1-2083074-8	0	1-2083076-8	8 0
	2ft	2181192-1	0	2181195-1	0	2181198-1	0	2-2083073-1	0	2-2083075-1	0	2-2083077-	-1 O
42 VDC	4ft	2181192-2	0	2181195-2	0	2181198-2	0	2-2083073-2	0	2-2083075-2	0	2-2083077-2	2 O
LV-2 Max. 7 Amp.	6ft	2181192-3	0	2181195-3	0	2181198-3	0	2-2083073-3	0	2-2083075-3	0	2-2083077-	3 O
	8ft	2181192-4	0	2181195-4	0	2181198-4	0	2-2083073-4	0	2-2083075-4	0	2-2083077-	4 O
	10ft	2181192-5	0	2181195-5	0	2181198-5	0	2-2083073-5	0	2-2083075-5	0	2-2083077-	5 O
	12ft	2181192-6	0	2181195-6	0	2181198-6	0	2-2083073-6	0	2-2083075-6	0	2-2083077-6	6 O
	14ft	2181192-7	0	2181195-7	0	2181198-7	0	2-2083073-7	0	2-2083075-7	0	2-2083077-	7 0
	16ft	2181192-8	0	2181195-8	0	2181198-8	0	2-2083073-8	0	2-2083075-8	0	2-2083077-8	8 0



Cable Assemblies **UL Style** Cable

	Cable asse	emblies will be	ma	ade with SVT o	cab	le			_		
,										able Color O Wh	ite
,									Ol-		-Th
					=		-0		Œ.		
Description		S Line 6 Way Distributor Pigtail		S Line 6 Way Distributo Pigtail (switchable)	r	S Line Outlet to Powerp	lug	S Line 6 Way Distributo to Powerplug	or	NS Line 6 Way distributo to Powerplug (switchable)	or
125 VAC	2ft										
switch lead	4ft 6ft										
HV-2 Max. 6 Amp.	8ft			1-2083080-1 (HV2-6xHV3)	0					1-2083084-1 (HV2-6xHV3)	0
	10ft			1 2003000 1						1 2003004 1	
	12ft										
	14ft										
	16ft										
	2ft										
125 VAC HV-3	4ft										
Max. 6 Amp.	6ft										
	8ft	1-2083078-1	0			1-2083082-1	0	1-2083083-1	0		
	10ft										
	12ft										
	14ft										
	16ft										
125 VAC	2ft										
125 VAC ∺V-4	4ft										
Max. 6 Amp.	6ft 8ft					2-2083082-1	0				
	10ft					2-2003002-1					
(S S	12ft										
	14ft										
	16ft										
	2ft										
42 VDC	4ft										
LV-2 Max. 7 Amp.	6ft										
	8ft	1-2083079-1	0	1-2083081-1 (HV2-6xLV2)	0						
	10ft										
	12ft										
	14ft										
	16ft										

Handtool for LP Crimp contacts (complete tool) 2-1579004-2 Handgripper for Crimphead + 2-1579005-1 Crimphead for LP Crimpcontacts (both parts needed)

Applicator for ST Crimpcontacts

To be used on machine 3-1579021-8 9-541803-2 1725950-6 3-1579002-1 Handtool for ring clip 1-1579007-4 Contact Extraction tool

tools for components on this page

Standard Comp	onents UL S	Styl	е					I	For more technical spec	ficatio	ons go to te.com/li	igh
Description	Splitter Parallel		Splitter Serial		Outlet PCB Connector straight version		Outlet PCB Connector straight angled version		Plug PCB Connector straight version		Housing Color OW Plug PCB Connector straight angled version	
125 VAC HV-2 (switc			293649-1 (HV4-(HV4/HV2)) 293649-2 (LV2-(LV2/HV2))	0	293653-1	0	293652-1	0	293655-1	0	293654-1	С
125 VAC HV-3	293650-2	0			293653-2	0	293652-2	0	293655-2	0	293654-2	C
125 VAC HV-4	293650-1	0	293649-1 (HV4-(HV4/HV2))	0	293653-3	0	293652-3	0	293655-3	0	293654-3	(
125 VAC HV-5	293650-3	0			293653-4	0	293652-4	0	293655-4	0	293654-4	(
42 VDC	293650-4	0	293649-2 (LV2-(LV2/HV2))	0	293653-5	0	293652-5	0	293655-5		293654-5	



Loose Piece Components UL style

For more technical specifications go to **te.com/lighting**

CO	Description	Outlet Housing (to be used with pin contact)	Pin Contact (tin plated)	Tube SVT Style Cable	Plug Housing (to be used with socket contact)	Socket Contact (tin plated)	Tube SVT Style Cable	Panel Mount Outlet (to be used with pin contact)	Pin Contact (tin plated)	Tube SPT-2 Style Cable (alternative for tube SVT)
	125 VAC HV-2 (switch)				293388-1 O					
	125 VAC HV-3	293387-1 O			293388-2 O					
	125 VAC HV-4	293387-2 O	293389-1	293359-1	293388-2 O	293390-1	293359-1	293648-1 O	293389-1	293358-1
	125 VAC HV-5	293387-3 O			293388-4 O					
	42 VDC LV-2	293387-4 O			293388-5 O			293648-2 O		

Description	6 Way Distributor Bo (switchable, to be use with coding ring)		Coding Ring	Cover	
125 VAC HV-2 (switch)					
125 VAC HV-3	293651-2 (HV3 (6X) + HV2)	0			
125 VAC HV-4			1740316-1	293587-1	
125 VAC HV-5					
42 VDC LV-2	293651-4 (LV2 (6X) + HV2)	0			

dy	Cover	
0		
_		
	293587-1	0
0		
	0	293587-1

Bridge Connector		
293647-1 (HV4-HV5)	0	
293647-1 (HV4-HV5)	0	

4 Pole Version UL Style

For more technical specifications go to **te.com/lighting**

9		PCB	Male (socket) Kit for Pins (to be used with pin contact)	Female (plug) Kit for Socket (to be used with socket contact)
	Key Gray		293703-3	293702-3
	Key White	293415-1	293703-1	293702-1
	Key Black	293415-2	293703-2	293702-2

	Pin Contact	Socket Contact	Tool
Loose piece	166293-1	166291-1	169341-1 or 91503-1
Small reel for reel fed Hand tool	5-166053-1	5-166051-1	169424-1
Large reel for applicator	166053-1	166051-1	SC-15 (on request)

Note that Grey key is different from Black & White

Cable Assembly - 4 pole	Female - Female
2ft	1-2083135-1
4ft	1-2083135-2
8ft	1-2083135-3
12ft	1-2083135-4
16ft	1-2083135-5
2ft	2-2083135-1
4ft	2-2083135-2
8ft	2-2083135-3
12ft	2-2083135-4
16ft	2-2083135-5

	Male - Female	
8ft	1-2083136-1	•
12ft	1-2083136-2	•
8ft	2-2083136-1	0
12ft	2-2083136-2	0











TE Connectivity Assembly Instructions

te.com/lighting

Assembly Instructions



573)









Step 1
Slide the tube on the cable.

Step 2Crimp the contacts on the wire.

Step 3Slide the housing on the contacts.

Step 4Slide the tube on the housing.

Step 5Position the ringclip on the tube and push.

Ready!Remove the ringclip strain.

Assembly Instructions














Step 1
Slide the tube on the cable.

Step 2Crimp the contacts on the wire.

Step 3Slide the housing on the contacts.

Step 4Slide the tube on the housing.



Assembly Instructions SPT-2











Step 1
Slide the tube on the cable.

Step 2Crimp the contacts on the wire.

Step 3Slide the housing on the contacts.

Step 4Slide the tube on the housing.

FOR MORE INFORMATION

te.com/lighting

TE Technical Support

Internet: te.com/help

USA: +1 (800) 522-6752 Canada: +1 (905) 475-6222 Mexico: +52 (0) 55-1106-0800 Latin/South America: +54 (0) 11-4733-2200 Germany: +49 (0) 6251-133-1999 UK: +44 (0) 800-267266 France: +33 (0) 1-3420-8686 Netherlands: +31 (0) 73-6246-999 China: +86 (0) 400-820-6015

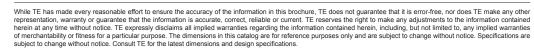
Part numbers in this brochure are RoHS Compliant*, unless marked otherwise.

te.com

© 2011 Tyco Electronics Corporation, a TE Connectivity Ltd. company. All Rights Reserved. 1773457-7 CIS EMEA PDF 08/2011

NECTOR, TE Connectivity, TE connectivity (logo) and TE (logo) are trademarks.

Other logos, products and/or company names might be trademarks of their respective owners.





^{*}as defined at te.com/leadfree

Mouser Electronics

Authorized Distributor

Click to View Pricing, Inventory, Delivery & Lifecycle Information:

TE Connectivity: 2181195-4