

**Micro Commercial Components** Micro Commercial Components 130 W Cochran St, Unit B Simi Valley, CA 93065

Tel:818-701-4933

# ER3A **THRU** ER3M

- Lead Free Finish/Rohs Compliant (Note1) ("P"Suffix designates Compliant. See ordering information)
- Epoxy meets UL 94 V-0 flammability rating
- Moisture Sensitivity Level 1 Easy Pick And Place
- High Temp Soldering: 260°C for 10 Seconds At Terminals
- Super Fast Recovery Times For High Efficiency
- Halogen free available upon request by adding suffix "-HF"

**Maximum Ratings** 

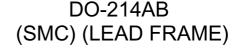
- Operating Temperature: -50°C to +175°C
- Storage Temperature: -50°C to +175°C
- Typical Thermal Resistance; 16 °C/W Junction To Lead

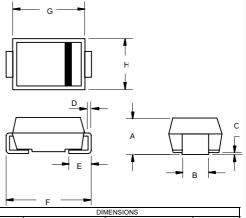
MCC Catalog	Device Marking	Maximum Recurrent	Maximum RMS	Maximum DC
Number		Peak Reverse	Voltage	Blocking
		Voltage	_	Voltage
ER3A	ER3A	50V	35V	50V
ER3B	ER3B	100V	70V	100V
ER3C	ER3C	150V	105V	150V
ER3D	ER3D	200V	140V	200V
ER3G	ER3G	400V	280V	400V
ER3J	ER3J	600V	420V	600V
ER3K	ER3K	800V	560V	800V
ER3M	ER3M	1000V	700V	1000V

# Electrical Characteristics @ 25°C Unless Otherwise Specified

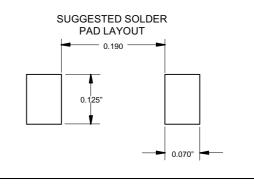
Average Forward Current	I <sub>F(AV)</sub>	3.0A	T <sub>L</sub> = 75°C
Peak Forward Surge Current	I <sub>FSM</sub>	100A	8.3ms, half sine
Maximum Instantaneous Forward Voltage ER3A-3D ER3G ER3J~3M	$V_{F}$	.95V 1.25V 1.70V	I <sub>FM</sub> = 3.0A; T <sub>J</sub> = 25°C*
Maximum DC Reverse Current At Rated DC Blocking Voltage	I <sub>R</sub>	5μΑ 200μΑ	T <sub>J</sub> = 25°C T <sub>J</sub> = 100°C
Maximum Reverse Recovery Time ER3A~ER3J ER3K~ER3M	Trr	35ns 75ns	I <sub>F</sub> =0.5A, I <sub>R</sub> =1.0A, I <sub>rr</sub> =0.25A
Typical Junction Capacitance	Сл	45pF	Measured at 1.0MHz, V <sub>R</sub> =4.0V

3 Amp Super Fast Recovery Silicon Rectifier 50 to 1000 Volts





Billicitore						
	INCHES		MM			
DIM	MIN	MAX	MIN	MAX	NOTE	
Α	.079	.103	2.00	2.62		
В	.108	.128	2.75	3.25		
С	.002	.008	0.051	0.203		
D	.006	.012	0.152	0.305		
Е	.030	.060	0.76	1.52		
F	305	.320	7.75	8.13		
G	.260	.280	6.60	7.11		
Н	.220	.245	5.59	6.22		



<sup>\*</sup>Pulse test: Pulse width 300 µsec, Duty cycle 2%



## ER3A thru ER3M

Figure 1 Typical Forward Characteristics

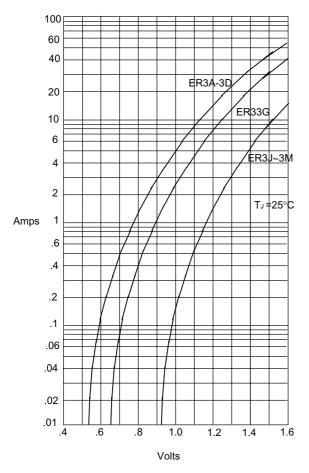


Figure 2
Forward Derating Curve

3.0

2.5

2.0

Amps

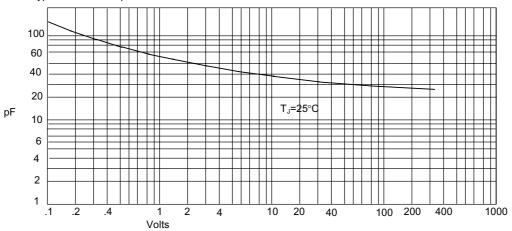
1.5

Single Phase, Half Wave
60Hiz Resistive or Inductive Load
0 50 70 90 110 130 150 170

Average Forward Rectified Current - Amperes/ersus Lead Temperature -  $^{\circ}\text{C}$ 

Instantaneous Forward Current - Amperesversus Instantaneous Forward Voltage - Volts

Figure 3
Typical Junction Capacitance



Junction Capacitance - pF*versus* Reverse Voltage - Volts



## ER3A thru ER3M

Figure 4 Typical Reverse Characteristics

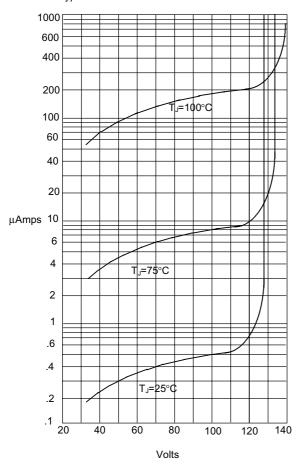
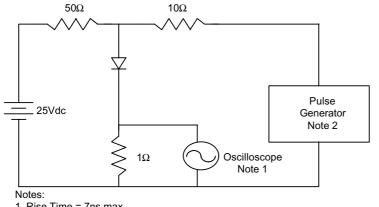


Figure 5 Peak Forward Surge Current 150 125 100 75 Amps 50 25 0 20 60 80 100 6 8 10 40 Cycles

> Peak Forward Surge Current - Amperesversus Number Of Cycles At 60Hz - Cycles

Instantaneous Reverse Leakage Current - MicroAmperesersus Percent Of Rated Peak Reverse Voltage - Volts

Reverse Recovery Time Characteristic And Test Circuit Diagram



+0.5A -0.25 1cm Set Time Base for 20/100ns/cm

1. Rise Time = 7ns max.

Input impedance = 1 megohm, 22pF

2. Rise Time = 10ns max.

Source impedance = 50 ohms

3. Resistors are non-inductive



# **Ordering Information:**

Device	Packing	
Part Number-TP	Tape&Reel: 3Kpcs/Reel	

Note: Adding "-HF" suffix for halogen free, eg. Part Number-TP-HF

#### \*\*\*IMPORTANT NOTICE\*\*\*

**Micro Commercial Components Corp.** reserves the right to make changes without further notice to any product herein to make corrections, modifications, enhancements, improvements, or other changes. **Micro Commercial Components Corp.** does not assume any liability arising out of the application or use of any product described herein; neither does it convey any license under its patent rights, nor the rights of others. The user of products in such applications shall assume all risks of such use and will agree to hold **Micro Commercial Components Corp.** and all the companies whose products are represented on our website, harmless against all damages.

#### \*\*\*LIFE SUPPORT\*\*\*

MCC's products are not authorized for use as critical components in life support devices or systems without the express written approval of Micro Commercial Components Corporation.

#### \*\*\*CUSTOMER AWARENESS\*\*\*

Counterfeiting of semiconductor parts is a growing problem in the industry. Micro Commercial Components (MCC) is taking strong measures to protect ourselves and our customers from the proliferation of counterfeit parts. MCC strongly encourages customers to purchase MCC parts either directly from MCC or from Authorized MCC Distributors who are listed by country on our web page cited below. Products customers buy either from MCC directly or from Authorized MCC Distributors are genuine parts, have full traceability, meet MCC's quality standards for handling and storage. MCC will not provide any warranty coverage or other assistance for parts bought from Unauthorized Sources. MCC is committed to combat this global problem and encourage our customers to do their part in stopping this practice by buying direct or from authorized distributors.