Features/Benefits

- Low profile design saves space
- Thru-hole and surface mount models
- Tape and reel packaging available
- RoHS compliant

Typical Applications

- Address switch for industrial controls
- Logic switching for computers and peripherals
- Function controlling for numerous applications







Specifications

CONTACT RATING: 25 mA @ 24 V DC or 100 mA @ 5 V DC.

MECHANICAL AND ELECTRICAL LIFE: 1,000 cycles at rated loads.

CONTACT RESISTANCE: 50 m Ω max. initial.

INSULATION RESISTANCE: 100 MΩ between terminals.

DIELECTRIC WITHSTANDING VOLTAGE: 300 V DC min. for 1 min-

ute.

STORAGE TEMPERATURE: -40°C to 85°C.

OPERATING TEMPERATURE: -40°C to 85°C.

OPERATING FORCE: 800 grams max.

SOLDERABILITY: Dip and look solderability testing per C&K spec. #448. Unplated edges of terminals permitted.

PACKAGING: Switches supplied in rigid dispensing tubes in fulltube quantities only, this may affect order quantity. Numbers of switches per tube varies with model. Tape and reel packaging also available for surface mount options.

Materials

HOUSING: PPS, color black (UL94V-0). COVER: PPS, color black (UL94V-0).

ACTUATOR: PA6T (UL94-0)

CONTACTS: Gold plated Beryllium copper.
TERMINALS: Gold plate over nickel plated brass.

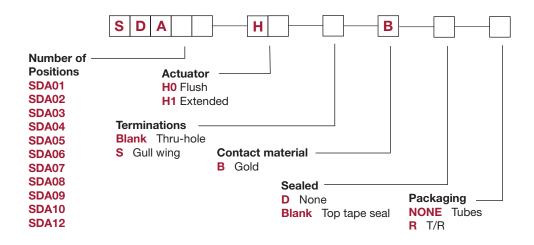
TAPE SEAL: Polyimide.

Note: Specifications and materials listed above are for switches with standard options. For information on specific and custom switches, consult Customer Service Center. For Tin Lead options consult customer service center.

How To Order

The Build-A Switch concept allows you to mix and match options to create the switch you need. Below is a complete listing of options shown in catalog. To order, simply select desired option from each category and place in the appropriate box.

All switches supplied in "OFF" position.





Dimensions are shown: Inch (mm) Specifications and dimensions subject to change



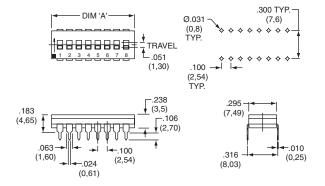
28 may 18



Flush Actuator - No Tape, Thru-hole Terminals



SDA08H0BD



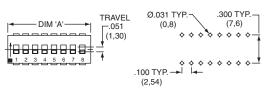
NOTE: SDA 01 options are 4,25mm thick

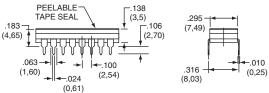
ROHS PART NUMBER	NO. POS.	DIM. 'A'	QUANTITY PER TUBE	
SDA01H0BD	1	.178 (4,52)	100	
SDA02H0BD	2	.278 (7,06)	60	
SDA03H0BD	3	.378 (9,60)	45	
SDA04H0BD	4	.476 (12,10)	35	
SDA05H0BD	5	.578 (14,68)	30	
SDA06H0BD	6	.676 (17,18)	25	
SDA07H0BD	7	.778 (19,76)	20	
SDA08H0BD	8	.876 (22,26)	20	
SDA09H0BD	9	.978 (24,84)	15	
SDA10H0BD	10	1.076 (27,34)	15	
SDA12H0BD	12	1.279 (32,50)	14	
Schematic 00000000				
SPST				

Flush Actuator - With Top Tape, Thru-hole Terminals



SDA08H0B





NOTE: SDA 01 options are 4,25mm thick

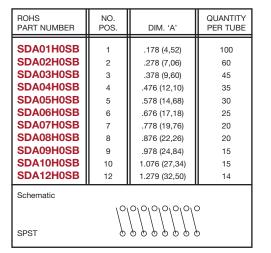
		_			
ROHS PART NUMBER	NO. POS.	DIM. 'A'	QUANTITY PER TUBE		
SDA01H0B SDA02H0B SDA03H0B SDA04H0B SDA05H0B SDA06H0B SDA07H0B SDA09H0B SDA09H0B SDA10H0B SDA12H0B	1 2 3 4 5 6 7 8 9 10	.178 (4,52) .278 (7,06) .378 (9,60) .476 (12,10) .578 (14,68) .676 (17,18) .778 (19,76) .876 (22,26) .978 (24,84) 1.076 (27,34) 1.279 (32,50)	100 60 45 35 30 25 20 20 15		
Schematic O O O O O O O O O O O O O O O O O O O					

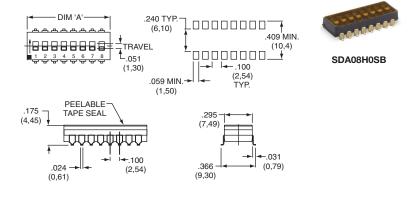




Low Profile DIP Switches

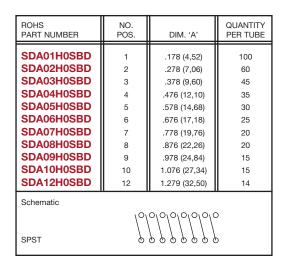
Flush Actuator - With Top Tape, Surface Mount Terminals

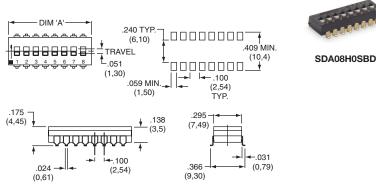




NOTE: SDA 01 options are 4,25mm thick

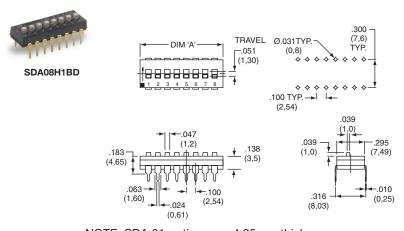
Flush Actuator - No Tape, Surface Mount Terminals





NOTE: SDA 01 options are 4,25mm thick

Extended Actuator - No Top Tape, Thru-hole Terminals



ROHS PART NUMBER	NO. POS.	DIM. 'A'	QUANTITY PER TUBE		
SDA01H1BD	1	.178 (4,52)	100		
SDA02H1BD	2	.278 (7,06)	60		
SDA03H1BD	3	.378 (9,60)	45		
SDA04H1BD	4	.476 (12,10)	35		
SDA05H1BD	5	.578 (14,68)	30		
SDA06H1BD	6	.676 (17,18)	25		
SDA07H1BD	7	.778 (19,76)	20		
SDA08H1BD	8	.876 (22,26)	20		
SDA09H1BD	9	.978 (24,84)	15		
SDA10H1BD	10	1.076 (27,34)	15		
SDA12H1BD	12	1.279 (32,50)	14		
Schematic					
10101010101010					
SPST 000000					

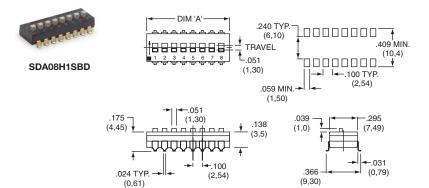
NOTE: SDA 01 options are 4,25mm thick



Dimensions are shown: Inch (mm)



Extended Actuator - No Top Tape, Surface Mount Terminals

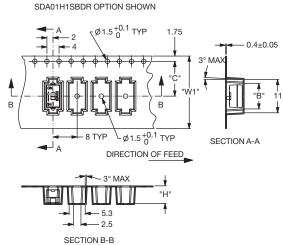


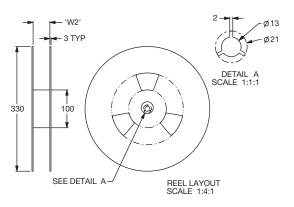
NOTE: SDA 01 options are 4,25mm thick

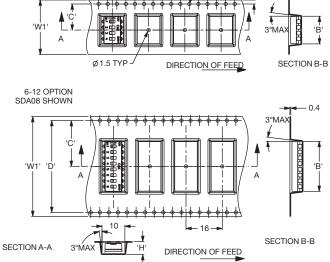
ROHS	NO.	DIM. 'A'	QUANTITY		
PART NUMBER	POS.		PER TUBE		
SDA01H1SBD	1	.178 (4,52)	100		
SDA02H1SBD	2	.278 (7,06)	60		
SDA03H1SBD	3	.378 (9,60)	45		
SDA04H1SBD	4	.476 (12,10)	35		
SDA05H1SBD	5	.578 (14,68)	30		
SDA06H1SBD	6	.676 (17,18)	25		
SDA07H1SBD	7	.778 (19,76)	20		
SDA08H1SBD	8	.876 (22,26)	20		
SDA09H1SBD	9	.978 (24,84)	15		
SDA10H1SBD SDA12H1SBD	10 12	1.076 (27,34) 1.279 (32,50)	15 15 14		
Schematic					
SPST					

Tape & Reel Packaging - Surface Mount Options only

MOD 'S' OF	EL NO. PTION	DIM. 'H' (REF.)	DIM. 'W1' (REF.)	DIM. 'W2' (REF.)	DIM. 'B' (REF.)	DIM. 'C' (REF.)	DIM. 'D' (REF.)	QUANTITY PER REEL
SDA01 H0	5.2	24.0	24.4	8.5	11.5	N/A	1500 ·	
	H1	5.8	24.0	24.4	0.5	11.5	IN/A	1450
	HO	4.8	24.0	24.4	7.9	11.5	N/A	750
	H1	5.8	24.0					700
SDA03	Ю	4.8	24.0	24.4	10.4	11.5	N/A	750
ODAGO	H1	5.8	24.0	27.7				700
SDA04	H0	4.8	24.0	24.4	12.9	11.5	N/A	750
00/104	H1	5.8	24.0	2-77	12.0	11.0		700
SDA05	H0	4.8	24.0	24.4	15.4	11.5	N/A	750
00/100	H1	5.8						700
SDA06	H0	4.8	32.0	32.4	18.0	14.2	28.4	750
05/100	H1	5.8						700
SDA07	H0	4.8	32.0	32.4	20.5	14.2	28.4	750
OD/10/	H1		NOT CURRENTLY AVAILABLE IN TAPE AND REEL					
SDA08	H0	4.8	44.0	44.4	22.7	20.2	40.4	750
00/100	H1	5.8						700
SDA09	H0	4.8	44.0	44.4	25.5	20.2	40.4	750
SDA09	H1	5.8						700
SDA10	H0	4.8	44.0		28.1	20.2	40.4	750
	H1	5.8						700
SDA12	H0	4.8	44.0	44.4	33.2	20.2	40.4	750
JUDATE	NOT CURRENTLY AVAILABLE IN TAPE AND RE				REEL			









Dimensions are shown: Inch (mm) Specifications and dimensions subject to change



2-5 OPTION SDA04 SHOWN

Mouser Electronics

Authorized Distributor

Click to View Pricing, Inventory, Delivery & Lifecycle Information:

C&K Switches:

SDA02H0B SDA02H0BD SDA02H0SB SDA02H0SBD SDA02H0SBR SDA02H1BD SDA02H1SBD SDA03H0B
SDA03H0BD SDA03H0SB SDA03H0SBD SDA03H1BD SDA03H1SBD SDA04H0B SDA04H0BD SDA04H0SB
SDA04H0SBD SDA04H1BD SDA04H1SBD SDA05H0B SDA05H0BB SDA05H0SB SDA05H0SBD SDA05H1BD
SDA05H1SBD SDA06H0B SDA06H0BD SDA06H0SB SDA06H0SBD SDA06H1BD SDA06H1SBD SDA07H0B
SDA07H0BD SDA07H0SB SDA07H0SBD SDA07H1BD SDA07H1SBD SDA08H0BD SDA08H0BB SDA08H0BB
SDA08H0SBD SDA08H1BD SDA08H1SBD SDA09H0B SDA09H0BB SDA09H0SB SDA09H0SBD SDA09H1BD
SDA09H1SBD SDA10H0B SDA10H0BD SDA10H0SB SDA10H0SBD SDA10H1BD SDA10H1SBD SDA12H0B
SDA12H0BD SDA12H0SB SDA12H0SBD SDA12H1BD SDA12H1SBD SDA06H0SBR SDA10H0SBR
SDA01H0SBR SDA05H0SBR SDA09H0SBR SDA01H1SBD SDA01H0BB SDA01H1BD SDA01H1BD SDA01H1BD
SDA08H0SBR SDA04H0SBR SDA01H0SB SDA01H1SBD SDA01H1BD SDA01H1BD SDA02H1SBDR
SDA04H1SBDR SDA08H1SBDR