EMI Cores ESD-FPL Series Solid Cores for Flat Cables for High Frequency (Bare)



Overview

The KEMET ESD-FPL Series solid cores are designed for use on flat cables. A wide range of Nickel Zinc (NiZn) options are available in bare type and allows for targeting of specific high frequency ranges.

EMI cores are part of a family of passive components which address the issues of noise or electromagnetic interference (EMI) in circuits or systems.

Applications

- Office equipment
- Home appliances
- Inkjet printers
- Consumer electronics
- Industrial equipment
- · Test and measurement equipment
- Medical equipment
- · Audio-visual equipment

Benefits

- NiZn ≤ 300 MHz (FM band range) options available
- · Solid construction
- · Wide range of products available
- · Thin and minimal gap solutions available





Part Number System

ESD-	FPL-	14.5-	3	
Series	Form Type	Core Size Outer Length Code (mm)	Core Size Thickness (mm)	
ESD-	Solid	See Table 1	See Table 1	

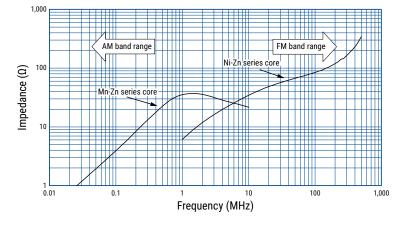
Core Material and Effective Frequency Range

There are two ferrite material options for KEMET EMI Cores: Nickel-Zinc (NiZn) and Manganese Zinc (MnZn). Each core material has a different resistance and effective frequency range. The MnZn core material has a lower resistance compared to the NiZn; therefore, adequate insulation is required before use.

The NiZn core material is typically effective for frequencies in the MHz band range such as the FM-band, while the MnZn core material is typically effective for the kHz band range such as the AMband. See Figure 1.

It is recommended to measure the actual frequency range effectiveness in the target application.

Figure 1 – Effective band range of Mn-Zn and Ni-Zn ferrite core material. (Representative example, measured with same-dimension ring core)



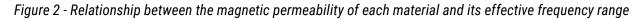


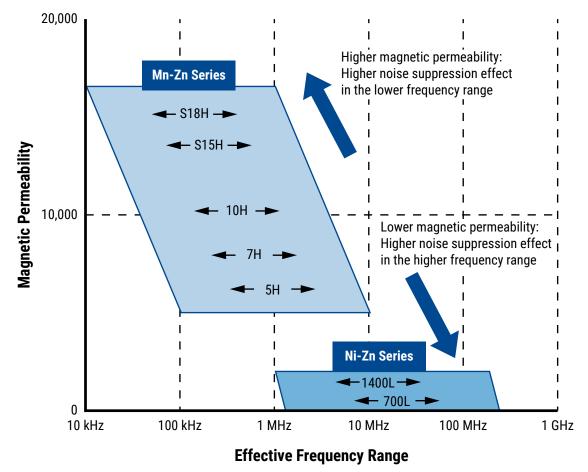
Magnetic Permeability of Ferrite Material

In order to achieve most efficient noise reduction, it is important to select the material according to the target frequency band. Depending on its magnetic permeability, a particular ferrite material will be effective in a certain frequency band. A schematic representation of the relationship between the magnetic permeability of each material and the corresponding effective band range is shown in Figure 1. Materials with higher magnetic permeability are effective in the lower frequency range, while those with lower magnetic permeability are effective in the higher frequency range. Thus, Mn-Zn products are mainly used for reducing conduction noise, while Ni-Zn products are commonly used for radiation noise countermeasures.

The effective frequency range varies depending on core shape, size and number of windings. This frequency dependence of the magnetic permeability as shown in the figure serves for reference purposes only and it should be tested on the actual device to determine its effectiveness.

S18H, S15H, 10H, 7H, 5H, 1400L and 700L are KEMET's proprietary ferrite material names. Other materials can also be available on request.





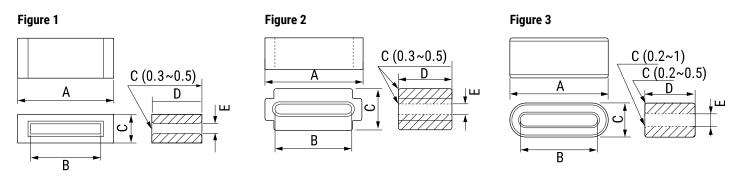


Environmental Compliance

All KEMET EMI cores are RoHS compliant.

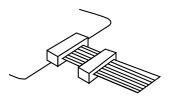


Dimensions – Millimeters



See Table 1 for dimensions

Installation Example





Performance Characteristics

Item	Performance Characteristics
Operating temperature	-25°C to +85°C
Frequency range	High frequency
Outer length	14.5 – 80.0 mm
Outer width	2.75 – 12.0 mm
Inner length	11.0 – 68.6 mm
Inner width	0.7 – 2.2 mm
Thickness	3.0 – 15.0 mm
Туре	Bare
Material	NiZn 700L

Table 1A – Ratings & Part Number Reference

Part		Di	mensions	(mm)		Weight	Applicable		ape Remarks	Frequency Range ¹	Mate	Material	
Number	A	В	С	D	E	(g)	Cable	Shape		≤ 300 MHz (FM band range)	MnZN	NiZn	
ESD-FPL-14.5-3	14.5 ±0.5	11.0 ±0.7	2.75 ±0.3	3.0 ±0.3	0.80 ±0.15	3.80	FPC, FFC	Figure 3	Thin type	Х	-	700L	
ESD-FPL-14.5-5	14.5 ±0.7	11.0 ±0.8	2.75 ±0.4	5.0 ±0.5	0.80 ±0.30	3.90	FPC, FFC	Figure 3	Thin type	Х	-	700L	
ESD-FPL-14.5-8	14.5 ±0.7	11.0 ±0.8	2.75 ±0.4	8.0 ±0.5	0.80 ±0.30	4.20	FPC, FFC	Figure 3	Thin type	Х	-	700L	
ESD-FPL-14.5-10	14.5 ±0.6	11.0 ±0.8	2.75 ±0.4	10.0 ±0.5	0.80 ±0.20	4.20	FPC, FFC	Figure 3	Thin type	Х	-	700L	
ESD-FPL-16-12	16.0 ±0.5	11.5 ±0.3	4.5 ±0.3	12.0 ±0.4	0.85 ±0.15	3.40	8 Core	Figure 3	1	Х	-	700L	
ESD-FPL-18-8	18.0 ±1.0	14.0 ±0.6	5.0 ±0.4	8.0 ±0.5	1.00 ±0.20	2.90	10 Core	Figure 3		Х	-	700L	
ESD-FPL-18-12	18.0 ±0.7	14.0 ±0.5	5.0 ±0.3	12.0 ±0.3	1.00 ±0.15	8.20	FPC, FFC	Figure 3		Х	-	700L	
ESD-FPL-18.7-3	18.7 ±0.6	15.0 ±0.6	2.75 ±0.4	3.0 ±0.5	0.70 ±0.20	3.40	FPC, FFC	Figure 3	Thin type	Х	-	700L	
ESD-FPL-18.7-12	18.7 ±0.6	15.0 ±0.6	2.75 ±0.4	12.0 ±0.5	0.70 ±0.20	6.00	FPC, FFC	Figure 3	Thin type	Х	-	700L	
ESD-FPL-21-8	21.0 ±0.8	17.0 ±0.7	5.0 ±0.3	8.0 ±0.3	0.80 ±0.30	3.50	FPC, FFC	Figure 3		Х	-	700L	
ESD-FPL-13	23.8 ±0.7	18.8 ±0.5	6.3 ±0.5	15.0 ±0.6	1.10 ±0.50	9.30	13 Core	Figure 3		Х	-	700L	
ESD-FPL-24.5-8	24.5 ±1.0	20.0 ±0.8	4.5 ±0.5	8.0 ±0.5	0.90 ±0.20	6.60	FPC, FFC	Figure 3		Х	-	700L	
ESD-FPL-25-12	25.0 ±0.9	21.0 ±0.8	5.0 ±0.5	12.0 ±0.6	0.85 ±0.35	5.70	16 Core	Figure 3		Х	-	700L	
ESD-FPL-27-8	27.0 ±1.0	22.0 ±0.7	6.5 ±0.3	8.0 ±0.2	1.30 ±0.15	8.40	16 Core	Figure 3		Х	-	700L	
ESD-FPL-7	28.0 ±0.6	23.5 ±0.5	7.7 ±0.3	7.0 ±0.6	1.50 ±0.25	5.80	16 Core	Figure 2		Х	-	700L	
ESD-FPL-15	28.0 ±0.5	23.0 ±0.4	7.7 ±0.3	14.6 ±0.4	1.50 ±0.20	12.40	16 Core	Figure 2		Х	-	700L	
ESD-FPL-28-10	28.0 ±1.0	24.0 ±0.8	5.0 ±0.5	10.0 ±0.5	0.80 +0.50,-0.30	7.20	FPC, FFC	Figure 3		Х	-	700L	
ESD-FPL-32-8	32.0 ±1.0	28.0 ±0.7	5.0 ±0.3	8.0 ±0.3	0.80 ±0.15	5.40	FPC, FFC	Figure 3		Х	-	700L	
ESD-FPL-32-12	32.0 ±1.0	28.0 ±0.7	5.0 ±0.3	12.0 ±0.3	0.80 ±0.15	7.40	FPC, FFC	Figure 3		Х	-	700L	
ESD-FPL-20-12	33.2 ±1.0	27.0 ±1.0	8.0 ±0.6	12.0 ±0.6	1.50 ±0.60	12.20	20 Core	Figure 3		Х	-	700L	
Part	A	В	C	D	E	(g)	Applicable	Shape	Remarks	≤ 300 MHz (FM band range)	MnZn	NiZn	
Number			Dimensio	ns		Weight	Cable	Sinape	Nemarks	Frequency Range ¹	Mate	erial	

¹ Frequency range is for reference only. Please test with actual device before use.

* Other sizes available on request. Please contact KEMET.



Part		Dimensions (mm)					Applicable			Frequency Range ¹	· · Mat	
Number	A	В	С	D	E	(g)	Cable	Shape	Remarks	≤ 300 MHz (FM band range)	MnZN	NiZn
ESD-FPL-20-15	33.2 ±0.8	27.0 ±0.8	8.0 ±0.5	15.0 ±0.4	1.50 ±0.50	15.40	20 Core	Figure 3		Х	-	700L
ESD-FPL-33.5-8	33.5 ±1.0	27.5 ±0.8	6.5±0.5	8.0 ±0.4	1.50 ±0.40	7.00	20 Core	Figure 3		Х	-	700L
ESD-FPL-34-15	34.0 ±1.0	30.0 ±0.7	6.0 ±0.3	15.0 ±0.3	0.80 ±0.15	12.60	FPC, FFC	Figure 3		Х	-	700L
ESD-FPL-35-8	35.0 ±1.5	30.0 ±1.0	8.0 ±0.5	8.0 ±0.8	1.30 ±0.35	8.40	22 Core	Figure 3		Х	-	700L
ESD-FPL-16	37.0 ±0.8	25.4 ±0.8	12.0 ±0.4	12.7 ±0.4	1.90 ±0.20	24.90	16 Core	Figure 1		Х	-	700L
ESD-FPL-38-12	38.0 ±1.2	34.0 ±0.8	5.0 ±0.5	12.0 ±0.5	0.80 ±0.30	8.80	FPC, FFC	Figure 3		Х	-	700L
ESD-FPL-38.5-8	38.5 ±1.2	35.0 ±0.8	4.0 ±0.5	8.0 ±0.5	0.80 ±0.25	7.50	FPC, FFC	Figure 3		Х	-	700L
ESD-FPL-38.5-12	38.5 ±1.2	35.0 ±0.8	4.0 ±0.5	12.0 ±0.6	0.80 ±0.30	8.50	FPC, FFC	Figure 3		Х	-	700L
ESD-FPL-40-10	40.0 ±1.5	34.8 ±1.0	6.5±0.5	10.0 ±0.5	1.30 ±0.30	8.00	26 Core	Figure 3		Х	-	700L
ESD-FPL-40-12	40.0 ±1.5	34.8 ±1.5	6.5±0.5	12.0 ±0.8	1.30 ±0.55	6.90	26 Core	Figure 3		Х	-	700L
ESD-FPL-40-15	40.0 ±1.0	34.8 ±1.0	6.5±0.5	15.0 ±0.6	1.30 ±0.25	7.70	26 Core	Figure 3		Х	-	700L
ESD-FPL-26	41.2 ±1.0	35.0 ±1.0	7.7 ±0.6	15.0 ±0.4	1.50 ±0.40	18.20	26 Core	Figure 3		Х	-	700L
ESD-FPL-45.2-8	45.2 ±1.2	40.0 ±1.0	6.5 ±0.5	8.0 ±0.5	1.30 ±0.30	8.50	30 Core	Figure 3		Х	-	700L
ESD-FPL-45-12	45.2 ±1.0	40.0 ±1.0	6.5 ±0.6	12.0 ±0.6	1.50 ±0.40	13.70	30 Core	Figure 3		Х	-	700L
ESD-FPL-49.6-12	49.6 ±1.2	44.5 ±1.0	6.5 ±0.7	12.0 ±0.5	1.30 ±0.40	8.50	32 Core	Figure 3		Х	-	700L
ESD-FPL-57.6-12	57.6 ±1.2	52.0 ±1.0	6.5 ±0.8	12.0 ±0.7	1.30 ±0.70	8.80	40 Core	Figure 3		Х	-	700L
ESD-FPL-34	60.0 ±0.8	48.5 ±0.8	12.0 ±0.8	12.7 ±0.5	2.20 ±0.30	37.70	34 Core	Figure 1		Х	-	700L
ESD-FPL-50	80.0 ±1.0	68.6 ±1.0	12.0 ±0.8	12.7 ±0.5	1.90 ±0.30	51.20	50 Core	Figure 1		Х	-	700L
Part	A	В	C	D	E	(g)	Applicable	Shape	Remarks	≤ 300 MHz (FM band range)	MnZn	NiZn
Number		Dimensions					Cable	Silape	Nema KS	Frequency Range ¹	Mate	erial

Table 1A - Ratings & Part Number Reference cont.

¹ Frequency range is for reference only. Please test with actual device before use.

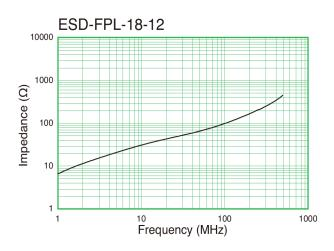
* Other sizes available on request. Please contact KEMET.

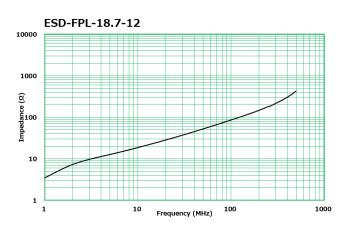
Table 1B - Not for New Design Ratings & Part Number Reference

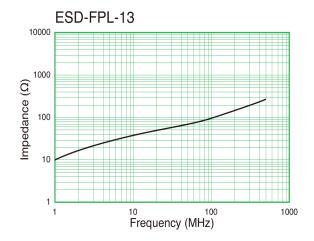
Part Number		I	Dimensions	Applicable				
	Α	В	С	D	E	Cable	Shape	Remarks
ESD-FPL-18-6	18.0	14.0	5.00	6	1.00	FPC, FFC	Figure 3	İ
ESD-FPL-18.7-7	18.7	15.0	2.75	7	0.70	FPC, FFC	Figure 3	Thin type
ESD-FPL-18.7-10	18.7	15.0	2.75	10	0.70	FPC, FFC	Figure 3	Thin type
ESD-FPL-18.7-12	18.7	15.0	2.75	12	0.70	FPC, FFC	Figure 3	Thin type
ESD-FPL-21.5-8	21.5	16.5	6.50	8	1.30	12 Core	Figure 3	1
ESD-FPL-23.8-7	23.8	18.8	6.30	7	1.10	12 Core	Figure 3	
ESD-FPL-24-8	24.0	19.0	6.50	8	1.30	14 Core	Figure 3	1
ESD-FPL-24.5-6	24.5	20.0	4.50	6	0.90	FPC, FFC	Figure 3	1
ESD-FPL-31-9	31.0	27.0	5.00	9	0.55	FPC	Figure 3	Minimal gap type
ESD-FPL-31-12	31.0	27.0	5.00	12	0.55	FPC	Figure 3	Minimal gap type
ESD-FPL-33.5-10	33.5	27.5	6.50	10	1.30	20 Core	Figure 3	1
ESD-FPL-33.5-12	33.5	27.5	6.50	12	1.30	20 Core	Figure 3	1
ESD-FPL-35-5	35.0	30.0	8.00	5	1.30	22 Core	Figure 3	
Part	A	В	С	D	E	Applicable	Shane	Remarks
Number			Dimension	Cable	Shape	Remarks		

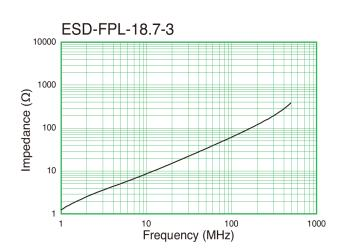


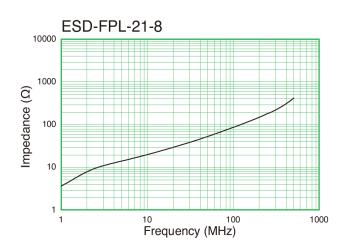
Impedance vs. Frequency

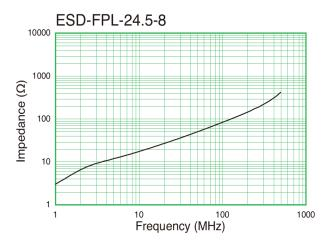




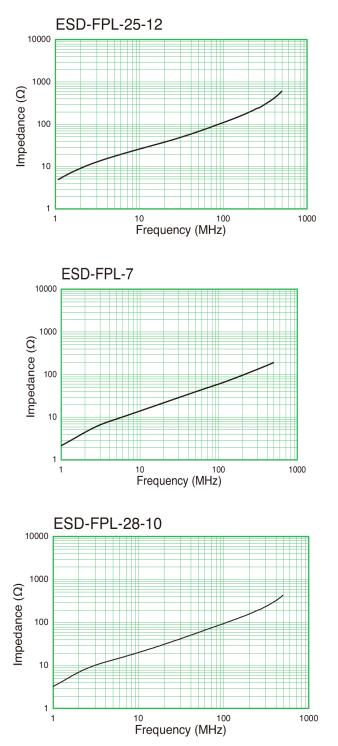


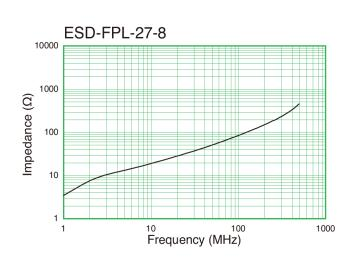


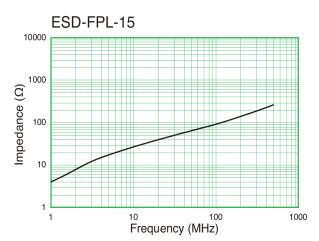


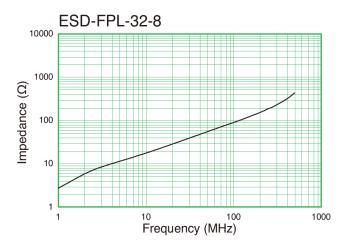




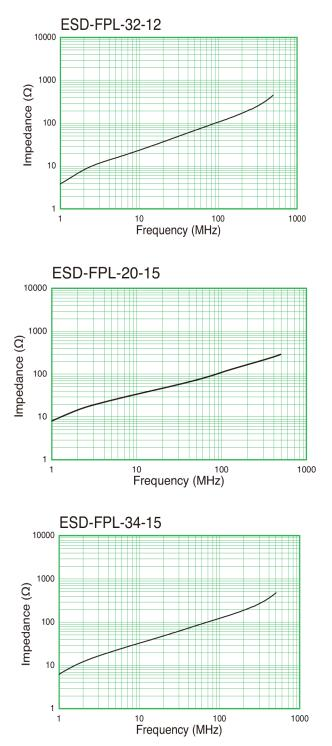


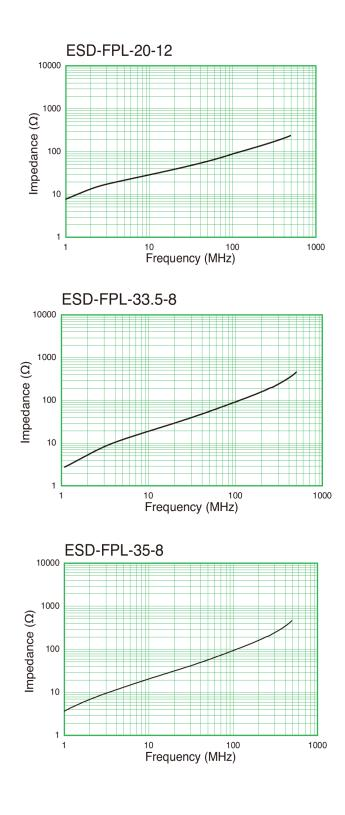




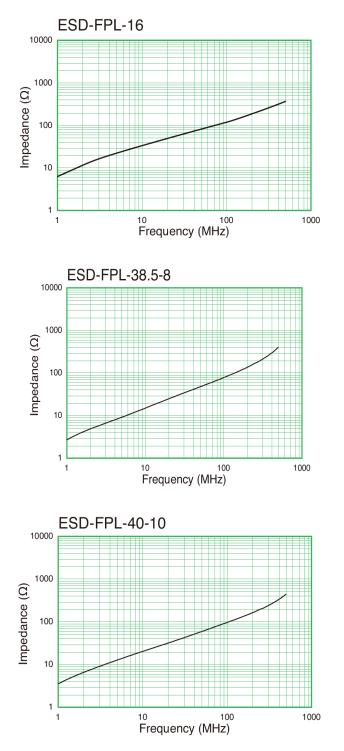


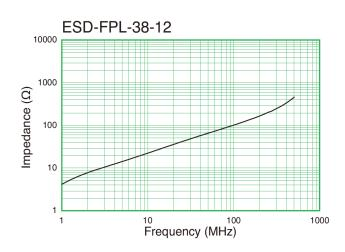


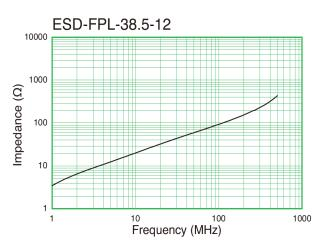


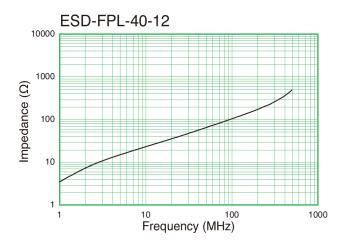




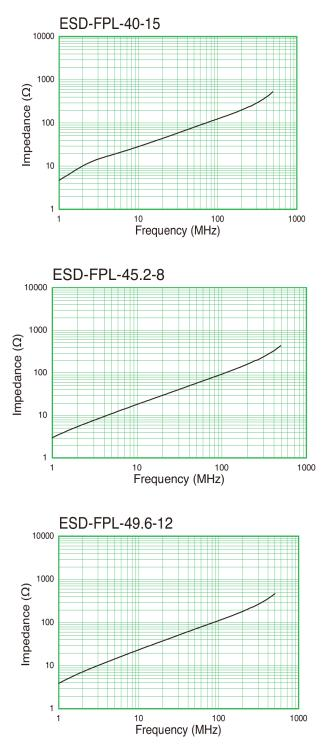


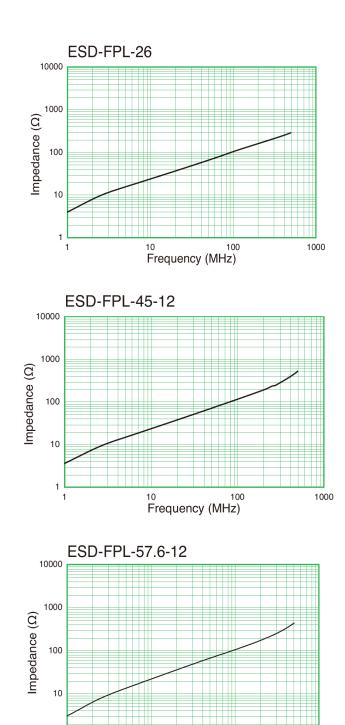












1

1

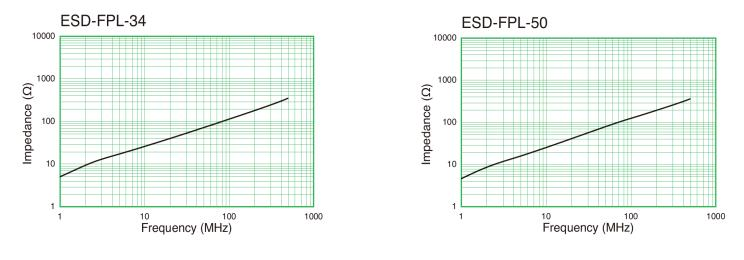
10

Frequency (MHz)

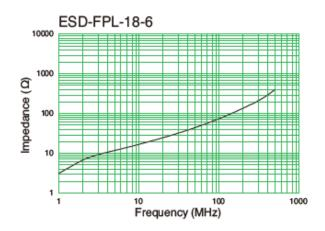
100

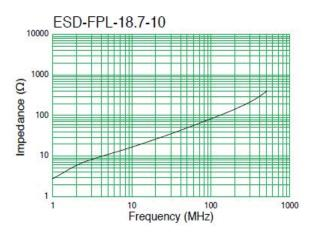
1000

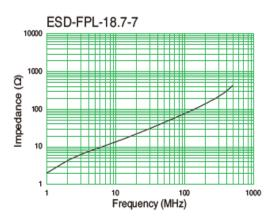


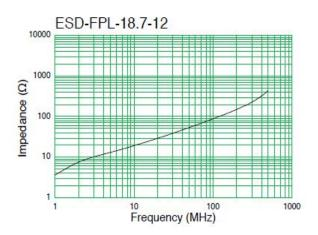


Impedance vs. Frequency - Not for New Design



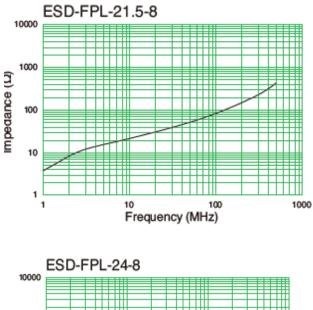


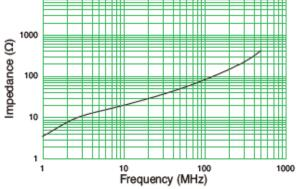


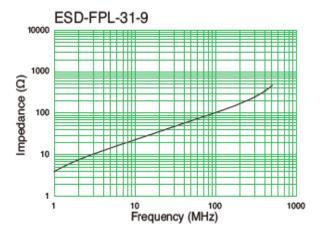


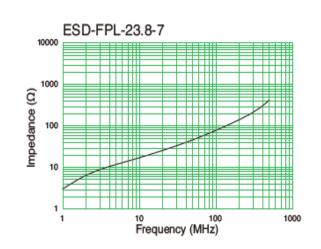


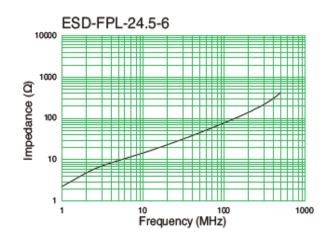
Impedance vs. Frequency - Not for New Design cont.

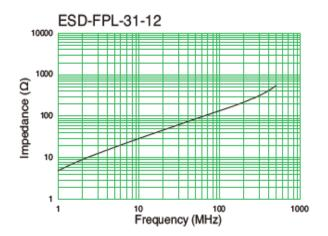






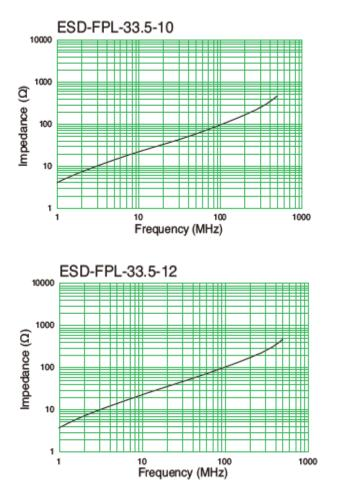


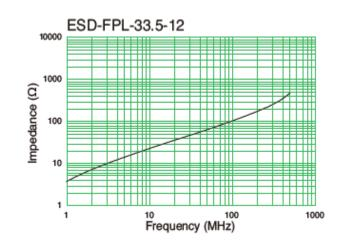






Impedance vs. Frequency - Not for New Design cont.







Packaging

Part Number	Packaging Type	Pieces per Box		
ESD-FPL-14.5-3		8,100		
ESD-FPL-14.5-5	-	5,040		
ESD-FPL-14.5-8		3,240		
ESD-FPL-14.5-10		2,700		
ESD-FPL-16-12		1,650		
ESD-FPL-18-8		2,000		
ESD-FPL-18-12		1,800		
ESD-FPL-18.7-3		5,760		
ESD-FPL-18.7-12		1,800		
ESD-FPL-21-8		2,400		
ESD-FPL-13		840		
ESD-FPL-24.5-8		1,800		
ESD-FPL-25-12		1,600		
ESD-FPL-27-8		960		
ESD-FPL-7		900		
ESD-FPL-15		720		
ESD-FPL-28-10		1,200		
ESD-FPL-32-8		960		
ESD-FPL-32-12	Тгоч	720		
ESD-FPL-20-12	Tray	800		
ESD-FPL-20-15	1	000		
ESD-FPL-33.5-8		1,200		
ESD-FPL-34-15		320		
ESD-FPL-35-8		880		
ESD-FPL-16		656		
ESD-FPL-38-12		900		
ESD-FPL-38.5-8		1,500		
ESD-FPL-38.5-12		1,125		
ESD-FPL-40-10		750		
ESD-FPL-40-12		540		
ESD-FPL-40-15		480		
ESD-FPL-26		960		
ESD-FPL-45.2-8		880		
ESD-FPL-45-12		720		
ESD-FPL-49.6-12		540		
ESD-FPL-57.6-12		480		
ESD-FPL-34		240		
ESD-FPL-50		180		



Handling Precautions

EMI Cores should be stored in normal working environments. While the EMI Cores themselves are quite robust in other environments, avoid exposure to high temperatures, high humidity, corrosive atmospheres and long term storage for case, snap-on and split types.

KEMET recommends that maximum storage temperature not exceed 40°C and maximum storage humidity not exceed 75% relative humidity. Atmospheres should be free of chlorine, sulfur and alkali bearing compounds. Avoid also storage near strong magnetic fields as this might magnetize the product.

Temperature fluctuations should be minimized to avoid condensation or cracks on the parts. Mechanical shocks can bring to cracks as well.

Export Control

For customers in Japan

For products that are controlled items subject to the "Foreign Exchange and Foreign Trade Law" of Japan, the export license specified by the law is required for export.

For customers outside Japan

EMI Core products should not be used or sold for use in the development, production, stockpiling or utilization of any conventional weapons or mass-destructive weapons (nuclear weapons, chemical or biological weapons, or missiles), or any other weapons.



KEMET Electronics Corporation Sales Offices

For a complete list of our global sales offices, please visit www.kemet.com/sales.

Disclaimer

All product specifications, statements, information and data (collectively, the "Information") in this datasheet are subject to change. The customer is responsible for checking and verifying the extent to which the Information contained in this publication is applicable to an order at the time the order is placed. All Information given herein is believed to be accurate and reliable, but it is presented without guarantee, warranty, or responsibility of any kind, expressed or implied.

Statements of suitability for certain applications are based on KEMET Electronics Corporation's ("KEMET") knowledge of typical operating conditions for such applications, but are not intended to constitute – and KEMET specifically disclaims – any warranty concerning suitability for a specific customer application or use. The Information is intended for use only by customers who have the requisite experience and capability to determine the correct products for their application. Any technical advice inferred from this Information or otherwise provided by KEMET with reference to the use of KEMET's products is given gratis, and KEMET assumes no obligation or liability for the advice given or results obtained.

Although KEMET designs and manufactures its products to the most stringent quality and safety standards, given the current state of the art, isolated component failures may still occur. Accordingly, customer applications which require a high degree of reliability or safety should employ suitable designs or other safeguards (such as installation of protective circuitry or redundancies) in order to ensure that the failure of an electrical component does not result in a risk of personal injury or property damage.

Although all product-related warnings, cautions and notes must be observed, the customer should not assume that all safety measures are indicted or that other measures may not be required.

When providing KEMET products and technologies contained herein to other countries, the customer must abide by the procedures and provisions stipulated in all applicable export laws and regulations, including without limitation the International Traffic in Arms Regulations (ITAR), the US Export Administration Regulations (EAR) and the Japan Foreign Exchange and Foreign Trade Act.

KEMET is a registered trademark of KEMET Electronics Corporation.