
CREE 💠

Cree® XLamp® XM-L LEDs



PRODUCT DESCRIPTION

The XLamp® XM-L LED is the industry's highest performance, single-die white lighting-class LED. The XLamp XM-L LED is 20% more efficient than the XLamp XP-G LED at the same current, and can deliver 1000 lumens with 100 lumens per watt efficacy. The XLamp XM-L LED offers Cree's industry-leading features: wide viewing angle, symmetrical package, unlimited floor life and electrically neutral thermal path.

XLamp XM-L LEDs can enable LED light into new applications that require tens of thousands of lumens, such as high bay and high-output area lighting. The XM-L is also the ideal choice for lighting applications where high light output and maximum efficacy are required, such as LED light bulbs, outdoor lighting, portable lighting, indoor lighting and solar-powered lighting.

FEATURES

•	Maximum	drive	current:	3000	MΑ

- Low thermal resistance: 2.5 °C/W
- Maximum junction temperature: 150 °C
- Viewing angle: 125°
- Available in cool white, 80-CRI minimum neutral white and 80-CRI, 85-CRI and 90-CRI warm white
- · ANSI-compatible chromaticity bins
- Unlimited floor life at
 ≤ 30 °C/85% RH
- Reflow solderable JEDEC J-STD-020C
- · Electrically neutral thermal path
- · RoHS and REACh compliant
- UL® recognized component (E349212)



TABLE OF CONTENTS

Characteristics2
Flux Characteristics3
Relative Spectral Power Distribution 4
Relative Flux vs. Junction
Femperature4
Electrical Characteristics5
Relative Flux vs. Current5
Relative Chromaticity vs. Current (Cool
White)6
Relative Chromaticity vs. Temperature
Cool White)6
Relative Chromaticity vs. Current
Warm White)7
Relative Chromaticity vs. Temperature
Warm White)7
Typical Spatial Distribution8
Thermal Design8
Reflow Soldering Characteristics 9
Notes10
Mechanical Dimensions12
Tape and Reel13
Packaging14



CHARACTERISTICS

Characteristics	Unit	Minimum	Typical	Maximum
Thermal resistance, junction to solder point	°C/W		2.5	
Viewing angle (FWHM)	degrees		125	
Temperature coefficient of voltage	mV/°C		-2.1	
ESD withstand voltage (HBM per Mil-Std-883D)	V			8000
DC forward current	mA			3000
Reverse voltage	V			5
Forward voltage (@ 700 mA)	V		2.9	3.5
Forward voltage (@ 1500 mA)	V		3.1	
Forward voltage (@ 3000 mA)	V		3.35	
LED junction temperature	°C			150



FLUX CHARACTERISTICS (T₁ = 25 °C)

The following table provides several base order codes for XLamp XM-L LEDs. It is important to note that the base order codes listed here are a subset of the total available order codes for the product family. For more order codes, as well as a complete description of the order-code nomenclature, please consult the XLamp XM-L LED Binning and Labeling document.

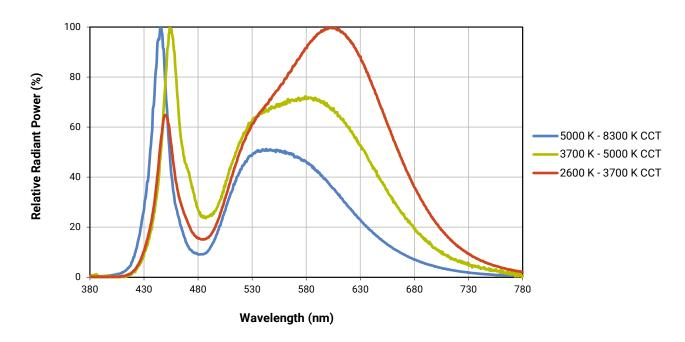
Color	CCT Range		Minimum Luminous Flux @ 700 mA		Calculated Minimum Luminous Flux (lm)*			Order Code	
	Min.	Max.	Group	Flux (lm)	1000 mA	1500 mA	2000 mA		
	5000 K	8300 K	T5	260	360	511	643	XMLAWT-00-0000-0000T5051	
Cool White			T6	280	388	551	692	XMLAWT-00-0000-0000T6051	
			U2	300	416	590	742	XMLAWT-00-0000-0000U2051	
Neutral White	3700 K	5000 K	T4	240	332	472	593	XMLAWT-00-0000-000LT40E4	
Neutral Wille			T5	260	360	511	643	XMLAWT-00-0000-000LT50E4	
80-CRI White	2600 K	K 4300 K	T2	200	277	393	494	XMLAWT-00-0000-000HT20E7	
60-CRI WIIILE			Т3	220	305	433	544	XMLAWT-00-0000-000HT30F7	
Warm White	2600 K	3700 K	T2	200	277	393	494	XMLAWT-00-0000-000LT20E7	
Waiiii Wilite		3700 K	Т3	220	305	433	544	XMLAWT-00-0000-000LT30F7	
	2600 K	3200 K	S4	164	227	323	406	XMLAWT-00-0000-000PS40E7	
85-CRI White			S5	172	238	338	425	XMLAWT-00-0000-000PS50E7	
			S6	182	252	358	450	XMLAWT-00-0000-000PS60E7	
		3200 K	S4	164	227	323	406	XMLAWT-00-0000-000US40E7	
90-CRI White	2600 K		S5	172	238	338	425	XMLAWT-00-0000-000US50E7	
			S6	182	252	358	450	XMLAWT-00-0000-000US60E7	

Notes:

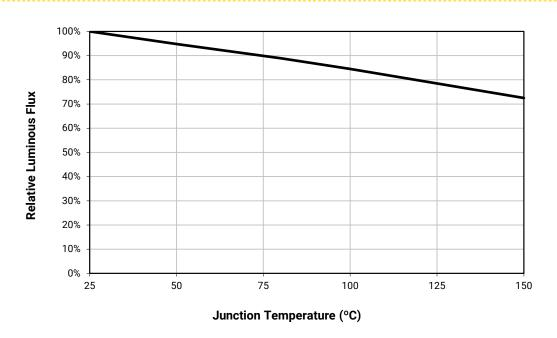
- Cree maintains a tolerance of ±7% on flux and power measurements, ±0.005 on chromaticity (CCx, CCy) measurements and ±2 on CRI measurements. See the Measurements section (page 10).
- Typical CRI for Cool White (5000 K 8300 K CCT) is 65.
- Typical CRI for Neutral White (3700 K 5000 K CCT) is 75.
- Typical CRI for Warm White (2600 K 3700 K CCT) is 80.
- Minimum CRI for 80-CRI White is 80.
- Minimum CRI for 85-CRI White is 85.
- Minimum CRI for 90-CRI White is 90
- Calculated flux values are for reference only.



RELATIVE SPECTRAL POWER DISTRIBUTION

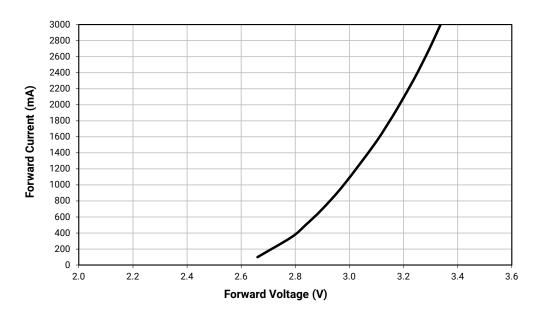


RELATIVE FLUX VS. JUNCTION TEMPERATURE (I_E = 700 mA)

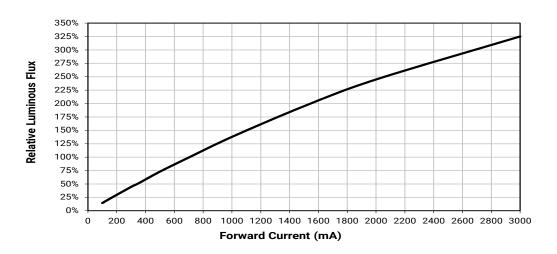


CREE 💠

ELECTRICAL CHARACTERISTICS (T₁ = 25 °C)

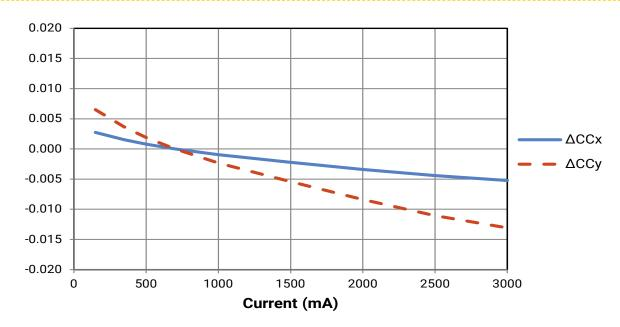


RELATIVE FLUX VS. CURRENT (T₁ = 25 °C)

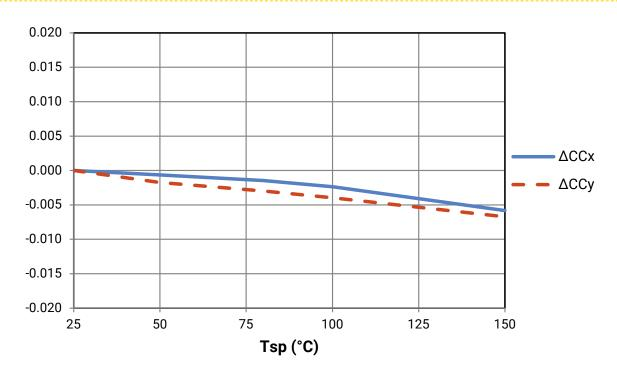




RELATIVE CHROMATICITY VS. CURRENT (COOL WHITE)

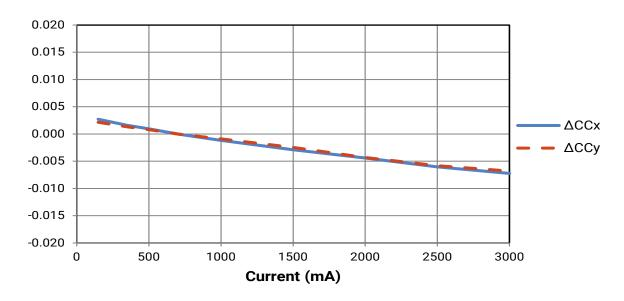


RELATIVE CHROMATICITY VS. TEMPERATURE (COOL WHITE)

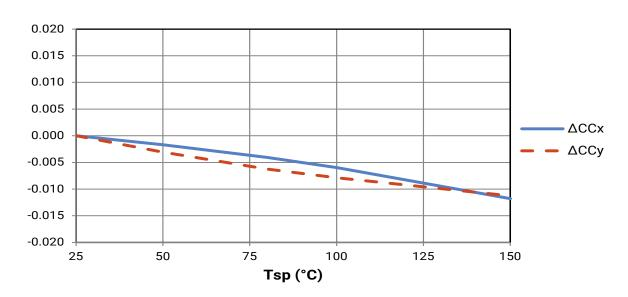




RELATIVE CHROMATICITY VS. CURRENT (WARM WHITE)

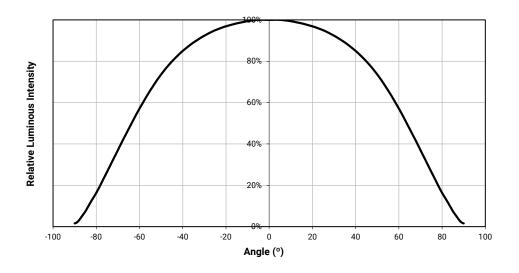


RELATIVE CHROMATICITY VS. TEMPERATURE (WARM WHITE)



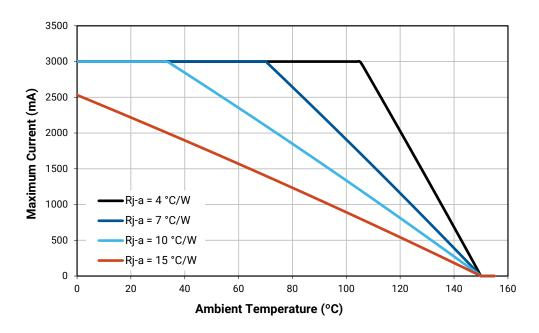


TYPICAL SPATIAL DISTRIBUTION



THERMAL DESIGN

The maximum forward current is determined by the thermal resistance between the LED junction and ambient. It is crucial for the end product to be designed in a manner that minimizes the thermal resistance from the solder point to ambient in order to optimize lamp life and optical characteristics.

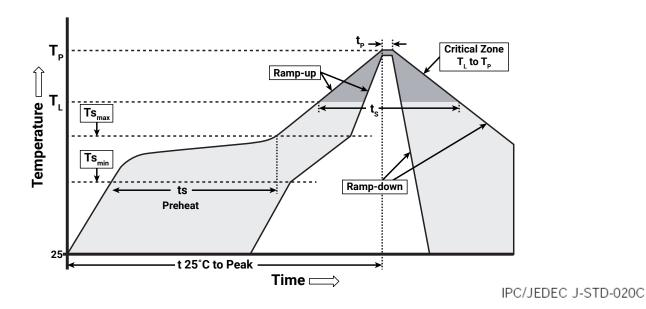




REFLOW SOLDERING CHARACTERISTICS

In testing, Cree has found XLamp XM-L LEDs to be compatible with JEDEC J-STD-020C, using the parameters listed below. As a general guideline, Cree recommends that users follow the recommended soldering profile provided by the manufacturer of the solder paste used.

Note that this general guideline may not apply to all PCB designs and configurations of reflow soldering equipment.



Profile Feature	Lead-Free Solder
Average Ramp-Up Rate (${\rm Ts_{max}}$ to ${\rm T_p}$)	1.2 °C/second
Preheat: Temperature Min (Ts _{min})	120 °C
Preheat: Temperature Max (Ts _{max})	170 °C
Preheat: Time (ts _{min} to ts _{max})	65-150 seconds
Time Maintained Above: Temperature (T _L)	217 °C
Time Maintained Above: Time (t _L)	45-90 seconds
Peak/Classification Temperature (Tp)	235 - 245 °C
Time Within 5 °C of Actual Peak Temperature (tp)	20-40 seconds
Ramp-Down Rate	1 - 6 °C/second
Time 25 °C to Peak Temperature	4 minutes max.

Note: All temperatures refer to the topside of the package, measured on the package body surface.



NOTES

Measurements

The luminous flux, radiant power, chromaticity, forward voltage and CRI measurements in this document are binning specifications only and solely represent product measurements as of the date of shipment. These measurements will change over time based on a number of factors that are not within Cree's control and are not intended or provided as operational specifications for the products. Calculated values are provided for informational purposes only and are not intended as specifications.

Pre-Release Qualification Testing

Please read the LED Reliability Overview for details of the qualification process Cree applies to ensure long-term reliability for XLamp LEDs and details of Cree's pre-release qualification testing for XLamp LEDs.

Lumen Maintenance

Cree now uses standardized IES LM-80-08 and TM-21-11 methods for collecting long-term data and extrapolating LED lumen maintenance. For information on the specific LM-80 data sets available for this LED, refer to the public LM-80 results document.

Please read the Long-Term Lumen Maintenance application note for more details on Cree's lumen maintenance testing and forecasting. Please read the Thermal Management application note for details on how thermal design, ambient temperature, and drive current affect the LED junction temperature.

Moisture Sensitivity

Cree recommends keeping XLamp LEDs in the provided, resealable moisture-barrier packaging (MBP) until immediately prior to soldering. Unopened MBPs that contain XLamp LEDs do not need special storage for moisture sensitivity.

Once the MBP is opened, XLamp XM-L LEDs may be stored as MSL 1 per JEDEC J-STD-033, meaning they have unlimited floor life in conditions of \leq 30 °C/85% relative humidity (RH). Regardless of the storage condition, Cree recommends sealing any unsoldered LEDs in the original MBP.

RoHS Compliance

The levels of RoHS restricted materials in this product are below the maximum concentration values (also referred to as the threshold limits) permitted for such substances, or are used in an exempted application, in accordance with EU Directive 2011/65/EC (RoHS2), as implemented January 2, 2013. RoHS Declarations for this product can be obtained from your Cree representative or from the Product Documentation sections of www.cree.com.

REACh Compliance

REACh substances of very high concern (SVHCs) information is available for this product. Since the European Chemical Agency (ECHA) has published notice of their intent to frequently revise the SVHC listing for the foreseeable future, please contact a Cree representative to insure you get the most up-to-date REACh SVHC Declaration. REACh banned substance information (REACh Article 67) is also available upon request.



NOTES - CONTINUED

UL® Recognized Component

Level 4 enclosure consideration. The LED package or a portion thereof has been investigated as a fire and electrical enclosure per ANSI/ UL 8750.

Vision Advisory

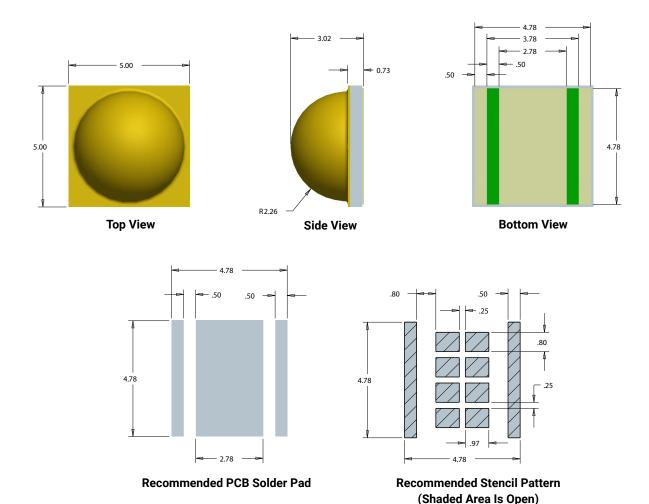
WARNING: Do not look at exposed lamp in operation. Eye injury can result. For more information about LEDs and eye safety, please refer to the LED Eye Safety application note.



MECHANICAL DIMENSIONS

Thermal vias, if present, are not shown on these drawings.

All measurements are ±.13 mm unless otherwise indicated.

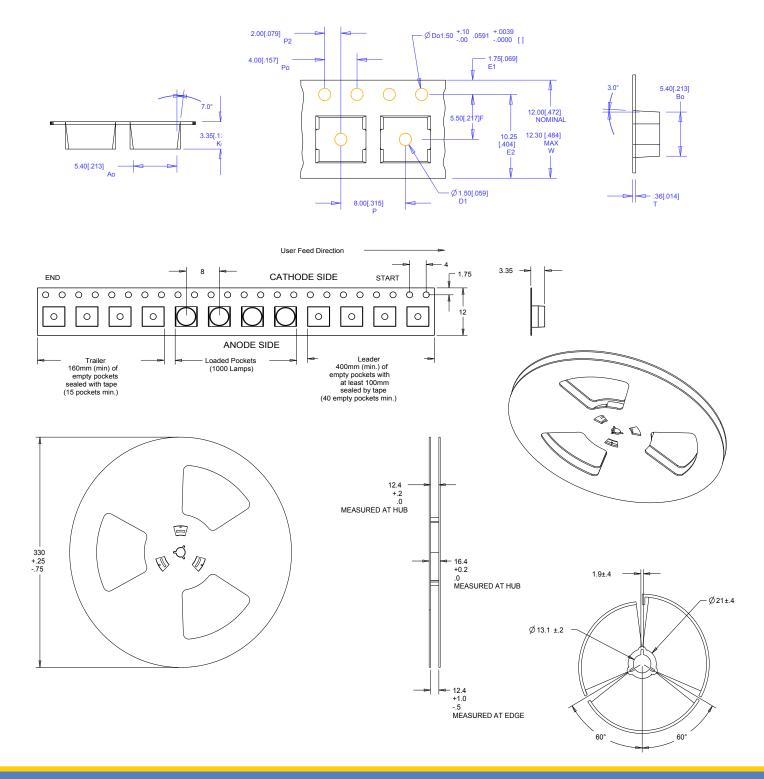




TAPE AND REEL

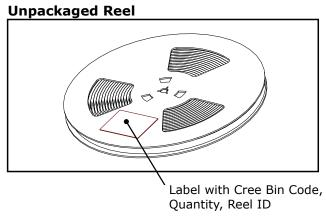
All Cree carrier tapes conform to EIA-481D, Automated Component Handling Systems Standard.

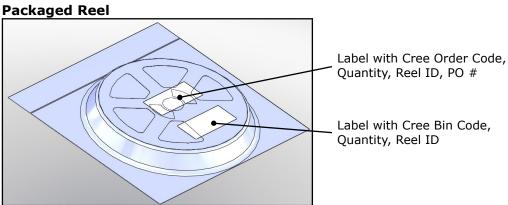
All dimensions in mm.

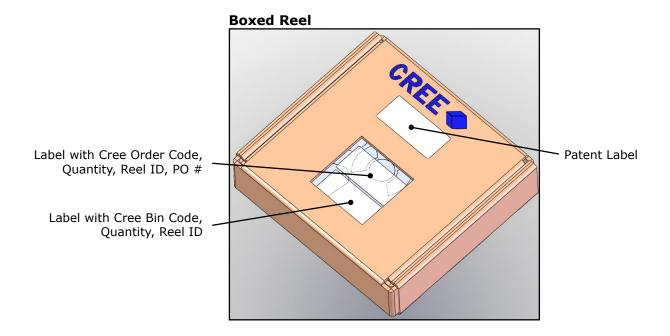




PACKAGING







Mouser Electronics

Authorized Distributor

Click to View Pricing, Inventory, Delivery & Lifecycle Information:

Cree, Inc.:

XMLAWT-00-0000-0000T5051 XMLAWT-00-0000-0000T6051 XMLAWT-00-0000-000LS60F8 XMLAWT-00-0000-000LT20E6 XMLAWT-00-0000-000LT20F6 XMLAWT-00-0000-000LT20F7 XMLAWT-00-0000-000LT20F8 XMLAWT-00-0000-000LT30E5 XMLAWT-00-0000-000LT30E6 XMLAWT-00-0000-000LT30F5 XMLAWT-00-0000-000LT30F6 XMLAWT-00-0000-000LT30F7 XMLAWT-00-0000-000LT40E4 XMLAWT-00-0000-000LT40E5 XMLAWT-00-0000-000LT40E6 XMLAWT-00-0000-000LT40F4 XMLAWT-00-0000-000LT40F5 XMLAWT-00-0000-000LT40F6 XMLAWT-00-0000-000LT50E4 XMLAWT-00-0000-000LT50F4 XMLAWT-00-0000-000LT60E3 XMLAWT-02-0000-0000T5050 XMLAWT-02-0000-0000T5051 XMLAWT-02-0000-0000T5053 XMLAWT-02-0000-0000T6051 XMLAWT-02-0000-0000T6053 XMLAWT-02-0000-000LS60E8 XMLAWT-02-0000-000LS60F8 XMLAWT-02-0000-000LT20E6 XMLAWT-02-0000-000LT20E8 XMLAWT-02-0000-000LT20F6 XMLAWT-02-0000-000LT20F7 XMLAWT-02-0000-000LT20F8 XMLAWT-02-0000-000LT30E5 XMLAWT-02-0000-000LT30E6 XMLAWT-02-0000-000LT30E7 XMLAWT-02-0000-000LT30F5 XMLAWT-02-0000-000LT30F6 XMLAWT-02-0000-000LT30F7 XMLAWT-02-0000-000LT40E3 XMLAWT-02-0000-000LT40E5 XMLAWT-02-0000-000LT40E6 XMLAWT-02-0000-000LT40F4 XMLAWT-02-0000-000LT40F5 XMLAWT-02-0000-000LT40F6 XMLAWT-02-0000-000LT50E3 XMLAWT-02-0000-000LT50E4 XMLAWT-02-0000-000LT50F4 XMLAWT-02-0000-000LT60E3 XMLAWT-00-0000-0000T5050 XMLAWT-00-0000-0000T5053 XMLAWT-00-0000-0000T6053 XMLAWT-00-0000-000LS60E8 XMLAWT-00-0000-000LT20E7 XMLAWT-00-0000-000LT20E8 XMLAWT-00-0000-000LT30E7 XMLAWT-00-0000-000LT40E3 XMLAWT-00-0000-000LT50E3 XMLAWT-02-0000-000LT20E7 XMLAWT-02-0000-000LT40E4 XMLAWT-00-0000-000HS60F8 XMLAWT-00-0000-000HT20E7 XMLAWT-00-0000-000HT20F6 XMLAWT-00-0000-000HT30F6 XMLAWT-00-0000-000HT30F7 XMLAWT-00-0000-000HT40E5 XMLAWT-02-0000-000HT20F7 XMLAWT-02-0000-000HT20F8 XMLAWT-02-0000-000HT30F6 XMLAWT-02-0000-000HT40E5 XMLAWT-02-0000-000US30F8 XMLAWT-02-0000-000US30E8 XMLAWT-02-0000-000US30Z8 XMLAWT-02-0000-000US40Z8 XMLAWT-02-0000-000US50E8 XMLAWT-02-0000-000LT20Z6 XMLAWT-02-0000-0000T60E2 XMLAWT-00-0000-000US30F8 XMLAWT-00-0000-000LT20Z8 XMLAWT-00-0000-000LT50F5 XMLAWT-02-0000-000PS60E7 XMLAWT-00-0000-000HT30Z6 XMLAWT-00-0000-000HT20Z8 XMLAWT-02-0000-000US40E7 XMLAWT-02-0000-000HS60Z8 XMLAWT-02-0000-000HT20Z6 XMLAWT-02-0000-000US40Z7 XMLAWT-02-0000-000PS40Z7 XMLAWT-00-0000-000PS50E7 XMLAWT-02-0000-000LT40Z5 XMLAWT-00-0000-000US50F8 XMLAWT-00-0000-000LT20Z6 XMLAWT-02-0000-000US40E8 XMLAWT-02-0000-000PS50Z7 XMLAWT-02-0000-000LT20Z8 XMLAWT-00-0000-000PS40Z7 XMLAWT-02-0000-0000U20E1 XMLAWT-02-0000-000PS50F8 XMLAWT-00-0000-000PS40E8 XMLAWT-02-0000-000US40F8