CSM\_E39-L\_F39-L\_E39-S\_E39-R\_DS\_E\_15\_1

## Mounting Brackets [Refer to Dimensions on page 5.]

	Fitting		Acc	Applicable sensor	Page			
Model	materials	Count	Description	Material	Count	(mounting pitch on sensor side)	Dimensions	
E39-L2	Iron, zinc plating	1	Hexagonal bolts M4 $\times$ 12 (with spring and plain washers)	Iron, zinc plating	2	E3S-RS30E4□ (25.4) E3S-R1E4□ (25.4)		
E39-L4	Iron, zinc plating	1	Slotted/Phillips screws M3 × 12 (with spring and plain washers)	Iron, zinc plating	2	E32-T16 (20)		
E39-L6	Iron, zinc plating	1	Hexagonal bolts M4 × 12 (with spring and plain washers)	Iron, zinc plating	2	E3S-RS30E4□ (25.4) E3S-R1E4□ (25.4)	5	
E39-L31	Iron, zinc plating	1	Slotted/Phillips screws, M3 $\times$ 12 (with spring washers)	Iron, zinc plating	2	E3C-S50 (8)		
E39-L40	Iron, zinc plating	1	Phillips screws M4 × 25 (with spring and plain washers)	Iron, zinc plating	2	E3JK		
			Nuts M4	Iron, zinc plating	2			
E39-L41	Iron, zinc plating	2	Phillips screws M3 × 14 (with spring washers)	Iron, zinc plating	4	E3C-1 (10)		
			Plain washer M3	Iron, zinc plating	4			
E39-L42	Iron,	2	Phillips screws M3 × 10 (with spring washers)	Iron, zinc plating	4	E3C-2 (20) E3C-DS10 (19)		
	black coating		Plain washer M3	Iron, zinc plating	4	E3C-VS1G (19) E3C-VS3R (19)		
E39-L43	Stainless steel (SUS304)	1	Slotted/Phillips screws M3 × 8 (with spring and plain washers)	Stainless steel (SUS304)	2	E3Z pre-wired model (25.4)	6	
E39-L44	Stainless steel (SUS304)	1	Slotted/Phillips screws M3 × 8 (with spring and plain washers)	Stainless steel (SUS304)	2	E3Z pre-wired model (25.4)		
E39-L51	Iron, zinc plating	1	Slotted/Phillips screws M4 × 30 (with spring and plain washers) Nuts M4	Iron, zinc plating Iron, nickel plating	2 2	E3JM (40)		
E39-L53	Iron, zinc plating	1				E3JM (40)		
E39-L54V	Stainless steel (SUS304)	1				E32-T54V		
E39-L69	Stainless steel (SUS304)	1	Slotted/Phillips screws M3 × 12 (with spring and plain washers)	Stainless steel (SUS304)	2	E3S-R1□ (20) E3S-R3□ (20)		
E39-L70	Stainless steel (SUS304)	1	Slotted/Phillips screws M3 × 12 (with spring and plain washers)	Stainless steel (SUS304)	2	E3S-R6□ (20) E3S-R8□ (20)		
E39-L83	Stainless steel	1				E32-T24S E32-A03	6	
E39-L85	Stainless steel (SUS304)	1	Hexagonal bolts M4 $\times$ 12 (with spring and plain washers)	Iron, zinc plating	2	E3S-C (25.4)		
E39-L86	Stainless steel (SUS304)	1	Hexagonal bolts M4 $\times$ 12 (with spring and plain washers)	Iron, zinc plating	2	E3S-C (25.4)		
E39-L87	Stainless steel (SUS304)	1	Hexagonal bolts M4 × 12 (with spring and plain washers)	Iron, zinc plating	2	E3S-C (25.4) E3S-CR62/67 (25.4)		

Note: Applicable models that appear shaded come with the Mounting Brackets at left as accessories.

OMRON

Marti	Fitting		Acce	Applicable sensor	Page		
Model	materials	Count	Description	Material	Count	(mounting pitch on sensor side)	Dimensions
	0		Holder (upper)	Heat-resistant ABS resin	1	,	
E39-L93FH	Stainless steel (SUS304)	1	Holder (lower)	66 nylon	1		
	(303304)		Pipe	Stainless steel (SUS304)	1		
			Bolts M4 × 12 with Hexagonal	Iron, nickel plating	2		
E39-L93FV	Stainless steel	1	holes	, ,		E3Z (25.4)	
	(SUS304)		Bolts M4 × 30 with hexagonal	Iron, nickel plating	1	E3S-R1□/R3□	
			holes	g		/R6□/R8□ (20)	8
E39-L93H	Stainless steel	1	Phillips screws M3 × 12	Stainless steel (SUS304)	2	E39-R1/E39-R3	
	(SUS304)		(with spring and plain washers)	,			
			Spring washer M4	Iron, nickel plating	1		
E39-L93V	Stainless steel	1	Plain washer M4	Iron, nickel plating	1		
	(SUS304)		Nuts M4	Iron, nickel plating	3		
			Holder	66 nylon	1	E3Z (25.4)	
			Pipe	Stainless steel (SUS304)	1	E3S-R1   /R3	
E39-L93XY			Bolts M5 × 16 with hexagonal holes	Stainless steel (SUS304)	2	/R6□/R8□ (20)	
			Nuts M5	Stainless steel (SUS304)	2	E39-R1/E39-R3	
			Phillips screws M3 × 10	Iron, zinc plating	4		
E39-L94	Iron, zinc plating	2	Nuts M3	Iron, zinc plating	4	E32-T16P (19)	
E39-L96			Nuts Wis	non, zine plating	7		-
* For installation							9
of Sensor	Stainless steel	1	Phillips screws M3 × 6	Iron, nickel plating	2	E39-R1	9
Adjuster E39-	(SUS304)	-	(with spring and plain washers)	g			
L93							
E39-L97	Stainless steel	1	Slotted/Phillips screws M3 × 12	Stainless steel (SUS304)	2	E3S-R1□/R3□ (20)	
E39-E91	(SUS304)	1	(with spring and plain washers)	Stairliess steel (303304)		E33-H1L/H3L (20)	
	Stainless steel		Slotted/Phillips screws M3 × 12			E3Z pre-wired model	
E39-L98	(SUS304)	1	(with spring and plain washers)	Stainless steel (SUS304)	2	(25.4)	
	` '		,			E3S-R6□/R8□ (20)	
E39-L102	Stainless steel	1	Hexagonal bolts M4 × 12	Iron, zinc plating	2	E3S-C (horizontal type)	
	(SUS304)		(with spring and plain washers)	, ,		(25.4)	
E39-L103	Stainless steel (SUS304)	1	Hexagonal bolts $M4 \times 12$ (with spring and plain washers)	Iron, zinc plating	2	E3S-C (vertical type) (25.4) E3S-CR62/67 (25.4)	
	(303304)		(With Spring and plain washers)			E3Z pre-wired model	
	Stainless steel	Stainless steel (SUS304)	Slotted/Phillips screws M3 × 8 (with spring and plain washers)			(25.4)	
E39-L104				Stainless steel (SUS304)	2	E32-R21 (for installation of	
	(,		( · · · · · · · · · · · · · · · · · · ·			E39-R3) (25.4)	10
E39-L109	Stainless steel	1				E32-S15- (13.2)	
E39-L109	(SUS430)	'				E32-315-\(\(\)(13.2)	
E39-L114	Stainless steel	2	Phillips screws M5 × 10	Iron, zinc plating	4	E3MC (28)	
200 2111	(SUS430)	_	·			20110 (20)	
E39-L115	Stainless steel	1	Phillips screws M5 × 8	Iron, zinc plating	4	E3MC	
	(SUS304)	-	Slotted/Phillips screws M3 × 8	Iron, nickel plating	2		
E39-L116	Stainless steel	1				E3T-S (9/15)	
	(SUS304)					` '	
E39-L117	Stainless steel (SUS304)	1				E3T-S (9/15)	
	Stainless steel						-
E39-L118	(SUS304)	1				E3T-S (9/15)	
	Stainless steel						
E39-L119	(SUS304)	1				E3T-F (8)	
E20 I 100	Stainless steel	-				E3T E (0)	11
E39-L120	(SUS304)	1				E3T-F (8)	
E39-L127-T1	Iron, zinc plating	1	Phillips screws M2.3 × 8	Iron, zinc plating	4		
L35-L12/-11	non, zinc piaung	'	Spring washer M2.3	Iron, zinc plating	4		
E20   107 T2	Iron zinc alatin-	1	Phillips screws M2.3 × 8	Iron, zinc plating	4	E2C S10 (7.5)	
E39-L127-T2	Iron, zinc plating	'	Spring washer M2.3	Iron, zinc plating	4	E3C-S10 (7.5)	
E39-L127-T3	Iron, zinc plating	1	Phillips screws M2.3 × 8	Iron, zinc plating	4		
	uron zine niatina	. 1			4		1

Note: Applicable models that appear shaded come with the Mounting Brackets at left as accessories.

	Fitting		Acc		Applicable sensor	Page		
Model	materials	Count	Description	Material	Count	(mounting pitch on sensor side)	Dimensions	
			Slotted/Phillips screws M4 × 25	Stainless steel (SUS304)	2			
E39-L131	Stainless steel	1	Spring washer M4	Stainless steel (SUS304)	2	E3G-R1□ (25)		
E39-L131	(SUS304)	'	Plain washer M4	Stainless steel (SUS304)	2	E3G-L7□ (25)		
			Nuts M4	Stainless steel (SUS304)	2			
E39-L132				Slotted/Phillips screws M4 × 25	Stainless steel (SUS304)	2		
	Stainless steel	1	Spring washer M4	Stainless steel (SUS304)	2	E3G-R1□ (25)		
	(SUS304)	'	Plain washer M4	Stainless steel (SUS304)	2	E3G-L7□ (25)		
			Nuts M4	Stainless steel (SUS304)	2			
			Slotted/Phillips screws M4 × 35	Stainless steel (SUS304)	2			
E39-L135	Stainless steel	1	Spring washer M4	Stainless steel (SUS304)	2	E3G-MR19 (T)		
E39-L135	(SUS304)	'	Plain washer M4	Stainless steel (SUS304)	2	E3G-ML79 (T)		
			Nuts M4	Stainless steel (SUS304)	2		12	
			Slotted/Phillips screws M4 × 35	Stainless steel (SUS304)	2			
E39-L136	Stainless steel	_	Spring washer M4	Stainless steel (SUS304)	2	E3G-MR19 (T) E3G-ML79 (T)		
	(SUS304)	1	Plain washer M4	Stainless steel (SUS304)	2			
			Nuts M4	Stainless steel (SUS304)	2			
E39-L142	Stainless steel (SUS304)	1	Slotted/Phillips screws M3 × 8 (with spring and plain washers)	Stainless steel (SUS304)	2	E3Z pre-wired model (25.4)		
E39-L143	Stainless steel (SUS304)	1	None			E3X-DA-S/MDA E3X-NA E3C-LDA E2C-EDA E4C-UDA		
E39-L144	Stainless steel (SUS304)	1	Slotted/Phillips screws M3 × 12 (with spring and plain washers)	Stainless steel (SUS304)	2	E3Z pre-wired model (25.4)		
E39-L148	Stainless steel (SUS304)	1	None			E3X-NA		
E39-L149	Iron, black coating	1	None			E3Z-G		
			Holder/bracket	PBT (polybutylene terephthalate)	1			
	0		Shaft (brace)	Stainless steel (SUS304)	1	E3Z (25.4)		
E39-L150	Stainless steel (SUS304)	1	Bolt with hexagonal hole	Stainless steel (SUSXM7)	1	E3S-R6□/R8□ (20)		
	(303304)		Nut	Stainless steel (SUS304)	1	E39-R3		
			Phillips screw	Stainless steel (SUSXM7)	1		13	
			Slotted/Phillips screws	Stainless steel (SUS304)	2			
			Holder/bracket	PBT (polybutylene tereph- thalate)	1			
			Shaft (brace)	Stainless steel (SUS304)	1	E3Z (25.4)		
E39-L151	Stainless steel	1	Bolt with hexagonal hole	Stainless steel (SUSXM7)	1	E3S-R6□/R8□ (20)		
·	(SUS304)	,	Nut	Stainless steel (SUS304)	1	E39-R3		
			Phillips screw	Stainless steel (SUSXM7)	1			
			Slotted/Phillips screws	Stainless steel (SUS304)	2			
<b>=</b> 00 1 / = 0	Stainless steel		Slotted/Phillips screws M3 × 8	Stainless steel (SUSXM7)		E3Z pre-wired model	=	
E39-L153	(SUS304)	1	(with spring and plain washers)	Stainless steel (SUS304)	2	(25.4)		

Note: Applicable models that appear shaded come with the Mounting Brackets at left as accessories.

# Contact Mounting Plates [Refer to Dimensions on page 13.]

Model	Material	Count	Applicable type	Page Dimensions
E39-L60	PBT (polybutylene terephthalate)	1	E3S-R□6	13

Note:

Applicable models that appear shaded come with the Mounting Brackets at left as accessories.

#### **Slits**

Model	Slit width	Installation procedure	Applicable type	
E39-S39	Width 1 × 20 mm	Seal type	E3JM-10□4 (T)-N E3JK-5□□-N	
E39-S60	Width 0.5, 1 × 15 mm	Seal type	E32-T16	
E39-S61	Width 0.5, 1, 2, 4 × 11 mm		E3S-CT□1	
E39-S63	0.5-mm dia., 1 mm		E3T-ST1□	
E39-S64	0.5-mm dia., 1 mm		E3T-FT1□	
E39-S65A	0.5 mm dia.			
E39-S65B	1-mm dia.	Plug-in type		
E39-S65C	2-mm dia.		E3Z-T□□	
E39-S65D	Width 0.5 × 10 mm			
E39-S65E	Width 1 × 10 mm			
E39-S65F	Width 2 × 10 mm			
E39-S68	Width 0.5, 1 × 13.4 mm	Seal type	E32-T16P E32-T16PR	

Applicable models that appear shaded come with the Slits at left as accessories

#### Reflectors (Refer to Dimensions on page 14.)

	Name	Reflectors		Non-fogging reflective plate	Reflectors			Special Reflec- tor for E3ZM-B	
Item	Model	E39-R1	E39-R1S	E39-R1K	E39-R2	E39-R2 E39-R6 E39-R10			
Directional ang	Directional angle 30° min. *1				30° min. *2 30° min.				
Ambient operating temperature range			−25 to 55°C				−40 to 60°C		
Ambient storag		-40 to 70°C -40 to 55°C -40 to 70°C							
Ambient opera humidity range		35% to 85%					35% to 95%	35% to 85%	
Ambient storage humidity range					35% to 95%				
Degree of prote	ection				IEC IP67				
Accessories									

<sup>\*1. 40°</sup> or higher for E3JM-R and E3JK-R. \*2. 40° or higher for E3G-R.

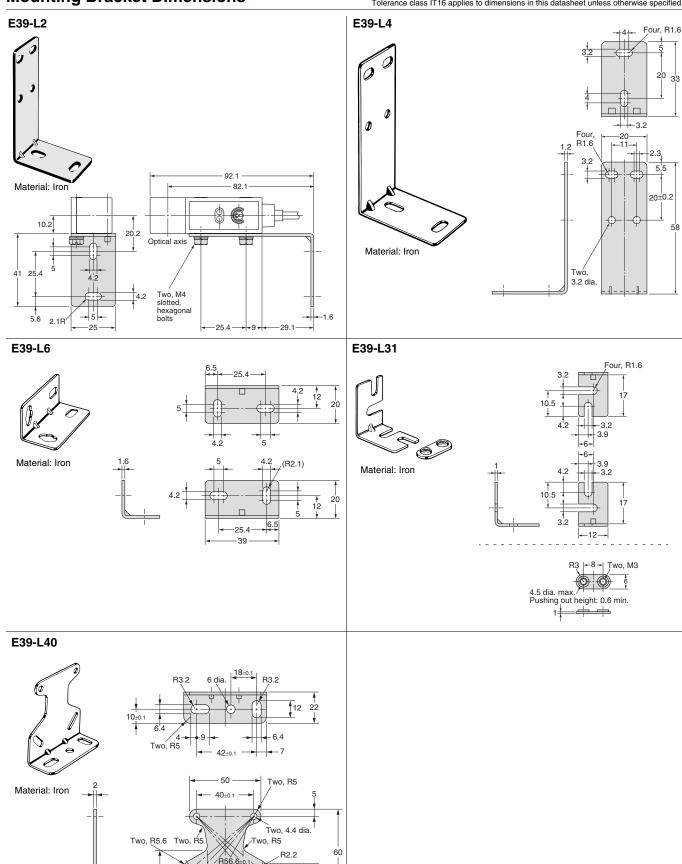
	Name		Small re	eflector		Tape reflector *			
Item	Model	E39-R9	E39-R3	E39-R4	E39-R37-CA *	E39-RS1 E39-RS1-CA	E39-RS2 E39-RS2-CA	E39-RS3 E39-RS3-CA	
Directional a	angle				30° min.				
Ambient ope temperature			−25 to 55°C						
Ambient sto temperature	•		−40 to 70°C			0 to 40°C			
Ambient open		35% to 95% 35% to 85%							
Ambient sto humidity ran		35% to 95%			35% to 85%				
Degree of pr	otection	IEC IP67							
Accessories	Mounting Brack- ets E39-L104 Phillips screws M3 × 3, spring wash- ers M3, nuts M3								

<sup>\*</sup> Models ending in the suffix "-CA" are reflectors only for E3T-SR4.

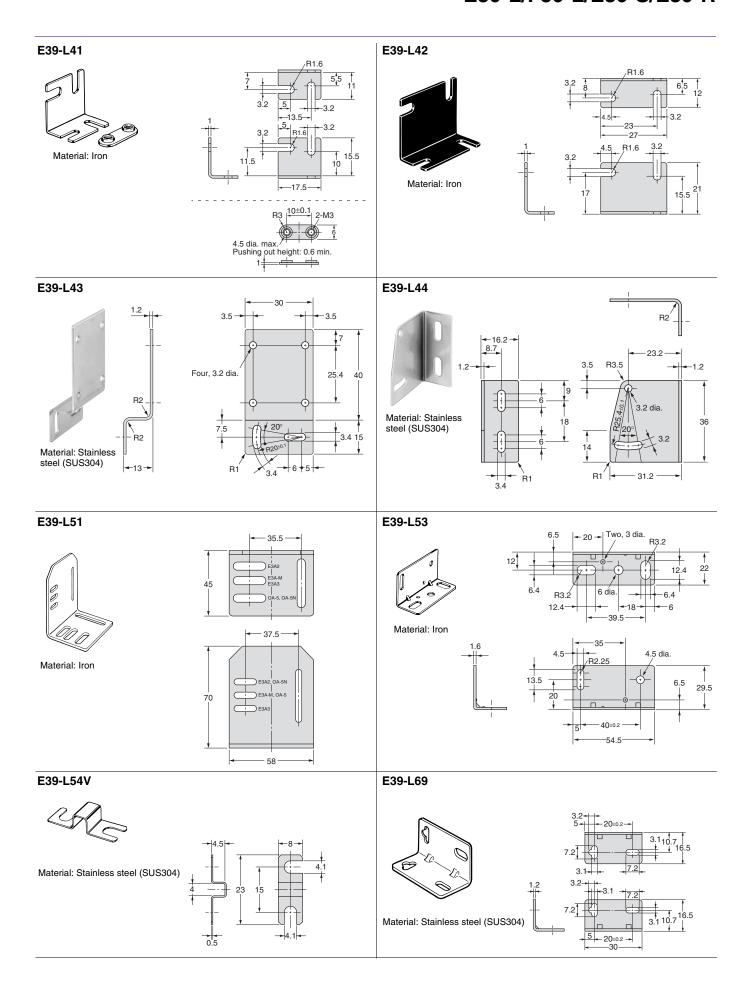
Name			Laser Reflectors									
		Standard		Short-distance transparent object detection	Sh	eets						
Item	Model	E39-R12 E39-R13		E39-R14	E39-RS4	E39-RS5						
Ambient ope temperature	_	−10 to 55°C (No icing)										
Ambient sto temperature	•	−25 to 70°C (No icing)										
Ambient open humidity ran		35 to 85% (No condensation)										
Ambient sto humidity rar		35 to 85% (No condensation)										

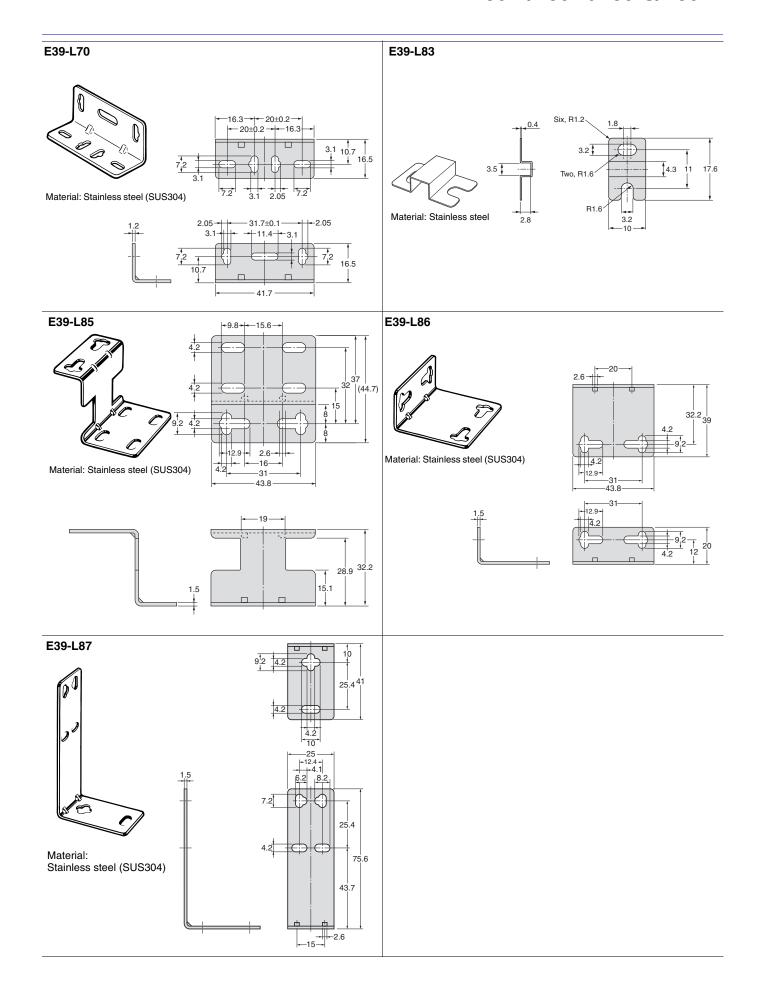
## **Mounting Bracket Dimensions**

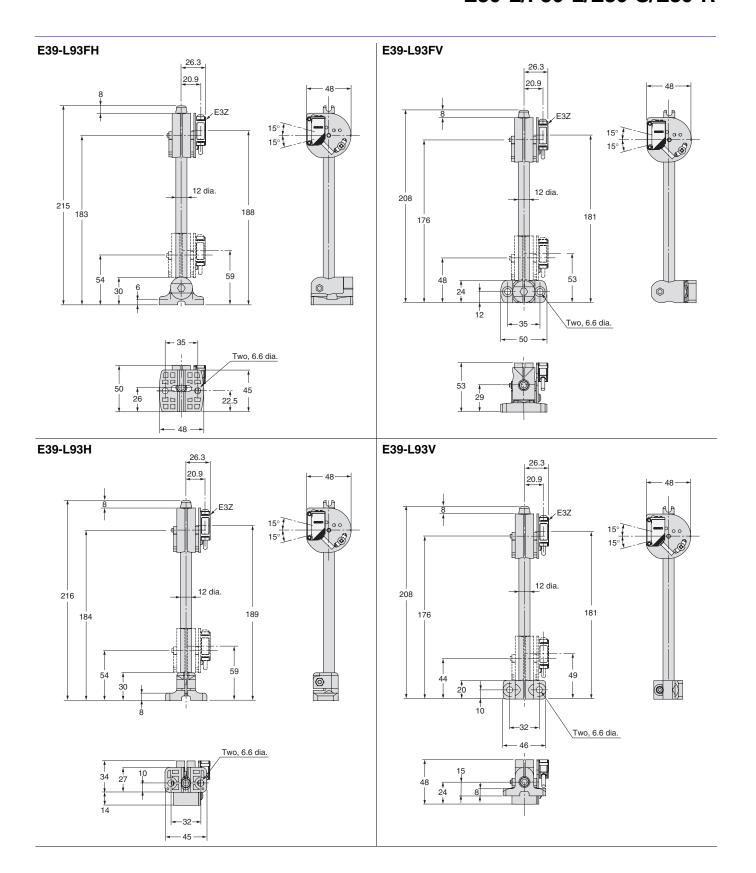
(Unit: mm) Tolerance class IT16 applies to dimensions in this datasheet unless otherwise specified.



5





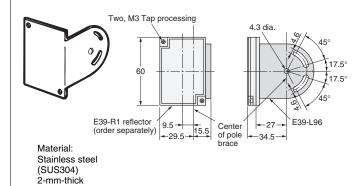


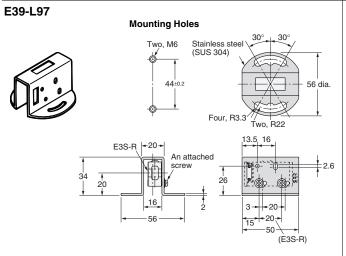
# 

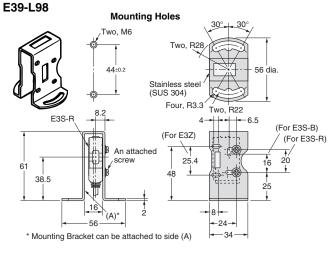
Note: The E39-L93XY consists of only the one joint holder (A) and pipe, and the two hexagonal bolts and nuts. It cannot be mounted to the Sensor alone.

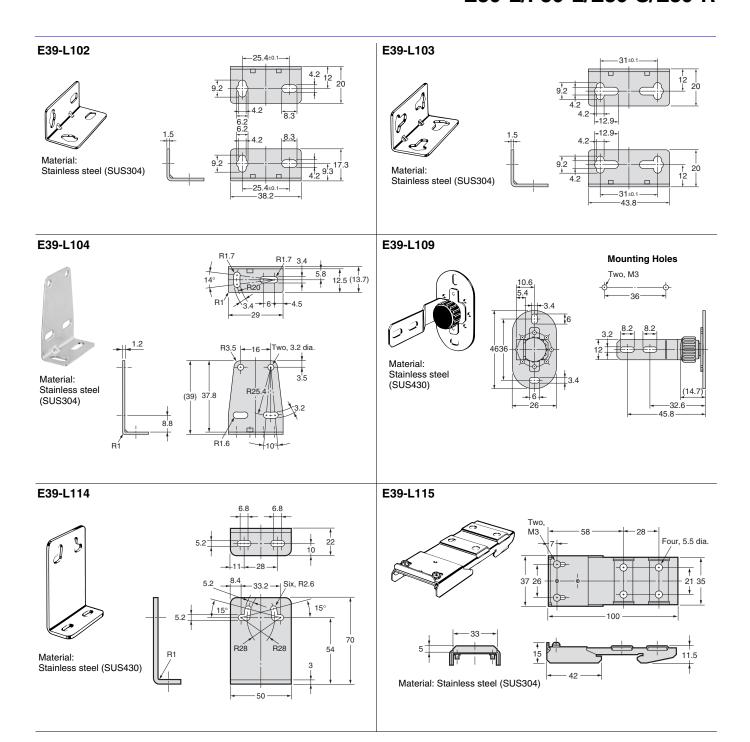
# 

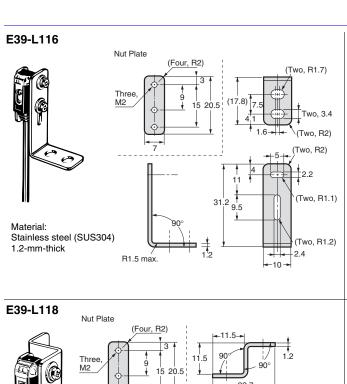
#### E39-L96

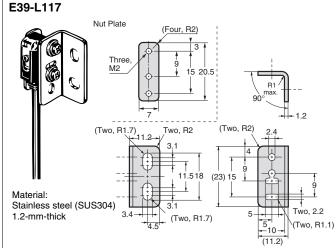


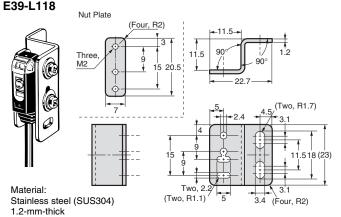


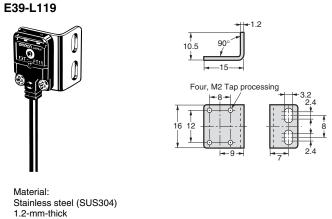


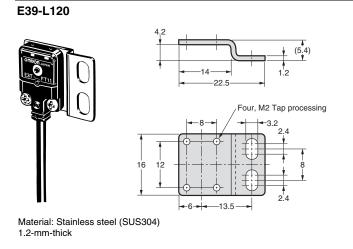


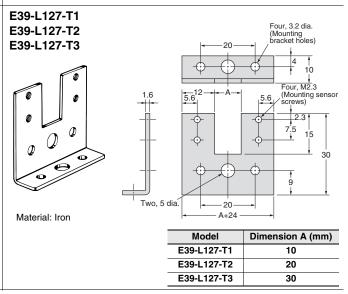


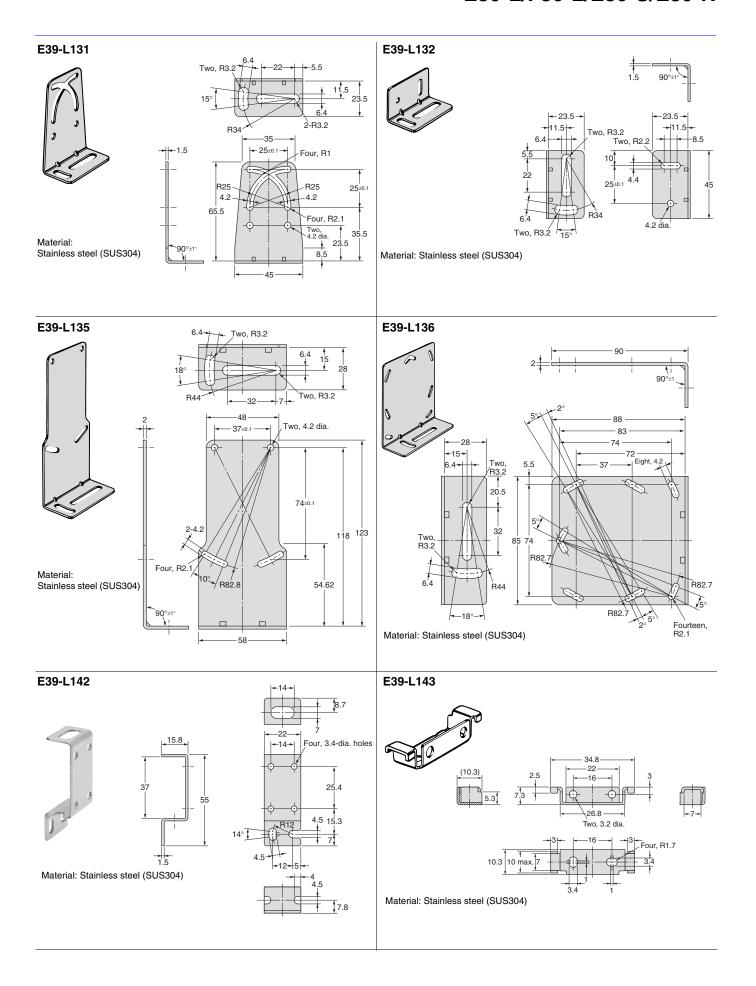


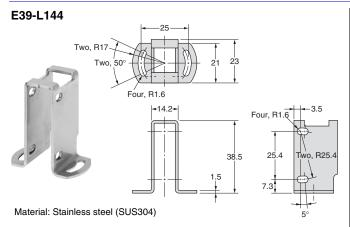






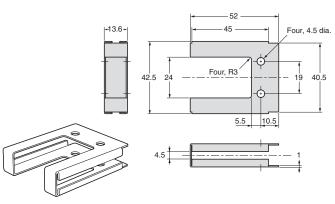


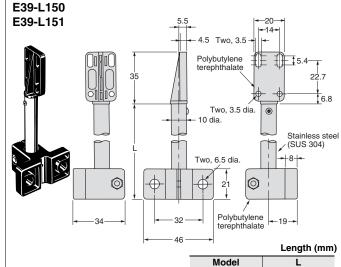




# E39-L148 Two, 3.2 dia. Material: Stainless steel (SUS304)

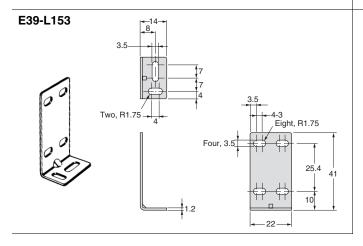
E39-L149





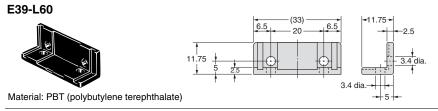
E39-L150

E39-L151



#### **Contact Mounting Plate**

(Unit: mm)
Tolerance class IT16 applies to dimensions in this datasheet unless otherwise specified.



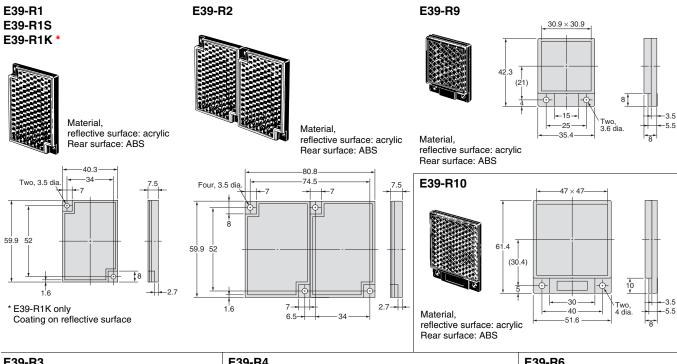
**OMRON** 

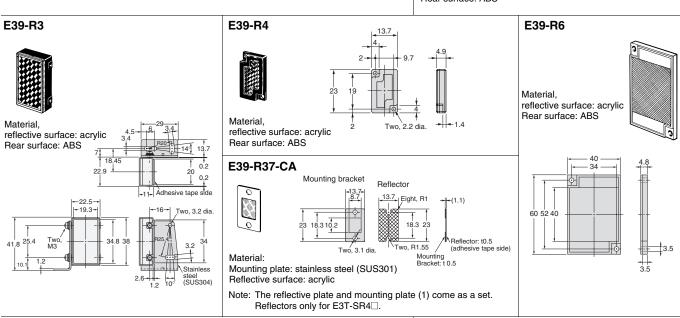
65

165

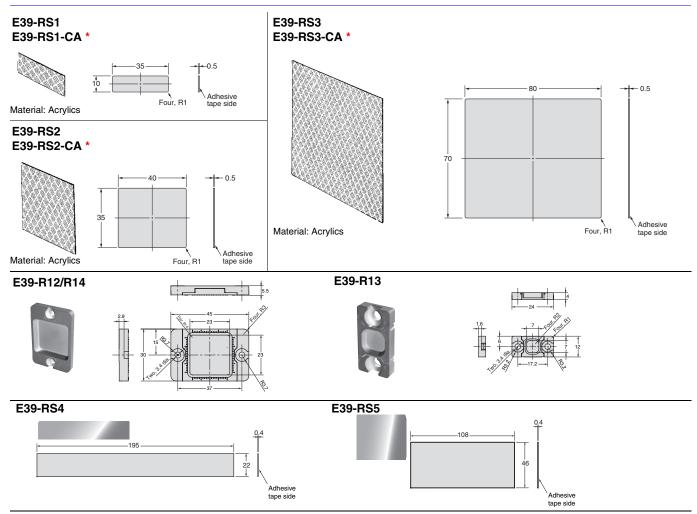
#### **Reflector dimensions**

Cunit: mm)
Tolerance class IT16 applies to dimensions in this datasheet unless otherwise specified.





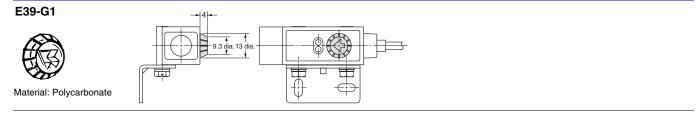




<sup>\*</sup> Models ending in the suffix "-CA" are reflectors only for E3T-SR4.


#### **Sensitivity Adjuster**

Tolerance class IT16 applies to dimensions in this datasheet unless otherwise specified.



# **Sensitivity Adjustment Driver**

(Unit: mm)
Tolerance class IT16 applies to dimensions in this datasheet unless otherwise specified.



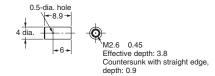
OMRON 1

#### **Lens Unit**

( Unit: mm ) Tolerance class IT16 applies to dimensions in this datasheet unless otherwise specified.

#### E39-F1V



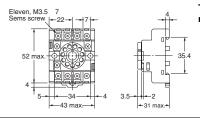


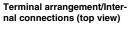
#### **Connection Sockets**

(Unit: mm)
Tolerance class IT16 applies to dimensions in this datasheet unless otherwise specified.

#### **Front Connection Socket PF113A**









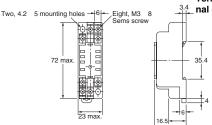


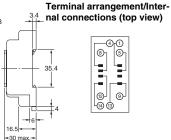


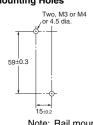
Note: Rail mounting also possible.

#### **Front Connection Socket** PYF08A







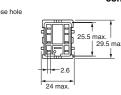


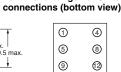
Note: Rail mounting also possible.

#### **Front Connection Socket PY08**



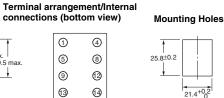




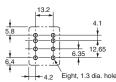


14)

13



#### **PCB Cutout Dimensions**



#### Terms and Conditions of Sale

- Offer; Acceptance. These terms and conditions (these "Terms") are deemed part of all quotes, agreements, purchase orders, acknowledgments, price lists, catalogs, manuals, brochures and other documents, whether electronic or in catalogs, manuals, brochures and other documents, whether electronic or in writing, relating to the sale of products or services (collectively, the "Products") by Omron Electronics LLC and its subsidiary companies ("Omron"). Omron objects to any terms or conditions proposed in Buyer's purchase order or other documents which are inconsistent with, or in addition to, these Terms. Prices: Payment Terms. All prices stated are current, subject to change without notice by Omron. Omron reserves the right to increase or decrease prices on any unshipped portions of outstanding orders. Payments for Products are due net 30 days unless otherwise stated in the invoice. Discounts. Cash discounts, if any, will apply only on the net amount of invoices sent to Buyer after deducting transportation charges, taxes and duties, and will be allowed only if (i) the invoice is paid according to Omron's payment terms and (ii) Buyer has no past due amounts.

- and (ii) Buyer has no past due amounts.

  Interest. Omron, at its option, may charge Buyer 1-1/2% interest per month or the maximum legal rate, whichever is less, on any balance not paid within the
- Orders. Omron will accept no order less than \$200 net billing.

  Governmental Approvals. Buyer shall be responsible for, and shall bear all costs involved in, obtaining any government approvals required for the importation or sale of the Products.
- Taxes. All taxes, duties and other governmental charges (other than general real property and income taxes), including any interest or penalties thereon, imposed directly or indirectly on Omron or required to be collected directly or indirectly by Omron for the manufacture, production, sale, delivery, importation, consumption or use of the Products sold hereunder (including customs duties and sales, excise, use, turnover and license taxes) shall be charged to and remitted by Buyer to Omron.

  Financial. If the financial position of Buyer at any time becomes unsatisfactory
- <u>Financial</u>. If the financial position of Buyer at any time becomes unsatisfactory to Omron, Omron reserves the right to stop shipments or require satisfactory security or payment in advance. If Buyer fails to make payment or otherwise comply with these Terms or any related agreement, Omron may (without liability and in addition to other remedies) cancel any unshipped portion of Products sold hereunder and stop any Products in transit until Buyer pays all amounts, including amounts payable hereunder, whether or not then due, which are owing to it by Buyer. Buyer shall in any event remain liable for all unpaid accounts. unpaid accounts
- Cancellation: Etc. Orders are not subject to rescheduling or cancellation unless Buyer indemnifies Omron against all related costs or expenses.

  10. Force Majeure. Omron shall not be liable for any delay or failure in delivery
- resulting from causes beyond its control, including earthquakes, fires, floods, strikes or other labor disputes, shortage of labor or materials, accidents to machinery, acts of sabotage, riots, delay in or lack of transportation or the requirements of any government authority.

  11. Shipping: Delivery. Unless otherwise expressly agreed in writing by Omron:
  a. Shipments shall be by a carrier selected by Omron; Omron will not drop ship
- - except in "break down" situations.
    b. Such carrier shall act as the agent of Buyer and delivery to such carrier shall
  - constitute delivery to Buyer; c. All sales and shipments of Products shall be FOB shipping point (unless oth-
- c. All sales and shipments of Products shall be FOB shipping point (unless otherwise stated in writing by Omron), at which point title and risk of loss shall pass from Omron to Buyer; provided that Omron shall retain a security interest in the Products until the full purchase price is paid;
   d. Delivery and shipping dates are estimates only; and
   e. Omron will package Products as it deems proper for protection against normal handling and extra charges apply to special conditions.

  12. Claims. Any claim by Buyer against Omron for shortage or damage to the Products occurring before delivery to the carrier must be presented in writing to Omron within 30 days of receipt of shipment and include the original transportation bill signed by the carrier noting that the carrier received the Products. portation bill signed by the carrier noting that the carrier received the Products from Omron in the condition claimed.
- Warranties. (a) Exclusive Warranty. Omron's exclusive warranty is that the Products will be free from defects in materials and workmanship for a period of twelve months from the date of sale by Omron (or such other period expressed in writing by Omron). Omron disclaims all other warranties, express or implied.

  (b) <u>Limitations</u>. OMRON MAKES NO WARRANTY OR REPRESENTATION, EXPRESS OR IMPLIED, ABOUT NON-INFRINGEMENT, MERCHANTABIL-

- ITY OR FITNESS FOR A PARTICULAR PURPOSE OF THE PRODUCTS. BUYER ACKNOWLEDGES THAT IT ALONE HAS DETERMINED THAT THE PRODUCTS WILL SUITABLY MEET THE REQUIREMENTS OF THEIR INTENDED USE. Omron further disclaims all warranties and responsibility of any type for claims or expenses based on infringement by the Products or otherwise of any intellectual property right. (c) Buyer Remedy. Omron's sole obligation hereunder shall be, at Omron's election, to (i) replace (in the form originally shipped with Buyer responsible for labor charges for removal or replacement thereof) the non-complying Product, (ii) repair the non-complying Product, or (iii) repay or credit Buyer an amount equal to the purchase price of the non-complying Product; provided that in no event shall Omron be responsible for warranty, repair, indemnity or any other claims or expenses regarding the Products unless Omron's analysis confirms that the Products were properly handled, stored, installed and maintained and not subject to contamination, abuse, misuse or inappropriate modification. Return of any Products by tion, abuse, misuse or inappropriate modification. Return of any Products by Buyer must be approved in writing by Omron before shipment. Omron Companies shall not be liable for the suitability or unsuitability or the results from the use of Products in combination with any electrical or electronic components, circuits, system assemblies or any other materials or substances or environments. Any advice, recommendations or information given orally or in writing, are not to be construed as an amendment or addition to the above warranty. See http://www.omron247.com or contact your Omron representative for published information.
- lished information.

  Limitation on Liability: Etc. OMRON COMPANIES SHALL NOT BE LIABLE FOR SPECIAL, INDIRECT, INCIDENTAL, OR CONSEQUENTIAL DAMAGES, LOSS OF PROFITS OR PRODUCTION OR COMMERCIAL LOSS IN ANY WAY CONNECTED WITH THE PRODUCTS, WHETHER SUCH CLAIM IS BASED IN CONTRACT, WARRANTY, NEGLIGENCE OR STRICT LIABILITY. Further, in no event shall liability of Omron Companies exceed the individual price of the Product on which liability is asserted.
- Indemnities. Buyer shall indemnify and hold harmless Omron Companies and their employees from and against all liabilities, losses, claims, costs and expenses (including attorney's fees and expenses) related to any claim, investigation, litigation or proceeding (whether or not Omron is a party) which arises or is alleged to arise from Buyer's acts or omissions under these Terms or in any way with respect to the Products. Without limiting the foregoing, Buyer (at its own expense) shall indemnify and hold harmless Omron and defend or settle any action brought against such Companies to the extent based on a claim that any Product made to Buyer specifications infringed intellectual property rights of another party.
- rights of another party.

  <u>Property: Confidentiality.</u> Any intellectual property in the Products is the exclusive property of Omron Companies and Buyer shall not attempt to duplicate it in any way without the written permission of Omron. Notwithstanding any charges to Buyer for engineering or tooling, all engineering and tooling shall remain the exclusive property of Omron. All information and materials supplied by Omron to Buyer relating to the Products are confidential and proprietary, and Buyer shall limit distribution thereof to its trusted employees and strictly prevent disclosure to any third party.
- prevent disclosure to any third party.

  <u>Export Controls.</u> Buyer shall comply with all applicable laws, regulations and licenses regarding (i) export of products or information; (iii) sale of products to "forbidden" or other proscribed persons; and (ii) disclosure to non-citizens of
- "forbidden" or other proscribed persons; and (ii) disclosure to non-citizens of regulated technology or information.

  Miscellaneous. (a) Waiver. No failure or delay by Omron in exercising any right and no course of dealing between Buyer and Omron shall operate as a waiver of rights by Omron. (b) Assignment. Buyer may not assign its rights hereunder without Omron's written consent. (c) Law. These Terms are governed by the law of the jurisdiction of the home office of the Omron company from which Buyer is purchasing the Products (without regard to conflict of law principles). (d) Amendment. These Terms constitute the entire agreement between Buyer and Omron relating to the Products, and no provision may be changed or waived unless in writing signed by the parties. (e) Severability If any provior waived unless in writing signed by the parties. (e) <u>Severability</u> If any provision hereof is rendered ineffective or invalid, such provision shall not invalidate any other provision. (f) Setoff. Buyer shall have no right to set off any amounts against the amount owing in respect of this invoice. (g) <u>Definitions</u>. As used herein, "<u>including</u>" means "including without limitation"; and "<u>Omron Companies</u>" (or similar words) mean Omron Corporation and any direct or indirect subsidiary or affiliate thereof.

# Certain Precautions on Specifications and Use

- Suitability of Use. Omron Companies shall not be responsible for conformity with any standards, codes or regulations which apply to the combination of the Product in the Buyer's application or use of the Product. At Buyer's request. Omron will provide application of use of the Product. At Buyer's lequest, omron will provide applicable third party certification documents identifying ratings and limitations of use which apply to the Product. This information by itself is not sufficient for a complete determination of the suitability of the Product in combination with the end product, machine, system, or other application or use. Buyer shall be solely responsible for determining appropriateness of the particular Product with respect to Buyer's application, product or system. the particular Product with respect to Buyer's application, product or system. Buyer shall take application responsibility in all cases but the following is a non-exhaustive list of applications for which particular attention must be given:

  (i) Outdoor use, uses involving potential chemical contamination or electrical interference, or conditions or uses not described in this document.

  (ii) Use in consumer products or any use in significant quantities.

  (iii) Energy control systems, combustion systems, railroad systems, aviation systems, medical equipment, amusement machines, vehicles, safety equipment, and installations subject and industrial consumers and consumers are consumers and status of the consumers and consumers.
  - ment, and installations subject to separate industry or government regulations. (iv) Systems, machines and equipment that could present a risk to life or prop erty. Please know and observe all prohibitions of use applicable to this Prod-
  - NEVER USE THE PRODUCT FOR AN APPLICATION INVOLVING SERIOUS RISK TO LIFE OR PROPERTY OR IN LARGE QUANTITIES WITHOUT ENSURING THAT THE SYSTEM AS A WHOLE HAS BEEN DESIGNED TO

- ADDRESS THE RISKS, AND THAT THE OMRON'S PRODUCT IS PROP-ERLY RATED AND INSTALLED FOR THE INTENDED USE WITHIN THE OVERALL EQUIPMENT OR SYSTEM.
- Programmable Products. Omron Companies shall not be responsible for the user's programming of a programmable Product, or any consequence thereof. Performance Data. Data presented in Omron Company websites, catalogs and other materials is provided as a guide for the user in determining suitability and does not constitute a warranty. It may represent the result of Omron's test conditions, and the user must correlate it to actual application requires ments. Actual performance is subject to the Omron's Warranty and Limitations
- Change in Specifications. Product specifications and accessories may be change in specifications. Product specifications and accessories may be changed at any time based on improvements and other reasons. It is our practice to change part numbers when published ratings or features are changed, or when significant construction changes are made. However, some specifications of the Product may be changed without any notice. When in doubt, special part numbers may be assigned to fix or establish key specifications for your application. Please consult with your Omron's representative at any time
- to confirm actual specifications of purchased Product.

  <u>Errors and Omissions.</u> Information presented by Omron Companies has been checked and is believed to be accurate; however, no responsibility is assumed for clerical, typographical or proofreading errors or omissions.



#### **OMRON INDUSTRIAL AUTOMATION • THE AMERICAS HEADQUARTERS**

Schaumburg, IL USA • 847.843.7900 • 800.556.6766 • www.omron247.com

**OMRON CANADA, INC. • HEAD OFFICE** 

Toronto, ON, Canada • 416.286.6465 • 866.986.6766 • www.omron247.com

**OMRON ELECTRONICS DE MEXICO • HEAD OFFICE** 

México DF • 52.55.59.01.43.00 • 001.800.556.6766 • mela@omron.com

**OMRON ELECTRONICS DE MEXICO • SALES OFFICE** 

Apodaca, N.L. • 52.81.11.56.99.20 • 001.800.556.6766 • mela@omron.com

OMRON ELETRÔNICA DO BRASIL LTDA • HEAD OFFICE

São Paulo, SP, Brasil • 55.11.2101.6300 • www.omron.com.br

**OMRON ARGENTINA • SALES OFFICE** 

Cono Sur • 54.11.4783.5300

**OMRON CHILE • SALES OFFICE** 

Santiago • 56.9.9917.3920

OTHER OMRON LATIN AMERICA SALES

54.11.4783.5300

**OMRON EUROPE B.V.** • Wegalaan 67-69, NL-2132 JD, Hoofddorp, The Netherlands. • Tel: +31 (0) 23 568 13 00 Fax: +31 (0) 23 568 13 88 • www.industrial.omron.eu

# **Mouser Electronics**

**Authorized Distributor** 

Click to View Pricing, Inventory, Delivery & Lifecycle Information:

#### Omron:

E39-L103 E39-L143 E39-R4 E39-L120 E39-S63 F39-LJB4 F39-LJ3 F39-LJ1 F39-LJ2 F39-LJB1