
CREE 💠

Cree® XLamp® XP-G2 LEDs



XP-G2 Standard LED



XP-G2 High Efficacy LED

PRODUCT DESCRIPTION

The original XLamp® XP-G2 LED pioneered a broad set of LED applications for the industry, including outdoor and area lighting, and has since served as a preferred choice by manufacturers that require advanced output, efficacy and optical control. The compact and proven 3.45-mm XP platform has an excellent ecosystem of optics and system solutions available, enabling lighting manufacturers to simplify their design process and shorten time to market.

XP-G2 LEDs are now available in two different White versions: Standard and High Efficacy (HE). XP-G2 Standard is the same breakthrough product that enabled a broad set of new LED applications for ceramic high-power LEDs.

The new High Efficacy version extends this legacy with a drop-in upgrade for existing designs optimized around XP-G2 LEDs. XP-G2 HE LEDs leverage Cree's latest high-power chip technology to deliver 25 percent more light output via a higher maximum current of 2000 mA, higher efficacy and lower thermal resistance.

FEATURES

- Available in white, outdoor white and 80-, 85- and 90-CRI white
- · ANSI-compatible chromaticity bins
- · Binned at 85 °C
- Maximum drive current: Standard: 1500 mA, HE: 2000 mA
- Low thermal resistance: Standard: 4 °C/W, HE: 3 °C/W
- Wide viewing angle: Standard: 120°, HE: 125°
- Unlimited floor life at ≤ 30 °C/85% RH
- · Reflow solderable JEDEC J-STD-020C
- Electrically neutral thermal path
- · RoHS and REACh compliant
- UL® recognized component (E349212)





TABLE OF CONTENTS

Characteristics	3
Flux Characteristics - High Efficacy	4
Flux Characteristics - Standard	8
Relative Spectral Power Distribution	15
Relative Flux vs. Junction Temperature	15
Electrical Characteristics - High Efficacy	16
Electrical Characteristics - Standard	16
Relative Flux vs. Current - High Efficacy	17
Relative Flux vs. Current - Standard	17
Relative Chromaticity vs Current and Temperature - High Efficacy	18
Relative Chromaticity vs Current and Temperature - Standard	19
Typical Spatial Distribution - High Efficacy	20
Typical Spatial Distribution - Standard	20
Thermal Design - High Efficacy	21
Thermal Design - Standard	21
Performance Groups – Luminous Flux	22
Performance Groups – Chromaticity	23
Cree's Standard Cool White Kits Plotted on ANSI Standard Chromaticity Regions	26
Cree's Standard Warm and Neutral White Kits Plotted on ANSI Standard Chromaticity Regions	28
Cree's Standard Chromaticity Kits	30
Bin and Order Code Formats	31
Reflow Soldering Characteristics	32
Notes	33
Mechanical Dimensions	35
Tape and Reel	37
Packaging	38



CHARACTERISTICS

Characteristics	Unit	Minimum	Typical	Maximum
Thermal resistance, junction to solder point - High Efficacy	°C/W		3	
Thermal resistance, junction to solder point - Standard	°C/W		4	
Viewing angle (FWHM) - High Efficacy	degrees		125	
Viewing angle (FWHM) - Standard	degrees		120	
Temperature coefficient of voltage - High Efficacy	mV/°C		-1.3	
Temperature coefficient of voltage - Standard	mV/°C		-1.8	
ESD withstand voltage (HBM per Mil-Std-883D)	V			8000
DC forward current - High Efficacy	mA			2000
DC forward current - Standard	mA			1500
Reverse voltage	V			5
Forward voltage (@ 350 mA, 85 °C) - High Efficacy	V		2.73	3
Forward voltage (@ 350 mA, 85 °C) - Standard	V		2.8	3.15
Forward voltage (@ 700 mA, 85 °C) - High Efficacy	٧		2.83	
Forward voltage (@ 700 mA, 85 °C) - Standard	V		2.9	
Forward voltage (@ 1000 mA, 85 °C) - High Efficacy	٧		2.90	
Forward voltage (@ 1000 mA, 85 °C) - Standard	٧		3.0	
Forward voltage (@ 1500 mA, 85 °C) - High Efficacy	٧		2.99	
Forward voltage (@ 1500 mA, 85 °C) - Standard	V		3.1	
LED junction temperature	°C			150



FLUX CHARACTERISTICS - HIGH EFFICACY (T, = 85 °C)

The following table provides order codes for XLamp High-Efficacy XP-G2 LEDs. For a complete description of the order code nomenclature, please see the Bin and Order Code Formats section (page 31). For definitions of the chromaticity kits, please see the Cree's Standard Chromaticity Kits section (page 30).

Chron	naticity	Minimu	ım Luminous F @ 350 mA	lux (lm)		Order Codes	
Kit	ССТ	Code	Flux (lm) @ 85 °C	Flux (lm) @ 25 °C*	70 CRI Minimum	80 CRI Minimum	90 CRI Minimum
		S4	164	180	XPGBWT-BE-0000-00LDT		
DT	7000 K	S3	156	171	XPGBWT-BE-0000-00KDT	XPGBWT-HE-0000-00KDT	
DT	7000 K	S2	148	163	XPGBWT-BE-0000-00JDT	XPGBWT-HE-0000-00JDT	
		R5	139	153		XPGBWT-HE-0000-00HDT	
		S4	164	180	XPGBWT-BE-0000-00LE1		
E1	6500 K	S3	156	171	XPGBWT-BE-0000-00KE1	XPGBWT-HE-0000-00KE1	
EI	6500 K	S2	148	163	XPGBWT-BE-0000-00JE1	XPGBWT-HE-0000-00JE1	
		R5	139	153		XPGBWT-HE-0000-00HE1	
		S4	164	180	XPGBWT-BE-0000-00L51		
		S3	156	171	XPGBWT-BE-0000-00K51	XPGBWT-HE-0000-00K51	
51	6200 K	S2	148	163	XPGBWT-BE-0000-00J51	XPGBWT-HE-0000-00J51	
		R5	139	153		XPGBWT-HE-0000-00H51	XPGBWT-UE-0000-00H51
		R4	130	143			XPGBWT-UE-0000-00G51
		S4	164	180	XPGBWT-BE-0000-00LDV		
		S3	156	171	XPGBWT-BE-0000-00KDV	XPGBWT-HE-0000-00KDV	
DV	6000 K	S2	148	163	XPGBWT-BE-0000-00JDV	XPGBWT-HE-0000-00JDV	
		R5	139	153		XPGBWT-HE-0000-00HDV	XPGBWT-UE-0000-00HDV
		R4	130	143			XPGBWT-UE-0000-00GDV
		S4	164	180	XPGBWT-BE-0000-00L50		
		S3	156	171	XPGBWT-BE-0000-00K50	XPGBWT-HE-0000-00K50	
50	6000 K	S2	148	163	XPGBWT-BE-0000-00J50	XPGBWT-HE-0000-00J50	
		R5	139	153		XPGBWT-HE-0000-00H50	XPGBWT-UE-0000-00H50
		R4	130	143			XPGBWT-UE-0000-00G50

- Cree maintains a tolerance of ±7% on flux and power measurements, ±0.005 on chromaticity (CCx, CCy) measurements and a tolerance of ±2 on CRI measurements. See the Measurements section (page 33).
- Cree XLamp XP-G2 LED order codes specify only a minimum flux bin and not a maximum. Cree may ship reels in flux bins higher than
 the minimum specified by the order code without advance notice. Shipments will always adhere to the chromaticity bin restrictions
 specified by the order code.
- * Flux values @ 25 °C are calculated and for reference only.



FLUX CHARACTERISTICS - HIGH EFFICACY (T, = 85 °C) - CONTINUED

Chrom	aticity	Minimu	ım Luminous F @ 350 mA	lux (lm)		Order Codes	
Kit	ССТ	Code	Flux (lm) @ 85 °C	Flux (lm) @ 25 °C*	70 CRI Minimum	80 CRI Minimum	90 CRI Minimum
		S4	164	180	XPGBWT-BE-0000-00LE2		
		S3	156	171	XPGBWT-BE-0000-00KE2	XPGBWT-HE-0000-00KE2	
E2	5700 K	S2	148	163	XPGBWT-BE-0000-00JE2	XPGBWT-HE-0000-00JE2	
		R5	139	153		XPGBWT-HE-0000-00HE2	XPGBWT-UE-0000-00HE2
		R4	130	143			XPGBWT-UE-0000-00GE2
		S4	164	180	XPGBWT-BE-0000-00LE3		
		S3	156	171	XPGBWT-BE-0000-00KE3	XPGBWT-HE-0000-00KE3	
E3	5000 K	S2	148	163	XPGBWT-BE-0000-00JE3	XPGBWT-HE-0000-00JE3	
		R5	139	153		XPGBWT-HE-0000-00HE3	XPGBWT-UE-0000-00HE3
		R4	130	143			XPGBWT-UE-0000-00GE3
		S4	164	180	XPGBWT-BE-0000-00LF4		
	4750 K	S3	156	171	XPGBWT-BE-0000-00KF4	XPGBWT-HE-0000-00KF4	
E4		S2	148	163	XPGBWT-BE-0000-00JF4	XPGBWT-HE-0000-00JF4	
F4		R5	139	153		XPGBWT-HE-0000-00HF4	XPGBWT-UE-0000-00HF4
		R4	130	143			XPGBWT-UE-0000-00GF4
		R3	122	134			XPGBWT-UE-0000-00FF4
		S4	164	180	XPGBWT-BE-0000-00LE4		
		S3	156	171	XPGBWT-BE-0000-00KE4	XPGBWT-HE-0000-00KE4	
E4	4500 1/	S2	148	163	XPGBWT-BE-0000-00JE4	XPGBWT-HE-0000-00JE4	
E4	4500 K	R5	139	153		XPGBWT-HE-0000-00HE4	XPGBWT-UE-0000-00HE4
		R4	130	143			XPGBWT-UE-0000-00GE4
		R3	122	134			XPGBWT-UE-0000-00FE4
		S4	164	180	XPGBWT-BE-0000-00LF5		
		S3	156	171	XPGBWT-BE-0000-00KF5	XPGBWT-HE-0000-00KF5	
F5	4250 K	S2	148	163	XPGBWT-BE-0000-00JF5	XPGBWT-HE-0000-00JF5	
r5	4230 K	R5	139	153		XPGBWT-HE-0000-00HF5	XPGBWT-UE-0000-00HF5
		R4	130	143			XPGBWT-UE-0000-00GF5
		R3	122	134			XPGBWT-UE-0000-00FF5

- Cree maintains a tolerance of ±7% on flux and power measurements, ±0.005 on chromaticity (CCx, CCy) measurements and a tolerance of ±2 on CRI measurements. See the Measurements section (page 33).
- Cree XLamp XP-G2 LED order codes specify only a minimum flux bin and not a maximum. Cree may ship reels in flux bins higher than the minimum specified by the order code without advance notice. Shipments will always adhere to the chromaticity bin restrictions specified by the order code.
- * Flux values @ 25 °C are calculated and for reference only.



FLUX CHARACTERISTICS - HIGH EFFICACY (T, = 85 °C) - CONTINUED

Chrom	aticity	Minimu	m Luminous F @ 350 mA	lux (lm)		Order Codes	
Kit	ССТ	Code	Flux (lm) @ 85 °C	Flux (lm) @ 25 °C*	70 CRI Minimum	80 CRI Minimum	90 CRI Minimum
		S4	164	180	XPGBWT-BE-0000-00LE5		
		S3	156	171	XPGBWT-BE-0000-00KE5	XPGBWT-HE-0000-00KE5	
		S2	148	163	XPGBWT-BE-0000-00JE5	XPGBWT-HE-0000-00JE5	
E5	4000 K	R5	139	153		XPGBWT-HE-0000-00HE5	XPGBWT-UE-0000-00HE5
		R4	130	143			XPGBWT-UE-0000-00GE5
		R3	122	134			XPGBWT-UE-0000-00FE5
		S4	164	180	XPGBWT-BE-0000-00LF6		
		S3	156	171	XPGBWT-BE-0000-00KF6		
	3750 K	S2	148	163	XPGBWT-BE-0000-00JF6	XPGBWT-HE-0000-00JF6	
F6		R5	139	153		XPGBWT-HE-0000-00HF6	
		R4	130	143			XPGBWT-UE-0000-00GF6
		R3	122	134			XPGBWT-UE-0000-00FF6
		R2	114	125			XPGBWT-UE-0000-00EF6
		S4	164	180	XPGBWT-BE-0000-00LE6		
		S3	156	171	XPGBWT-BE-0000-00KE6		
		S2	148	163	XPGBWT-BE-0000-00JE6	XPGBWT-HE-0000-00JE6	
E6	3500 K	R5	139	153		XPGBWT-HE-0000-00HE6	
		R4	130	143			XPGBWT-UE-0000-00GE6
		R3	122	134			XPGBWT-UE-0000-00FE6
		R2	114	125			XPGBWT-UE-0000-00EE6
		S3	156	171	XPGBWT-BE-0000-00KF7		
		S2	148	163	XPGBWT-BE-0000-00JF7		
F-7	3250 K	R5	139	153	XPGBWT-BE-0000-00HF7	XPGBWT-HE-0000-00HF7	
F7	3230 K	R4	130	143		XPGBWT-HE-0000-00GF7	XPGBWT-UE-0000-00GF7
		R3	122	134			XPGBWT-UE-0000-00FF7
		R2	114	125			XPGBWT-UE-0000-00EF7

- Cree maintains a tolerance of ±7% on flux and power measurements, ±0.005 on chromaticity (CCx, CCy) measurements and a tolerance of ±2 on CRI measurements. See the Measurements section (page 33).
- Cree XLamp XP-G2 LED order codes specify only a minimum flux bin and not a maximum. Cree may ship reels in flux bins higher than
 the minimum specified by the order code without advance notice. Shipments will always adhere to the chromaticity bin restrictions
 specified by the order code.
- * Flux values @ 25 °C are calculated and for reference only.



FLUX CHARACTERISTICS - HIGH EFFICACY (T, = 85 °C) - CONTINUED

Chrom	naticity	Minimu	ım Luminous F @ 350 mA	lux (lm)		Order Codes	
Kit	сст	Code	Flux (lm) @ 85 °C	Flux (lm) @ 25 °C*	70 CRI Minimum	80 CRI Minimum	90 CRI Minimum
		S3	156	171	XPGBWT-BE-0000-00KE7		
		S2	148	163	XPGBWT-BE-0000-00JE7		
E7	3000 K	R5	139	153	XPGBWT-BE-0000-00HE7	XPGBWT-HE-0000-00HE7	
E7	3000 K	R4	130	143		XPGBWT-HE-0000-00GE7	XPGBWT-UE-0000-00GE7
		R3	122	134			XPGBWT-UE-0000-00FE7
		R2	114	125			XPGBWT-UE-0000-00EE7
		S3	156	171	XPGBWT-BE-0000-00KF8		
		S2	148	163	XPGBWT-BE-0000-00JF8		
		R5	139	153	XPGBWT-BE-0000-00HF8	XPGBWT-HE-0000-00HF8	
F8	2850 K	R4	130	143		XPGBWT-HE-0000-00GF8	
		R3	122	134			
		R2	114	125			XPGBWT-UE-0000-00EF8
		Q5	107	118			XPGBWT-UE-0000-00DF8
		S3	156	171	XPGBWT-BE-0000-00KE8		
		S2	148	163	XPGBWT-BE-0000-00JE8		
		R5	139	153	XPGBWT-BE-0000-00HE8	XPGBWT-HE-0000-00HE8	
E8	2700 K	R4	130	143		XPGBWT-HE-0000-00GE8	
		R3	122	134			
		R2	114	125			XPGBWT-UE-0000-00EE8
		Q5	107	118			XPGBWT-UE-0000-00DE8

- Cree maintains a tolerance of ±7% on flux and power measurements, ±0.005 on chromaticity (CCx, CCy) measurements and a tolerance of ±2 on CRI measurements. See the Measurements section (page 33).
- Cree XLamp XP-G2 LED order codes specify only a minimum flux bin and not a maximum. Cree may ship reels in flux bins higher than the minimum specified by the order code without advance notice. Shipments will always adhere to the chromaticity bin restrictions specified by the order code.
- Flux values @ 25 °C are calculated and for reference only.



FLUX CHARACTERISTICS - STANDARD (T, = 85 °C)

The following table provides order codes for XLamp Standard XP-G2 LEDs. For a complete description of the order code nomenclature, please see the Bin and Order Code Formats section (page 31). For definitions of the chromaticity kits, please see the Cree's Standard Chromaticity Kits section (page 30).

Chrom	naticity	Minimur	n Luminous I @ 350 mA	Flux (lm)	Order Codes
Kit	ССТ	Code	Flux (lm) @ 85 °C	Flux (lm) @ 25 °C*	70 CRI Typical
		S4	164	180	XPGBWT-L1-0000-00L51
		S3	156	171	XPGBWT-L1-0000-00K51
51	6200 K	S2	148	163	XPGBWT-L1-0000-00J51
31	0200 K	R5	139	153	XPGBWT-L1-0000-00H51
		R4	130	143	XPGBWT-L1-0000-00G51
		R3	122	134	XPGBWT-L1-0000-00F51
		S4	164	180	XPGBWT-L1-0000-00L53
	6000 K	S3	156	171	XPGBWT-L1-0000-00K53
53		S2	148	163	XPGBWT-L1-0000-00J53
55		R5	139	153	XPGBWT-L1-0000-00H53
		R4	130	143	XPGBWT-L1-0000-00G53
		R3	122	134	XPGBWT-L1-0000-00F53
		S4	164	180	XPGBWT-L1-0000-00L50
		S3	156	171	XPGBWT-L1-0000-00K50
50	6200 K	S2	148	163	XPGBWT-L1-0000-00J50
30	0200 K	R5	139	153	XPGBWT-L1-0000-00H50
		R4	130	143	XPGBWT-L1-0000-00G50
		R3	122	134	XPGBWT-L1-0000-00F50
		S4	164	180	XPGBWT-L1-0000-00LE1
		S3	156	171	XPGBWT-L1-0000-00KE1
E1	6500 K	S2	148	163	XPGBWT-L1-0000-00JE1
EI	0000 K	R5	139	153	XPGBWT-L1-0000-00HE1
		R4	130	143	XPGBWT-L1-0000-00GE1
		R3	122	134	XPGBWT-L1-0000-00FE1

- Cree maintains a tolerance of ±7% on flux and power measurements, ±0.005 on chromaticity (CCx, CCy) measurements and a tolerance of ±2 on CRI measurements. See the Measurements section (page 33).
- Cree XLamp XP-G2 LED order codes specify only a minimum flux bin and not a maximum. Cree may ship reels in flux bins higher than
 the minimum specified by the order code without advance notice. Shipments will always adhere to the chromaticity bin restrictions
 specified by the order code.
- * Flux values @ 25 °C are calculated and for reference only.



Chrom	naticity	Minimur	n Luminous I @ 350 mA	Flux (lm)	Order Codes														
Kit	ССТ	Code	Flux (lm) @ 85 °C	Flux (lm) @ 25 °C*	70 CRI Typical														
	5700 K	S4	164	180	XPGBWT-L1-0000-00LE2														
								S3	156	171	XPGBWT-L1-0000-00KE2								
F2		S2	148	163	XPGBWT-L1-0000-00JE2														
EZ		5/00 K	5/00 K	5/00 K	3700 K	5700 K	5700 K	3700 K	3700 K	3700 K	3700 K	5/00 K	5/00 K	5/00 K	5700 K	5700 K	R5	139	153
		R4	130	143	XPGBWT-L1-0000-00GE2														
		R3	122	134	XPGBWT-L1-0000-00FE2														

Chro	maticity	Minimur	m Luminous I @ 350 mA	Flux (lm)		Order Codes	
Kit	ССТ	Code	Flux (lm) @ 85 °C	Flux (lm) @25 °C*	70 CRI Typical	75 CRI Typical	80 CRI Minimum
		S4	164	180	XPGBWT-01-0000-00LE3		
		S3	156	171	XPGBWT-01-0000-00KE3		
		S2	148	163	XPGBWT-01-0000-00JE3		
E3	5000 K	R5	139	153	XPGBWT-01-0000-00HE3	XPGBWT-L1-0000-00HE3	
E3	3000 K	R4	130	143	XPGBWT-01-0000-00GE3	XPGBWT-L1-0000-00GE3	
		R3	122	134	XPGBWT-01-0000-00FE3	XPGBWT-L1-0000-00FE3	
		R2	114	125	XPGBWT-01-0000-00EE3	XPGBWT-L1-0000-00EE3	
		Q5	107	118		XPGBWT-L1-0000-00DE3	
		S4	164	180	XPGBWT-01-0000-00LF4		
		S3	156	171	XPGBWT-01-0000-00KF4		
		S2	148	163	XPGBWT-01-0000-00JF4		
F4	4750 K	R5	139	153	XPGBWT-01-0000-00HF4	XPGBWT-L1-0000-00HF4	
F4	4/50 K	R4	130	143	XPGBWT-01-0000-00GF4	XPGBWT-L1-0000-00GF4	
		R3	122	134	XPGBWT-01-0000-00FF4	XPGBWT-L1-0000-00FF4	
		R2	114	125	XPGBWT-01-0000-00EF4	XPGBWT-L1-0000-00EF4	
		Q5	107	118		XPGBWT-L1-0000-00DF4	

- Cree maintains a tolerance of ±7% on flux and power measurements, ±0.005 on chromaticity (CCx, CCy) measurements and a tolerance of ±2 on CRI measurements. See the Measurements section (page 33).
- Cree XLamp XP-G2 LED order codes specify only a minimum flux bin and not a maximum. Cree may ship reels in flux bins higher than
 the minimum specified by the order code without advance notice. Shipments will always adhere to the chromaticity bin restrictions
 specified by the order code.
- * Flux values @ 25 °C are calculated and for reference only.



Chron	naticity	Minimur	m Luminous I @ 350 mA	Flux (lm)		Order Codes	
Kit	сст	Code	Flux (lm) @ 85 °C	Flux (lm) @25 °C*	70 CRI Typical	75 CRI Typical	80 CRI Minimum
		S4	164	180	XPGBWT-01-0000-00LE4		
		S3	156	171	XPGBWT-01-0000-00KE4		
		S2	148	163	XPGBWT-01-0000-00JE4		
E4	4500 K	R5	139	153	XPGBWT-01-0000-00HE4	XPGBWT-L1-0000-00HE4	
E4	4500 K	R4	130	143	XPGBWT-01-0000-00GE4	XPGBWT-L1-0000-00GE4	
		R3	122	134	XPGBWT-01-0000-00FE4	XPGBWT-L1-0000-00FE4	
		R2	114	125	XPGBWT-01-0000-00EE4	XPGBWT-L1-0000-00EE4	
		Q5	107	118		XPGBWT-L1-0000-00DE4	
		S4	164	180	XPGBWT-01-0000-00LF5		
	4250 K	S3	156	171	XPGBWT-01-0000-00KF5		
		S2	148	163	XPGBWT-01-0000-00JF5		
		R5	139	153	XPGBWT-01-0000-00HF5	XPGBWT-L1-0000-00HF5	
F5		R4	130	143	XPGBWT-01-0000-00GF5	XPGBWT-L1-0000-00GF5	
		R3	122	134	XPGBWT-01-0000-00FF5	XPGBWT-L1-0000-00FF5	
		R2	114	125	XPGBWT-01-0000-00EF5	XPGBWT-L1-0000-00EF5	
		Q5	107	118		XPGBWT-L1-0000-00DF5	
		S4	164	180	XPGBWT-01-0000-00LE5		
		S3	156	171	XPGBWT-01-0000-00KE5		
		S2	148	163	XPGBWT-01-0000-00JE5		
E5	4000 K	R5	139	153	XPGBWT-01-0000-00HE5	XPGBWT-L1-0000-00HE5	XPGBWT-H1-0000-00HE5
ES	4000 K	R4	130	143	XPGBWT-01-0000-00GE5	XPGBWT-L1-0000-00GE5	XPGBWT-H1-0000-00GE5
		R3	122	134	XPGBWT-01-0000-00FE5	XPGBWT-L1-0000-00FE5	XPGBWT-H1-0000-00FE5
		R2	114	125	XPGBWT-01-0000-00EE5	XPGBWT-L1-0000-00EE5	XPGBWT-H1-0000-00EE5
		Q5	107	118		XPGBWT-L1-0000-00DE5	XPGBWT-H1-0000-00DE5
		R5	139	153		XPGBWT-L1-0000-00HZ5	XPGBWT-H1-0000-00HZ5
		R4	130	143		XPGBWT-L1-0000-00GZ5	XPGBWT-H1-0000-00GZ5
Z5	4000 K	R3	122	134		XPGBWT-L1-0000-00FZ5	XPGBWT-H1-0000-00FZ5
		R2	114	125		XPGBWT-L1-0000-00EZ5	XPGBWT-H1-0000-00EZ5
		Q5	107	118		XPGBWT-L1-0000-00DZ5	XPGBWT-H1-0000-00DZ5

- Cree maintains a tolerance of ±7% on flux and power measurements, ±0.005 on chromaticity (CCx, CCy) measurements and a tolerance of ±2 on CRI measurements. See the Measurements section (page 33).
- Cree XLamp XP-G2 LED order codes specify only a minimum flux bin and not a maximum. Cree may ship reels in flux bins higher than
 the minimum specified by the order code without advance notice. Shipments will always adhere to the chromaticity bin restrictions
 specified by the order code.
- * Flux values @ 25 °C are calculated and for reference only.



Chro	maticity	Minimur	n Luminous I @ 350 mA	Flux (lm)			Order Codes		
Kit	сст	Code	Flux (lm) @ 85 °C	Flux (lm) @25 °C*	70 CRI Typical	80 CRI Typical	80 CRI Minimum	85 CRI Minimum	90 CRI Minimum
		S2	148	163	XPGBWT-01-0000- 00JF6				
		R5	139	153	XPGBWT-01-0000- 00HF6	XPGBWT-L1-0000- 00HF6	XPGBWT-H1-0000- 00HF6		
Γ6	07F0 K	R4	130	143	XPGBWT-01-0000- 00GF6	XPGBWT-L1-0000- 00GF6	XPGBWT-H1-0000- 00GF6		
F6	3750 K	R3	122	134	XPGBWT-01-0000- 00FF6	XPGBWT-L1-0000- 00FF6	XPGBWT-H1-0000- 00FF6		
		R2	114	125	XPGBWT-01-0000- 00EF6	XPGBWT-L1-0000- 00EF6	XPGBWT-H1-0000- 00EF6		
		Q5	107	118	XPGBWT-01-0000- 00DF6	XPGBWT-L1-0000- 00DF6	XPGBWT-H1-0000- 00DF6		
		S2	148	163	XPGBWT-01-0000- 00JE6				
		R5	139	153	XPGBWT-01-0000- 00HE6	XPGBWT-L1-0000- 00HE6	XPGBWT-H1-0000- 00HE6		
E6	3500 K	R4	130	143	XPGBWT-01-0000- 00GE6	XPGBWT-L1-0000- 00GE6	XPGBWT-H1-0000- 00GE6		
EO	3500 K	R3	122	134	XPGBWT-01-0000- 00FE6	XPGBWT-L1-0000- 00FE6	XPGBWT-H1-0000- 00FE6		
		R2	114	125	XPGBWT-01-0000- 00EE6	XPGBWT-L1-0000- 00EE6	XPGBWT-H1-0000- 00EE6		
		Q5	107	118	XPGBWT-01-0000- 00DE6	XPGBWT-L1-0000- 00DE6	XPGBWT-H1-0000- 00DE6		
		R4	130	143		XPGBWT-L1-0000- 00GZ6	XPGBWT-H1-0000- 00GZ6		
Z 6	3500 K	R3	122	134		XPGBWT-L1-0000- 00FZ6	XPGBWT-H1-0000- 00FZ6		
20	3300 K	R2	114	125		XPGBWT-L1-0000- 00EZ6	XPGBWT-H1-0000- 00EZ6		
		Q5	107	118		XPGBWT-L1-0000- 00DZ6	XPGBWT-H1-0000- 00DZ6		

- Cree maintains a tolerance of ±7% on flux and power measurements, ±0.005 on chromaticity (CCx, CCy) measurements and a tolerance of ±2 on CRI measurements. See the Measurements section (page 33).
- Cree XLamp XP-G2 LED order codes specify only a minimum flux bin and not a maximum. Cree may ship reels in flux bins higher than the minimum specified by the order code without advance notice. Shipments will always adhere to the chromaticity bin restrictions specified by the order code.
- Flux values @ 25 °C are calculated and for reference only.



Chro	omaticity	Minimur	m Luminous I @ 350 mA	Flux (lm)			Order Codes		
Kit	сст	Code	Flux (lm) @ 85 °C	Flux (lm) @25 °C*	70 CRI Typical	80 CRI Typical	80 CRI Minimum	85 CRI Minimum	90 CRI Minimum
		S2	148	163	XPGBWT-01-0000- 00JF7				
		R5	139	153	XPGBWT-01-0000- 00HF7	XPGBWT-L1-0000- 00HF7	XPGBWT-H1-0000- 00HF7		
F7	3250 K	R4	130	143	XPGBWT-01-0000- 00GF7	XPGBWT-L1-0000- 00GF7	XPGBWT-H1-0000- 00GF7		
F/	3250 K	R3	122	134	XPGBWT-01-0000- 00FF7	XPGBWT-L1-0000- 00FF7	XPGBWT-H1-0000- 00FF7		
		R2	114	125	XPGBWT-01-0000- 00EF7	XPGBWT-L1-0000- 00EF7	XPGBWT-H1-0000- 00EF7		
		Q5	107	118		XPGBWT-L1-0000- 00DF7	XPGBWT-H1-0000- 00DF7		
		S2	148	163	XPGBWT-01-0000- 00JE7				
		R5	139	153	XPGBWT-01-0000- 00HE7	XPGBWT-L1-0000- 00HE7	XPGBWT-H1-0000- 00HE7		
		R4	130	143	XPGBWT-01-0000- 00GE7	XPGBWT-L1-0000- 00GE7	XPGBWT-H1-0000- 00GE7		
		R3	122	134	XPGBWT-01-0000- 00FE7	XPGBWT-L1-0000- 00FE7	XPGBWT-H1-0000- 00FE7		
		R2	114	125	XPGBWT-01-0000- 00EE7	XPGBWT-L1-0000- 00EE7	XPGBWT-H1-0000- 00EE7	XPGBWT-P1-0000- 00EE7	XPGBWT-U1-0000- 00EE7
E7	3000 K	Q5	107	118		XPGBWT-L1-0000- 00DE7	XPGBWT-H1-0000- 00DE7	XPGBWT-P1-0000- 00DE7	XPGBWT-U1-0000- 00DE7
		Q4	100	110		XPGBWT-L1-0000- 00CE7	XPGBWT-H1-0000- 00CE7	XPGBWT-P1-0000- 00CE7	XPGBWT-U1-0000- 00CE7
		Q3	93.9	103				XPGBWT-P1-0000- 00BE7	XPGBWT-U1-0000- 00BE7
		Q2	87.4	96.1				XPGBWT-P1-0000- 00AE7	XPGBWT-U1-0000- 00AE7
		P4	80.6	88.6				XPGBWT-P1-0000- 009E7	XPGBWT-U1-0000- 009E7
		P3	73.9	81.2				XPGBWT-P1-0000- 008E7	XPGBWT-U1-0000- 008E7

- Cree maintains a tolerance of ±7% on flux and power measurements, ±0.005 on chromaticity (CCx, CCy) measurements and a tolerance of ±2 on CRI measurements. See the Measurements section (page 33).
- Cree XLamp XP-G2 LED order codes specify only a minimum flux bin and not a maximum. Cree may ship reels in flux bins higher than the minimum specified by the order code without advance notice. Shipments will always adhere to the chromaticity bin restrictions specified by the order code.
- * Flux values @ 25 °C are calculated and for reference only.



Chro	maticity	Minimum Luminous Flux (lm) @ 350 mA			Order Codes					
Kit	сст	Code	Flux (lm) @ 85 °C	Flux (lm) @25 °C*	70 CRI Typical	80 CRI Typical	80 CRI Minimum	85 CRI Minimum	90 CRI Minimum	
		R4	130	143		XPGBWT-L1-0000- 00GZ7	XPGBWT-H1-0000- 00GZ7			
		R3	122	134		XPGBWT-L1-0000- 00FZ7	XPGBWT-H1-0000- 00FZ7			
		R2	114	125		XPGBWT-L1-0000- 00EZ7	XPGBWT-H1-0000- 00EZ7			
		Q5	107	118		XPGBWT-L1-0000- 00DZ7	XPGBWT-H1-0000- 00DZ7	XPGBWT-P1-0000- 00DZ7	XPGBWT-U1-0000- 00DZ7	
Z 7	3000 K	Q4	100	110		XPGBWT-L1-0000- 00CZ7	XPGBWT-H1-0000- 00CZ7	XPGBWT-P1-0000- 00CZ7	XPGBWT-U1-0000- 00CZ7	
		Q3	93.9	103				XPGBWT-P1-0000- 00BZ7	XPGBWT-U1-0000- 00BZ7	
		Q2	87.4	96.1				XPGBWT-P1-0000- 00AZ7	XPGBWT-U1-0000- 00AZ7	
		P4	80.6	88.6				XPGBWT-P1-0000- 009Z7	XPGBWT-U1-0000- 009Z7	
		P3	73.9	81.2				XPGBWT-P1-0000- 008Z7	XPGBWT-U1-0000- 008Z7	
		R4	130	143		XPGBWT-L1-0000- 00GF8	XPGBWT-H1-0000- 00GF8			
		R3	122	134		XPGBWT-L1-0000- 00FF8	XPGBWT-H1-0000- 00FF8			
		R2	114	125		XPGBWT-L1-0000- 00EF8	XPGBWT-H1-0000- 00EF8			
		Q5	107	118		XPGBWT-L1-0000- 00DF8	XPGBWT-H1-0000- 00DF8	XPGBWT-P1-0000- 00DF8	XPGBWT-U1-0000- 00DF8	
F8	2850 K	Q4	100	110		XPGBWT-L1-0000- 00CF8	XPGBWT-H1-0000- 00CF8	XPGBWT-P1-0000- 00CF8	XPGBWT-U1-0000- 00CF8	
	2000 K	Q3	93.9	103		XPGBWT-L1-0000- 00BF8	XPGBWT-H1-0000- 00BF8	XPGBWT-P1-0000- 00BF8	XPGBWT-U1-0000- 00BF8	
		Q2	87.4	96.1				XPGBWT-P1-0000- 00AF8	XPGBWT-U1-0000- 00AF8	
		P4	80.6	88.6				XPGBWT-P1-0000- 009F8	XPGBWT-U1-0000- 009F8	
		P3	73.9	81.2				XPGBWT-P1-0000- 008F8	XPGBWT-U1-0000- 008F8	
		P2	67.2	73.9				XPGBWT-P1-0000- 007F8	XPGBWT-U1-0000- 007F8	

- Cree maintains a tolerance of ±7% on flux and power measurements, ±0.005 on chromaticity (CCx, CCy) measurements and a tolerance of ±2 on CRI measurements. See the Measurements section (page 33).
- Cree XLamp XP-G2 LED order codes specify only a minimum flux bin and not a maximum. Cree may ship reels in flux bins higher than
 the minimum specified by the order code without advance notice. Shipments will always adhere to the chromaticity bin restrictions
 specified by the order code.
- * Flux values @ 25 °C are calculated and for reference only.

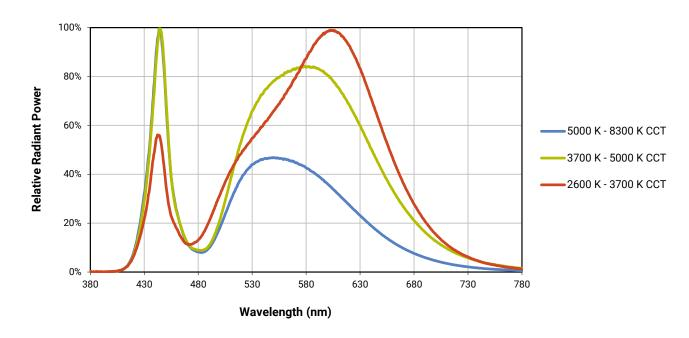


Chro	omaticity	Minimum Luminous Flux (lm) @ 350 mA					Order Codes		
Kit	сст	Code	Flux (lm) @ 85 °C	Flux (lm) @25 °C*	70 CRI Typical	80 CRI Typical	80 CRI Minimum	85 CRI Minimum	90 CRI Minimum
		R4	130	143		XPGBWT-L1-0000- 00GE8	XPGBWT-H1-0000- 00GE8		
		R3	122	134		XPGBWT-L1-0000- 00FE8	XPGBWT-H1-0000- 00FE8		
		R2	114	125		XPGBWT-L1-0000- 00EE8	XPGBWT-H1-0000- 00EE8		
		Q5	107	118		XPGBWT-L1-0000- 00DE8	XPGBWT-H1-0000- 00DE8		
E8	2700 K	Q4	100	110		XPGBWT-L1-0000- 00CE8	XPGBWT-H1-0000- 00CE8	XPGBWT-P1-0000- 00CE8	XPGBWT-U1-0000- 00CE8
Eo	2700 K	Q3	93.9	103		XPGBWT-L1-0000- 00BE8	XPGBWT-H1-0000- 00BE8	XPGBWT-P1-0000- 00BE8	XPGBWT-U1-0000- 00BE8
		Q2	87.4	96.1				XPGBWT-P1-0000- 00AE8	XPGBWT-U1-0000- 00AE8
		P4	80.6	88.6				XPGBWT-P1-0000- 009E8	XPGBWT-U1-0000- 009E8
		P3	73.9	81.2				XPGBWT-P1-0000- 008E8	XPGBWT-U1-0000- 008E8
		P2	67.2	73.9				XPGBWT-P1-0000- 007E8	XPGBWT-U1-0000- 007E8
		R3	122	134		XPGBWT-L1-0000- 00FZ8	XPGBWT-H1-0000- 00FZ8		
		R2	114	125		XPGBWT-L1-0000- 00EZ8	XPGBWT-H1-0000- 00EZ8		
		Q5	107	118		XPGBWT-L1-0000- 00DZ8	XPGBWT-H1-0000- 00DZ8		
		Q4	100	110		XPGBWT-L1-0000- 00CZ8	XPGBWT-H1-0000- 00CZ8		
Z8	2700 K	Q3	93.9	103		XPGBWT-L1-0000- 00BZ8	XPGBWT-H1-0000- 00BZ8	XPGBWT-P1-0000- 00BZ8	XPGBWT-U1-0000- 00BZ8
		Q2	87.4	96.1				XPGBWT-P1-0000- 00AZ8	XPGBWT-U1-0000- 00AZ8
		P4	80.6	88.6				XPGBWT-P1-0000- 009Z8	XPGBWT-U1-0000- 009Z8
		P3	73.9	81.2				XPGBWT-P1-0000- 008Z8	XPGBWT-U1-0000- 008Z8
		P2	67.2	73.9				XPGBWT-P1-0000- 007Z8	XPGBWT-U1-0000- 007Z8

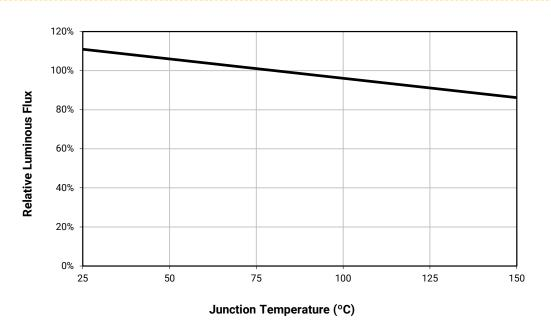
- Cree maintains a tolerance of ±7% on flux and power measurements, ±0.005 on chromaticity (CCx, CCy) measurements and a tolerance of ±2 on CRI measurements. See the Measurements section (page 33).
- Cree XLamp XP-G2 LED order codes specify only a minimum flux bin and not a maximum. Cree may ship reels in flux bins higher than the minimum specified by the order code without advance notice. Shipments will always adhere to the chromaticity bin restrictions specified by the order code.
- Flux values @ 25 °C are calculated and for reference only.



RELATIVE SPECTRAL POWER DISTRIBUTION

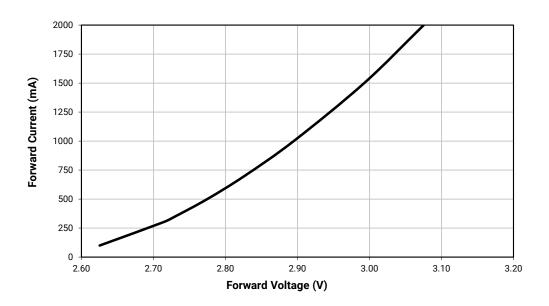


RELATIVE FLUX VS. JUNCTION TEMPERATURE (I_E = 350 mA)

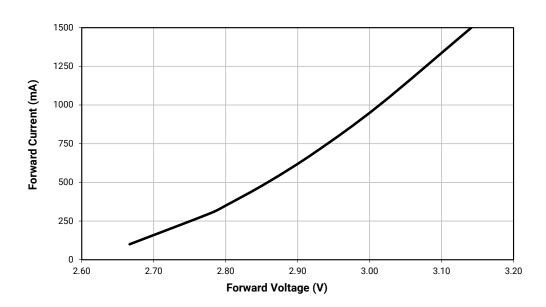




ELECTRICAL CHARACTERISTICS - HIGH EFFICACY (T, = 85 °C)

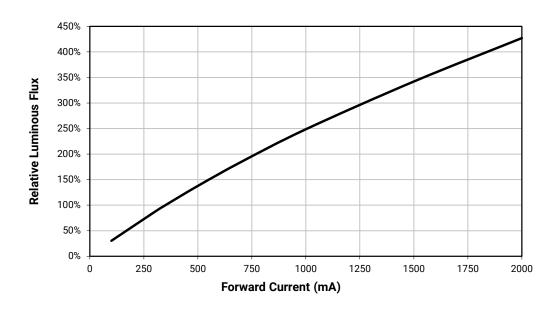


ELECTRICAL CHARACTERISTICS - STANDARD (T, = 85 °C)

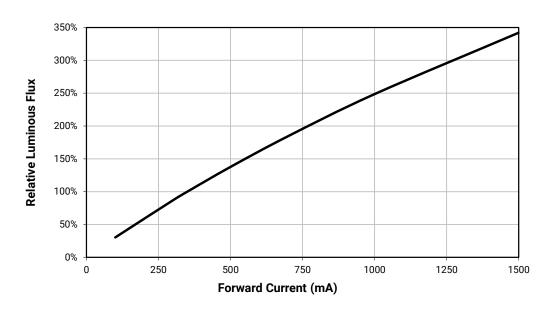




RELATIVE FLUX VS. CURRENT - HIGH EFFICACY (T, = 85 °C)

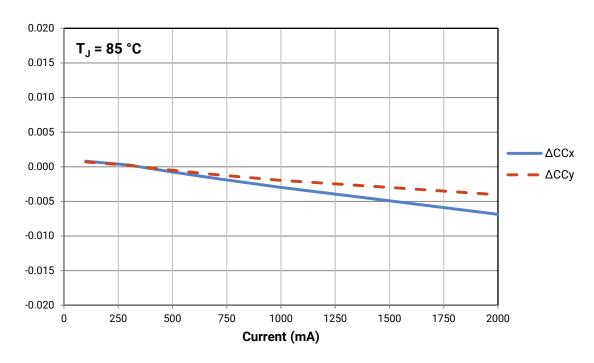


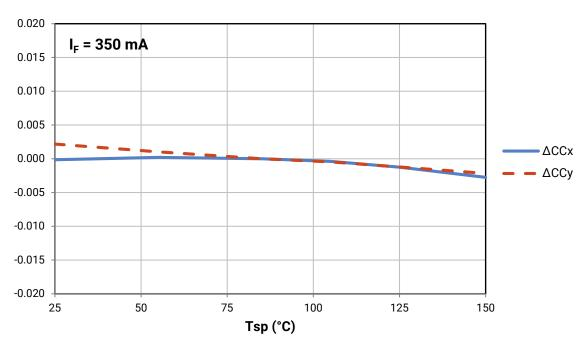
RELATIVE FLUX VS. CURRENT - STANDARD (T₁ = 85 °C)





RELATIVE CHROMATICITY VS CURRENT AND TEMPERATURE - HIGH EFFICACY (WARM WHITE*)

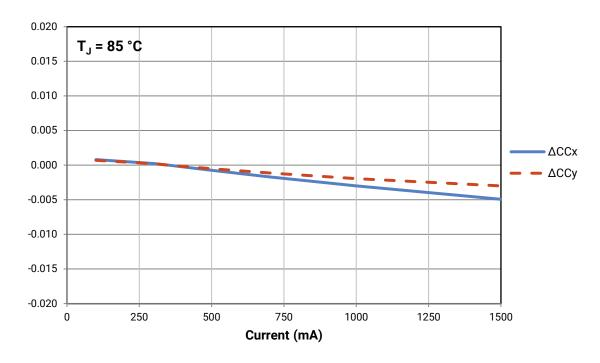


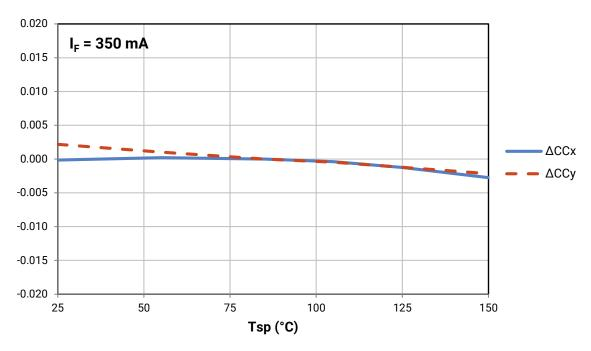


^{*} Warm White XLamp XP-G2 LEDs have a typical CRI of 80.



RELATIVE CHROMATICITY VS CURRENT AND TEMPERATURE - STANDARD (WARM WHITE*)

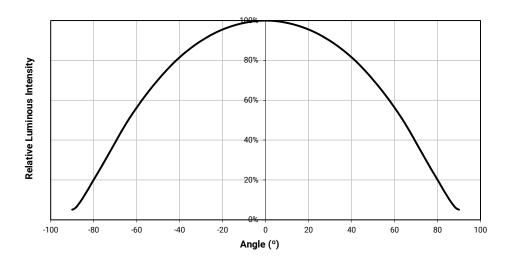




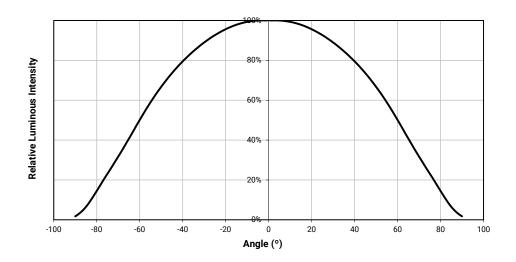
^{*} Warm White XLamp XP-G2 LEDs have a typical CRI of 80.



TYPICAL SPATIAL DISTRIBUTION - HIGH EFFICACY



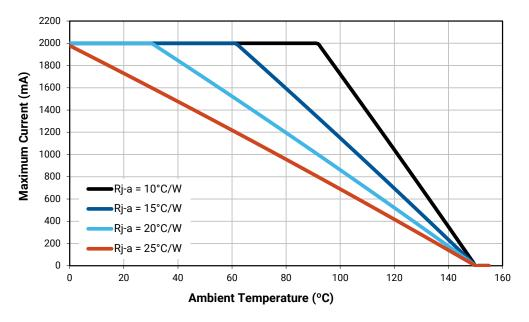
TYPICAL SPATIAL DISTRIBUTION - STANDARD



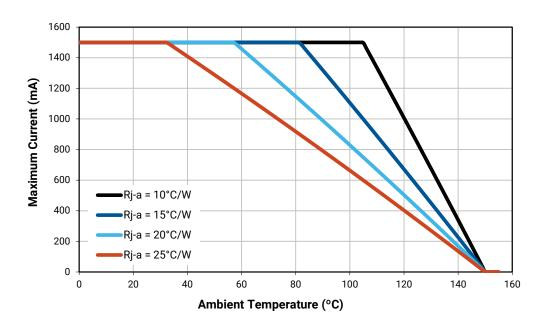


THERMAL DESIGN - HIGH EFFICACY

The maximum forward current is determined by the thermal resistance between the LED junction and ambient. It is crucial for the end product to be designed in a manner that minimizes the thermal resistance from the solder point to ambient in order to optimize lamp life and optical characteristics.



THERMAL DESIGN - STANDARD





PERFORMANCE GROUPS - LUMINOUS FLUX

XLamp XP-G2 LEDs are tested for luminous flux and placed into one of the following luminous-flux groups:

Group Code	Minimum Luminous Flux (lm) @ 350 mA	Maximum Luminous Flux (Im) @ 350 mA		
P2	67.2	73.9		
P3	73.9	80.6		
P4	80.6	87.4		
Q2	87.4	93.9		
Q3	93.9	100		
Q4	100	107		
Q5	107	114		
R2	114	122		
R3	122	130		
R4	130	139		
R5	139	148		
S2	148	156		
S3	156	164		
S4	164	172		
S5	172	180		



PERFORMANCE GROUPS - CHROMATICITY

Region	x	у	Region	х	у	Region	х	у	Region	х	у
	0.2950	0.2970		0.2920	0.3060		0.2984	0.3133		0.2984	0.3133
0.4		OD	0.2895	0.3135	00	0.2962	0.3220	0.0	0.3048	0.3207	
0A	0.2984	0.3133	0B	0.2962	0.3220	0C	0.3028	0.3304	0D	0.3068	0.3113
	0.3009	0.3042		0.2984	0.3133		0.3048	0.3207		0.3009	0.3042
	0.2980	0.2880		0.2895	0.3135		0.2962	0.3220		0.3037	0.2937
0R	0.2950	0.2970	08	0.2870	0.3210	0Т	0.2937	0.3312	0U	0.3009	0.3042
UK	0.3009	0.3042	03	0.2937	0.3312	01	0.3005	0.3415	00	0.3068	0.3113
	0.3037	0.2937		0.2962	0.3220		0.3028	0.3304		0.3093	0.2993
	0.3048	0.3207		0.3028	0.3304		0.3115	0.3391		0.3130	0.3290
1A	0.3130	0.3290	1B	0.3115	0.3391	1C	0.3205	0.3481	1D	0.3213	0.3373
IA	0.3144	0.3186	16	0.3130	0.3290	10	0.3213	0.3373	10	0.3221	0.3261
	0.3068	0.3113		0.3048	0.3207		0.3130	0.3290		0.3144	0.3186
	0.3068	0.3113		0.3005	0.3415		0.3099	0.3509		0.3144	0.3186
1R	0.3144	0.3186	18	0.3099	0.3509	1T	0.3196	0.3602	1U	0.3221	0.3261
IK	0.3161	0.3059	13	0.3115	0.3391		0.3205	0.3481		0.3231	0.3120
	0.3093	0.2993		0.3028	0.3304		0.3115	0.3391		0.3161	0.3059
	0.3215	0.3350		0.3207	0.3462	2C	0.3290	0.3538		0.3290	0.3417
2A	0.3290	0.3417	2P	0.3290	0.3538		0.3376	0.3616	2D	0.3371	0.3490
ZA	0.3290	0.3300	2B	0.3290	0.3417		0.3371	0.3490	20	0.3366	0.3369
	0.3222	0.3243		0.3215	0.3350		0.3290	0.3417		0.3290	0.3300
	0.3222	0.3243		0.3196	0.3602	O.T.	0.3290	0.3690	2U	0.3290	0.3300
an.	0.3290	0.3300	20	0.3290	0.3690		0.3381	0.3762		0.3366	0.3369
2R	0.3290	0.3180	2S	0.3290	0.3538	2T	0.3376	0.3616		0.3361	0.3245
	0.3231	0.3120		0.3207	0.3462		0.3290	0.3538		0.3290	0.3180
	0.3371	0.3490		0.3376	0.3616		0.3463	0.3687		0.3451	0.3554
2.4	0.3451	0.3554	2D	0.3463	0.3687	20	0.3551	0.3760	3D	0.3533	0.3620
3A	0.3440	0.3427	3B	0.3451	0.3554	3C	0.3533	0.3620	3D	0.3515	0.3487
	0.3366	0.3369		0.3371	0.3490		0.3451	0.3554		0.3440	0.3427
	0.3366	0.3369		0.3381	0.3762						
20	0.3440	0.3428	20	0.3480	0.3840						
3R	0.3429	0.3307	3S	0.3463	0.3687						
	0.3361	0.3245		0.3376	0.3616						
	0.3530	0.3597		0.3548	0.3736		0.3641	0.3804		0.3615	0.3659
4.4	0.3615	0.3659	40	0.3641	0.3804	40	0.3736	0.3874	40	0.3702	0.3722
4A	0.3590	0.3521	4B	0.3615	0.3659	4C	0.3702	0.3722	4D	0.3670	0.3578
	0.3512	0.3465		0.3530	0.3597		0.3615	0.3659		0.3590	0.3521



PERFORMANCE GROUPS - CHROMATICITY (CONTINUED)

Region	х	у	Region	х	у	Region	х	у	Region	х	у
	0.3670	0.3578		0.3686	0.3649		0.3744	0.3685		0.3726	0.3612
FA4	0.3686	0.3649	540	0.3702	0.3722	540	0.3763	0.3760	544	0.3744	0.3685
5A1	0.3744	0.3685	5A2	0.3763	0.3760	5A3	0.3825	0.3798	5A4	0.3804	0.3721
	0.3726	0.3612		0.3744	0.3685		0.3804	0.3721		0.3783	0.3646
	0.3702	0.3722		0.3719	0.3797		0.3782	0.3837		0.3763	0.3760
5B1	0.3719	0.3797	ED0	0.3736	0.3874	EDO	0.3802	0.3916	5B4	0.3782	0.3837
201	0.3782	0.3837	5B2	0.3802	0.3916	5B3	0.3869	0.3958	364	0.3847	0.3877
	0.3763	0.3760		0.3782	0.3837		0.3847	0.3877		0.3825	0.3798
	0.3825	0.3798		0.3847	0.3877		0.3912	0.3917		0.3887	0.3836
5C1	0.3847	0.3877	5C2	0.3869	0.3958	5C3	0.3937	0.4001	5C4	0.3912	0.3917
301	0.3912	0.3917	302	0.3937	0.4001	303	0.4006	0.4044	304	0.3978	0.3958
	0.3887	0.3836		0.3912	0.3917		0.3978	0.3958		0.3950	0.3875
	0.3783	0.3646		0.3804	0.3721		0.3863	0.3758		0.3840	0.3681
5D1	0.3804	0.3721	5D2	0.3825	0.3798	5D3	0.3887	0.3836	5D4	0.3863	0.3758
JDT	0.3863	0.3758	JDZ	0.3887	0.3836		0.3950	0.3875		0.3924	0.3794
	0.3840	0.3681		0.3863	0.3758		0.3924	0.3794		0.3898	0.3716
	0.3889	0.3690		0.3915	0.3768		0.3981	0.3800		0.3953	0.3720
6A1	0.3915	0.3768	6A2	0.3941	0.3848	6A3	0.4010	0.3882	6A4	0.3981	0.3800
UAT	0.3981	0.3800	UAZ	0.4010	0.3882	UAS	0.4080	0.3916	O/XI	0.4048	0.3832
	0.3953	0.3720		0.3981	0.3800		0.4048	0.3832		0.4017	0.3751
	0.3941	0.3848		0.3968	0.3930	6B3	0.4040	0.3966	6B4	0.4010	0.3882
6B1	0.3968	0.3930	6B2	0.3996	0.4015		0.4071	0.4052		0.4040	0.3966
ODT	0.4040	0.3966	OBZ	0.4071	0.4052	OBO	0.4146	0.4089	ODT	0.4113	0.4001
	0.4010	0.3882		0.4040	0.3966		0.4113	0.4001		0.4080	0.3916
	0.4080	0.3916		0.4113	0.4001		0.4186	0.4037		0.4150	0.3950
6C1	0.4113	0.4001	6C2	0.4146	0.4089	6C3	0.4222	0.4127	6C4	0.4186	0.4037
001	0.4186	0.4037	002	0.4222	0.4127	003	0.4299	0.4165	004	0.4259	0.4073
	0.4150	0.3950		0.4186	0.4037		0.4259	0.4073		0.4221	0.3984
	0.4017	0.3751		0.4048	0.3832		0.4116	0.3865		0.4082	0.3782
6D1	0.4048	0.3832	6D2	0.4080	0.3916	6D3	0.4150	0.3950	6D4	0.4116	0.3865
UDI	0.4116	0.3865	ODZ	0.4150	0.3950	003	0.4221	0.3984	004	0.4183	0.3898
	0.4082	0.3782		0.4116	0.3865		0.4183	0.3898		0.4147	0.3814
	0.4147	0.3814		0.4183	0.3898		0.4242	0.3919		0.4203	0.3833
7A1	0.4183	0.3898	7A2	0.4221	0.3984	7A3	0.4281	0.4006	7A4	0.4242	0.3919
781	0.4242	0.3919	/AZ	0.4281	0.4006	7 / //3	0.4342	0.4028	7.44	0.4300	0.3939
	0.4203	0.3833		0.4242	0.3919		0.4300	0.3939		0.4259	0.3853

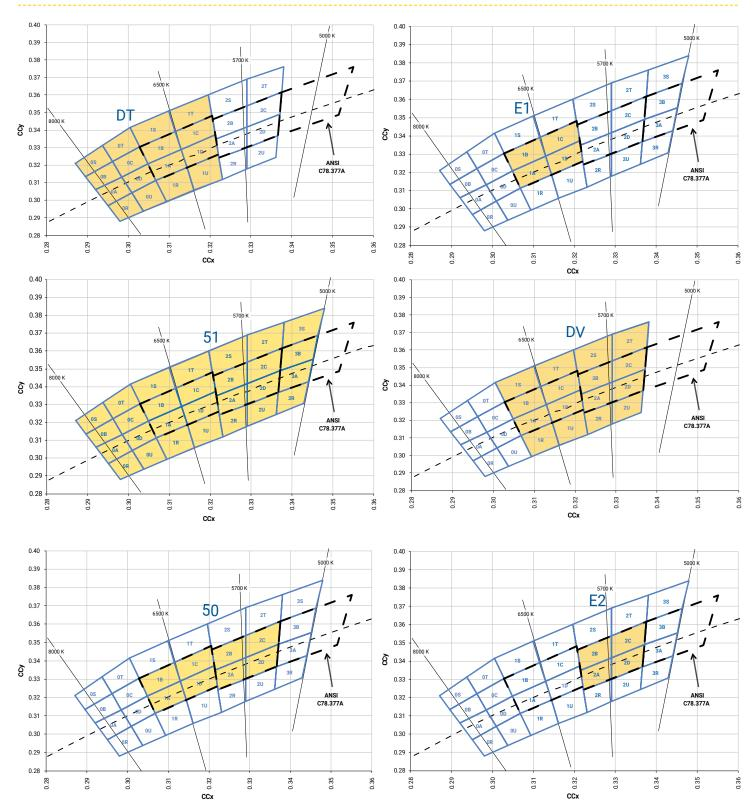


PERFORMANCE GROUPS - CHROMATICITY (CONTINUED)

Region	х	у									
	0.4221	0.3984		0.4259	0.4073		0.4322	0.4096		0.4281	0.4006
7B1	0.4259	0.4073	7B2	0.4299	0.4165	7B3	0.4364	0.4188	7B4	0.4322	0.4096
751	0.4322	0.4096	762	0.4364	0.4188	763	0.4430	0.4212	764	0.4385	0.4119
	0.4281	0.4006		0.4322	0.4096		0.4385	0.4119		0.4342	0.4028
	0.4342	0.4028		0.4385	0.4119		0.4449	0.4141		0.4403	0.4049
7C1	0.4385	0.4119	7C2	0.4430	0.4212	7C3	0.4496	0.4236	7C4	0.4449	0.4141
701	0.4449	0.4141	762	0.4496	0.4236	703	0.4562	0.4260	704	0.4513	0.4164
	0.4403	0.4049		0.4449	0.4141		0.4513	0.4164		0.4465	0.4071
	0.4259	0.3853		0.4300	0.3939		0.4359	0.3960		0.4316	0.3873
7D1	0.4300	0.3939	7D2	0.4342	0.4028	7D3	0.4403	0.4049	7D4	0.4359	0.3960
701	0.4359	0.3960	702	0.4403	0.4049	703	0.4465	0.4071	704	0.4418	0.3981
	0.4316	0.3873		0.4359	0.3960		0.4418	0.3981		0.4373	0.3893
	0.4373	0.3893		0.4418	0.3981	8A3	0.4475	0.3994	8A4	0.4428	0.3906
8A1	0.4418	0.3981	8A2	0.4465	0.4071		0.4523	0.4085		0.4475	0.3994
OAT	0.4475	0.3994	OAZ	0.4523	0.4085		0.4582	0.4099		0.4532	0.4008
	0.4428	0.3906		0.4475	0.3994		0.4532	0.4008		0.4483	0.3919
	0.4465	0.4071		0.4513	0.4164		0.4573	0.4178	8B4	0.4523	0.4085
8B1	0.4513	0.4164	8B2	0.4562	0.4260	8B3	0.4624	0.4274		0.4573	0.4178
ODI	0.4573	0.4178	ODZ	0.4624	0.4274	003	0.4687	0.4289	004	0.4634	0.4193
	0.4523	0.4085		0.4573	0.4178		0.4634	0.4193		0.4582	0.4099
	0.4582	0.4099		0.4634	0.4193		0.4695	0.4207		0.4641	0.4112
8C1	0.4634	0.4193	8C2	0.4687	0.4289	8C3	0.4750	0.4304	8C4	0.4695	0.4207
801	0.4695	0.4207	802	0.4750	0.4304	003	0.4813	0.4319	804	0.4756	0.4221
	0.4641	0.4112		0.4695	0.4207		0.4756	0.4221		0.4700	0.4126
	0.4483	0.3919		0.4532	0.4008		0.4589	0.4021		0.4538	0.3931
8D1	0.4532	0.4008	8D2	0.4582	0.4099	8D3	0.4641	0.4112	8D4	0.4589	0.4021
ODT	0.4589	0.4021	ODZ	0.4641	0.4112	טטט	0.4700	0.4126	004	0.4646	0.4034
	0.4538	0.3931		0.4589	0.4021		0.4646	0.4034		0.4593	0.3944

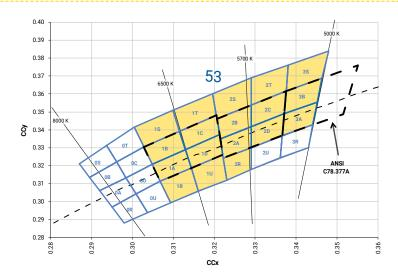
CREE 💠

CREE'S STANDARD COOL WHITE KITS PLOTTED ON ANSI STANDARD CHROMATICITY REGIONS



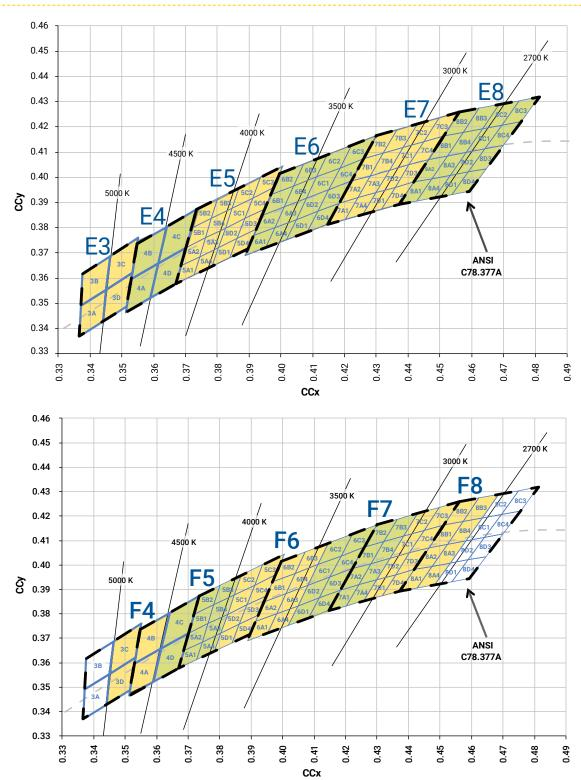


CREE'S STANDARD COOL WHITE KITS PLOTTED ON ANSI STANDARD CHROMATICITY REGIONS - CONTINUED



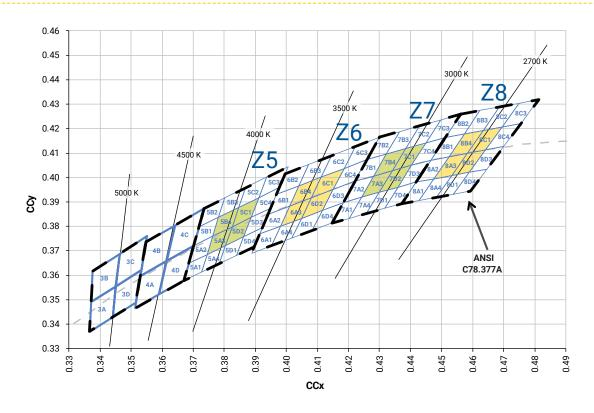


CREE'S STANDARD WARM AND NEUTRAL WHITE KITS PLOTTED ON ANSI STANDARD CHROMATICITY REGIONS





CREE'S STANDARD WARM AND NEUTRAL WHITE KITS PLOTTED ON ANSI STANDARD CHROMATICITY REGIONS - CONTINUED





CREE'S STANDARD CHROMATICITY KITS

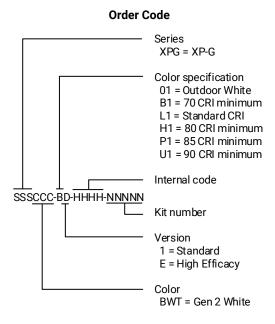
The following table provides the chromaticity bins associated with chromaticity kits.

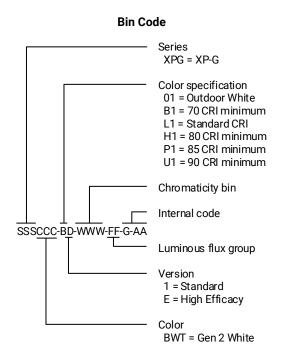
Color	ССТ	Kit	Chromaticity Bins
	7000 K	DT	0A, 0B, 0C, 0D, 0R, 0S, 0T, 0U, 1A, 1B, 1C, 1D, 1R, 1S, 1T, 1U
	6200 K	51	0A, 0B, 0C, 0D, 0R, 0S, 0T, 0U, 1A, 1B, 1C, 1D, 1R, 1S, 1T, 1U, 2A, 2B, 2C, 2D, 2R, 2S, 2T, 2U, 3A, 3B, 3R, 3S
	6000 K	53	1A, 1B, 1C, 1D, 1R, 1S, 1T, 1U, 2A, 2B, 2C, 2D, 2R, 2S, 2T, 3A, 3B, 3S
Cool White	6000 K	50	1A, 1B, 1C, 1D, 2A, 2B, 2C, 2D
	6500 K	E1	1A, 1B, 1C, 1D
	6000 K	DV	1A, 1B, 1C, 1D, 1R, 1S, 1T, 1U, 2A, 2B, 2C, 2D, 2R, 2S, 2T, 2U
	5700 K	E2	2A, 2B, 2C, 2D
	5000 K	E3	3A, 3B, 3C, 3D
	4750 K	F4	3C, 3D, 4A, 4B
Neutral	4500 K	E4	4A, 4B, 4C, 4D
White	4250 K	F5	4C, 4D, 5A1, 5A2, 5A3, 5A4, 5B1, 5B2, 5B3, 5B4
	4000 K	E5	5A1, 5A2, 5A3, 5A4, 5B1, 5B2, 5B3, 5B4, 5C1, 5C2, 5C3, 5C4, 5D1, 5D2, 5D3, 5D4
	4000 K	Z5	5A3, 5B4, 5C1, 5D2
	3750 K	F6	5C1, 5C2, 5C3, 5C4, 5D1, 5D2, 5D3, 5D4, 6A1, 6A2, 6A3, 6A4, 6B1, 6B2, 6B3, 6B4
	3500 K	E6	6A1, 6A2, 6A3, 6A4, 6B1, 6B2, 6B3, 6B4, 6C1, 6C2, 6C3, 6C4, 6D1, 6D2, 6D3, 6D4
	3500 K	Z6	6A3, 6B4, 6C1, 6D2
	3250 K	F7	6C1, 6C2, 6C3, 6C4, 6D1, 6D2, 6D3, 6D4, 7A1, 7A2, 7A3, 7A4, 7B1, 7B2, 7B3, 7B4
Warm White	3000 K	E7	7A1, 7A2, 7A3, 7A4, 7B1, 7B2, 7B3, 7B4, 7C1, 7C2, 7C3, 7C4, 7D1, 7D2, 7D3, 7D4
	3000 K	Z 7	7A3, 7B4, 7C1, 7D2
	2850 K	F8	7C1, 7C2, 7C3, 7C4, 7D1, 7D2, 7D3, 7D4, 8A1, 8A2, 8A3, 8A4, 8B1, 8B2, 8B3, 8B4
	2700 K	E8	8A1, 8A2, 8A3, 8A4, 8B1, 8B2, 8B3, 8B4, 8C1, 8C2, 8C3, 8C4, 8D1, 8D2, 8D3, 8D4
	2700 K	Z8	8A3, 8B4, 8C1, 8D2



BIN AND ORDER CODE FORMATS

XP-G2 bin codes and order codes are configured in the following manner:



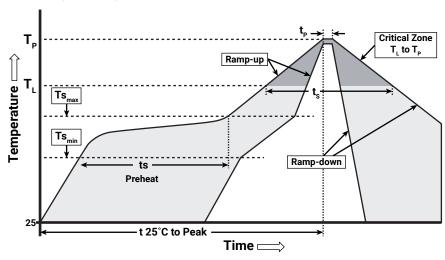




REFLOW SOLDERING CHARACTERISTICS

In testing, Cree has found XLamp XP-G2 LEDs to be compatible with JEDEC J-STD-020C, using the parameters listed below. As a general guideline, Cree recommends that users follow the recommended soldering profile provided by the manufacturer of the solder paste used, and therefore it is the lamp or luminaire manufacturer's responsibility to determine applicable soldering requirements.

Note that this general guideline may not apply to all PCB designs and configurations of reflow soldering equipment.



IPC/JEDEC J-STD-020C

Profile Feature	Lead-Free Solder
Average Ramp-Up Rate $(Ts_{max} to T_p)$	1.2 °C/second
Preheat: Temperature Min (Ts _{min})	120 °C
Preheat: Temperature Max (Ts _{max})	170 °C
Preheat: Time (ts _{min} to ts _{max})	65-150 seconds
Time Maintained Above: Temperature (T _L)	217 °C
Time Maintained Above: Time (t _L)	45-90 seconds
Peak/Classification Temperature (Tp)	235 - 245 °C
Time Within 5 °C of Actual Peak Temperature (tp)	20-40 seconds
Ramp-Down Rate	1 - 6 °C/second
Time 25 °C to Peak Temperature	4 minutes max.

Note: All temperatures refer to topside of the package, measured on the package body surface.



NOTES

Measurements

The luminous flux, radiant power, chromaticity, forward voltage and CRI measurements in this document are binning specifications only and solely represent product measurements as of the date of shipment. These measurements will change over time based on a number of factors that are not within Cree's control and are not intended or provided as operational specifications for the products. Calculated values are provided for informational purposes only and are not intended or provided as specifications.

Pre-Release Qualification Testing

Please read the LED Reliability Overview for details of the qualification process Cree applies to ensure long-term reliability for XLamp LEDs and details of Cree's pre-release qualification testing for XLamp LEDs.

Lumen Maintenance

Cree now uses standardized IES LM-80-08 and TM-21-11 methods for collecting long-term data and extrapolating LED lumen maintenance. For information on the specific LM-80 data sets available for this LED, refer to the public LM-80 results document.

Please read the Long-Term Lumen Maintenance application note for more details on Cree's lumen maintenance testing and forecasting. Please read the Thermal Management application note for details on how thermal design, ambient temperature, and drive current affect the LED junction temperature.

Moisture Sensitivity

Cree recommends keeping XLamp LEDs in the provided, resealable moisture-barrier packaging (MBP) until immediately prior to soldering. Unopened MBPs that contain XLamp LEDs do not need special storage for moisture sensitivity.

Once the MBP is opened, XLamp XP-G2 LEDs may be stored as MSL 1 per JEDEC J-STD-033, meaning they have unlimited floor life in conditions of \leq 30 °C/85% relative humidity (RH). Regardless of the storage condition, Cree recommends sealing any unsoldered LEDs in the original MBP.

RoHS Compliance

The levels of RoHS restricted materials in this product are below the maximum concentration values (also referred to as the threshold limits) permitted for such substances, or are used in an exempted application, in accordance with EU Directive 2011/65/EC (RoHS2), as implemented January 2, 2013. RoHS Declarations for this product can be obtained from your Cree representative or from the Product Ecology section of the Cree website.

REACh Compliance

REACh substances of very high concern (SVHCs) information is available for this product. Since the European Chemical Agency (ECHA) has published notice of their intent to frequently revise the SVHC listing for the foreseeable future, please contact a Cree representative to insure you get the most up-to-date REACh Declaration. REACh banned substance information (REACh Article 67) is also available upon request.



NOTES - CONTINUED

UL® Recognized Component

This product meets the requirements to be considered a UL Recognized Component with Level 4 enclosure consideration. The LED package or a portion thereof has been investigated as a fire and electrical enclosure per ANSI/UL 8750.

Vision Advisory

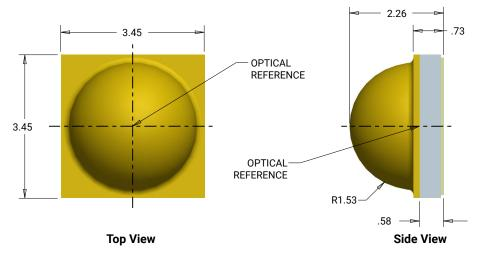
WARNING: Do not look at an exposed lamp in operation. Eye injury can result. For more information about LEDs and eye safety, please refer to the LED Eye Safety application note.

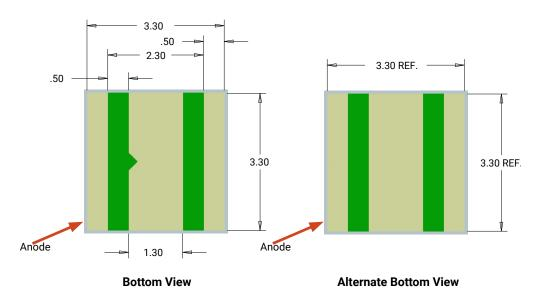


MECHANICAL DIMENSIONS ($T_A = 25$ °C)

Thermal vias, if present, are not shown on these drawings.

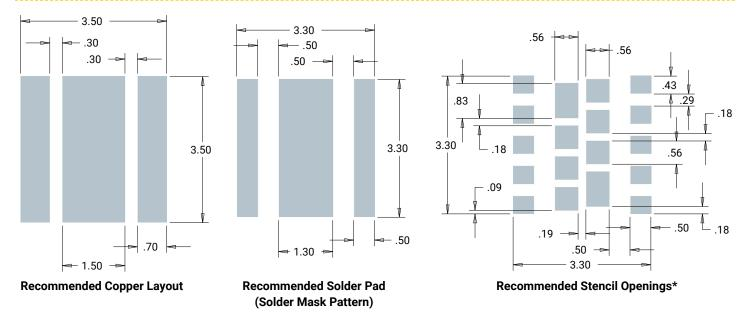
All measurements are ±.13 mm unless otherwise indicated.







MECHANICAL DIMENSIONS ($T_A = 25 \, ^{\circ}\text{C}$) - CONTINUED

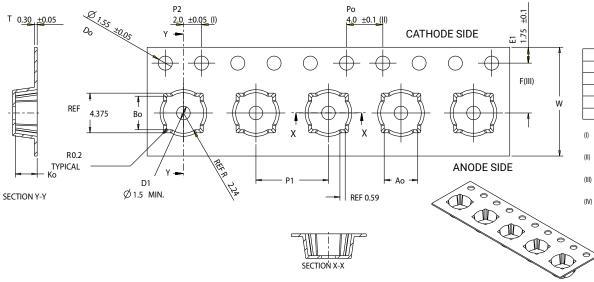


- Cree recommends using thermal pad kickouts to maximize component thermal performance.
- Cree recommends using white solder mask material to minimize system optical loss.
- * This stencil has been tested and optimized for the avoidance of voiding when using ALPHA® LUMET® P30 Maxrel solder paste. For other solder pastes, a "window pane" design for the thermal pad stencil may result in a lower voiding percentage. Contact your local Cree Field Applications Engineer for consultation regarding your specific application.

CREE 💠

TAPE AND REEL

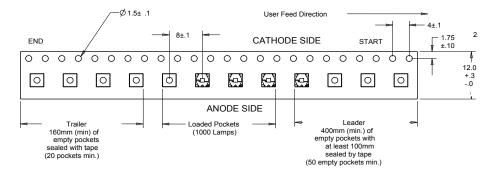
All Cree carrier tapes conform to EIA-481D, Automated Component Handling Systems Standard.

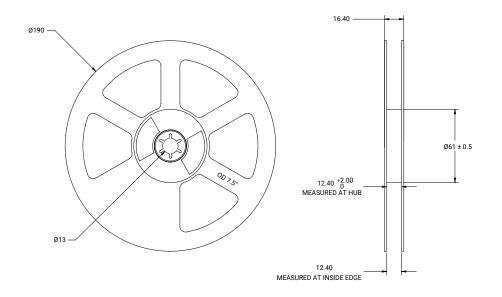


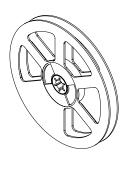
All dimensions in mm.

Ao	3.70	+/- 0.1
Во	3.70	+/- 0.1
Ко	2.40	+0.0/-0.1
F	5.50	+/- 0.05
P 1	8.00	+/- 0.1
W	12.00	+0.3/-0.1

- Measured from centerline of sprocket hole to centerline of pocket.
- Cumulative tolerance of 10 sprocket holes is ± 0.20 .
- (III) Measured from centerline of sprocket hole to centerline of pocket.
- (IV) Other material available.







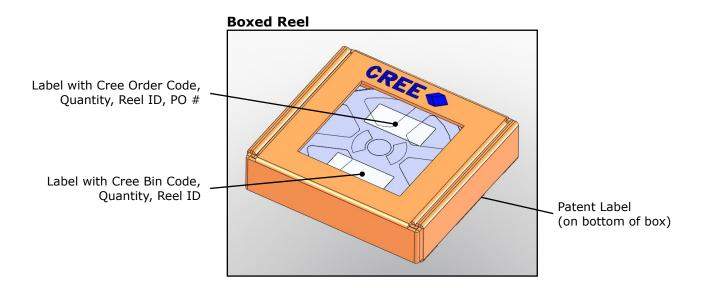


PACKAGING

Unpackaged Reel

Label with Cree Bin Code, Quantity, Reel ID

Packaged Reel Label with Cree Order Code, Quantity, Reel ID, PO # Label with Cree Bin Code, Quantity, Reel ID



Mouser Electronics

Authorized Distributor

Click to View Pricing, Inventory, Delivery & Lifecycle Information:

Cree, Inc.:

```
XPGBWT-01-0000-00GD3 XPGBWT-01-0000-00HE4 XPGBWT-01-R250-00EC1 XPGBWT-H1-R250-00BF8
XPGBWT-H1-R250-00BZ8 XPGBWT-H1-R250-00CE8 XPGBWT-H1-R250-00DF6 XPGBWT-L1-0000-00F51
XPGBWT-L1-R250-00DZ5 XPGBWT-L1-R250-00FE3 XPGBWT-01-0000-00ED5 XPGBWT-01-R250-00GE4
XPGBWT-H1-0000-00EF6 XPGBWT-H1-R250-00CZ6 XPGBWT-L1-R250-00EZ5 XPGBWT-L1-R250-00FE1
XPGBWT-01-0000-00FC1 XPGBWT-01-0000-00FD1 XPGBWT-01-0000-00FE6 XPGBWT-01-0000-00FF5 XPGBWT-
01-0000-00HD1 XPGBWT-01-R250-00FD3 XPGBWT-H1-0000-00DE5 XPGBWT-H1-R250-00EF6 XPGBWT-L1-
0000-00FE4 XPGBWT-L1-0000-00HE1 XPGBWT-L1-R250-00FF5 XPGBWT-L1-R250-00CZ7 XPGBWT-01-0000-
00FC5 XPGBWT-01-0000-00GD2 XPGBWT-01-0000-00HE3 XPGBWT-01-R250-00GD1 XPGBWT-H1-0000-00DE7
XPGBWT-H1-0000-00EE5 XPGBWT-H1-R250-00CF8 XPGBWT-L1-0000-00CF8 XPGBWT-L1-R250-00DF5
XPGBWT-L1-R250-00DZ6 XPGBWT-L1-R250-00DZ7 XPGBWT-01-0000-00DC5 XPGBWT-01-0000-00DC6
XPGBWT-01-0000-00DD5 XPGBWT-01-0000-00DF6 XPGBWT-01-0000-00EC1 XPGBWT-01-0000-00EC2
XPGBWT-01-0000-00EC3 XPGBWT-01-0000-00EC4 XPGBWT-01-0000-00EC5 XPGBWT-01-0000-00EC6
XPGBWT-01-0000-00ED1 XPGBWT-01-0000-00ED2 XPGBWT-01-0000-00ED3 XPGBWT-01-0000-00ED4
XPGBWT-01-0000-00EE3 XPGBWT-01-0000-00EE4 XPGBWT-01-0000-00EE6 XPGBWT-01-0000-00EF4 XPGBWT-
01-0000-00EF5 XPGBWT-01-0000-00EF6 XPGBWT-01-0000-00FC2 XPGBWT-01-0000-00FC3 XPGBWT-01-0000-
00FC4 XPGBWT-01-0000-00FC6 XPGBWT-01-0000-00FD2 XPGBWT-01-0000-00FD3 XPGBWT-01-0000-00FD4
XPGBWT-01-0000-00FD5 XPGBWT-01-0000-00FE3 XPGBWT-01-0000-00FE4 XPGBWT-01-0000-00FE5 XPGBWT-
01-0000-00FF4 XPGBWT-01-0000-00FF6 XPGBWT-01-0000-00GC1 XPGBWT-01-0000-00GC2 XPGBWT-01-0000-
00GC4 XPGBWT-01-0000-00GC5 XPGBWT-01-0000-00GD1 XPGBWT-01-0000-00GD4 XPGBWT-01-0000-00GE3
XPGBWT-01-0000-00GE4 XPGBWT-01-0000-00GE5 XPGBWT-01-0000-00GF4 XPGBWT-01-0000-00GF5
XPGBWT-01-0000-00HC1 XPGBWT-01-0000-00HC2 XPGBWT-01-0000-00HF4 XPGBWT-01-R250-00DC5
XPGBWT-01-R250-00DC6 XPGBWT-01-R250-00DD5 XPGBWT-01-R250-00DE6 XPGBWT-01-R250-00DF6
XPGBWT-01-R250-00EC2 XPGBWT-01-R250-00EC3 XPGBWT-01-R250-00EC4 XPGBWT-01-R250-00EC5
XPGBWT-01-R250-00EC6 XPGBWT-01-R250-00ED1 XPGBWT-01-R250-00ED2 XPGBWT-01-R250-00ED3
XPGBWT-01-R250-00ED4
```