### INDUCTORS

⊗TDK

### Inductors for power circuits Wound ferrite VLCF series



# VLCF4028-2 type

### FEATURES

O Magnetic shield type wound inductor for power circuits.

O Low-profile product.

O Magnetic shield construction with ferrite core.

○ Operating temperature range: -40 to +105°C (including self-temperature rise)

### APPLICATION

Power source inductor for mobile devices such as HDDs, DVCs, and DSCs
 LCDs, other DC to DC converters

### PART NUMBER CONSTRUCTION

VLCF	4028	T  -	- 1R2	Ν	2R7	-	2
Series name	L×W×H dimensions 4.0×4.0×2.8 mm	Packaging style	Inductance (μH)	Inductance tolerance	Rated current (A)		Internal code

### CHARACTERISTICS SPECIFICATION TABLE

L		Measuring frequency	DC resistance		Rated curre	ent*	Part No.
					Isat	Itemp	
(µH)	Tolerance	(kHz)	<b>(</b> Ω <b>)max.</b>	<b>(</b> Ω <b>)typ.</b>	(A)max.	(A)typ.	
1.2	±30%	100	0.032	0.027	2.71	3.11	VLCF4028T-1R2N2R7-2
1.6	±30%	100	0.038	0.032	2.31	2.85	VLCF4028T-1R6N2R3-2
2.2	±30%	100	0.043	0.037	1.94	2.63	VLCF4028T-2R2N1R9-2
2.7	±30%	100	0.049	0.043	1.89	2.46	VLCF4028T-2R7N1R8-2
4.7	±30%	100	0.062	0.054	1.57	2.18	VLCF4028T-4R7N1R5-2
6.8	±30%	100	0.1	0.09	1.36	1.69	VLCF4028T-6R8N1R3-2
10	±20%	100	0.14	0.12	1.06	1.45	VLCF4028T-100M1R0-2
15	±20%	100	0.17	0.15	0.88	1.05	VLCF4028T-150MR88-2
22	±20%	100	0.24	0.21	0.72	0.9	VLCF4028T-220MR72-2
33	±20%	100	0.35	0.3	0.61	0.74	VLCF4028T-330MR61-2
47	±20%	100	0.49	0.42	0.48	0.68	VLCF4028T-470MR48-2
100	±20%	100	1	0.87	0.33	0.55	VLCF4028T-101MR33-2
470	±20%	100	4.58	3.98	0.14	0.25	VLCF4028T-471MR14-2

\* Rated current: smaller value of either lsat or Itemp.

Isat: When based on the inductance change rate (30% below the initial value)

Itemp: When based on the temperature increase (temperature increase of 40°C by self heating)

#### Measurement equipment

Measurement item	Product No.	Manufacturer
L	4194A	Keysight Technologies
DC resistance	VP-2941A	Panasonic
Rated current Isat	4285A+42841A+42842C	Keysight Technologies

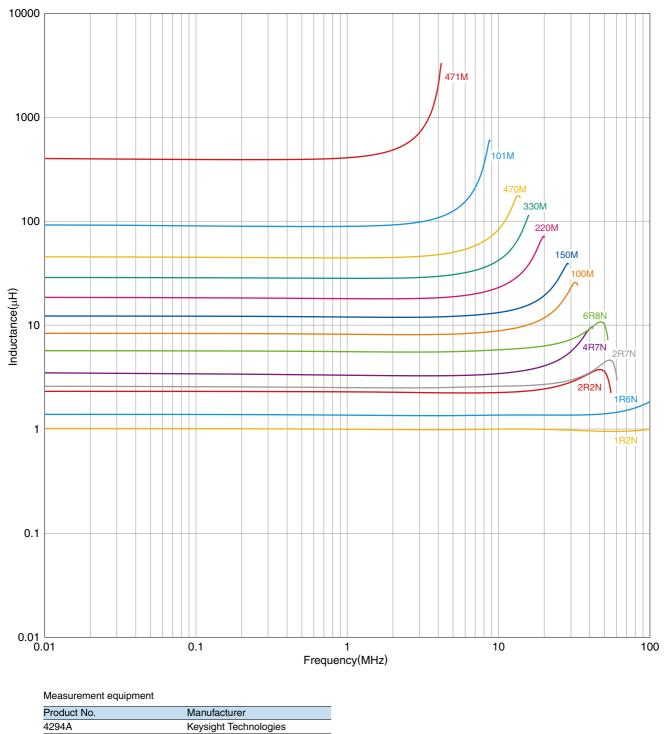
\* Equivalent measurement equipment may be used.



A Please be sure to request delivery specifications that provide further details on the features and specifications of the products for proper and safe use. (1/5) Please note that the contents may change without any prior notice due to reasons such as upgrading.

# VLCF4028-2 type

### L FREQUENCY CHARACTERISTICS

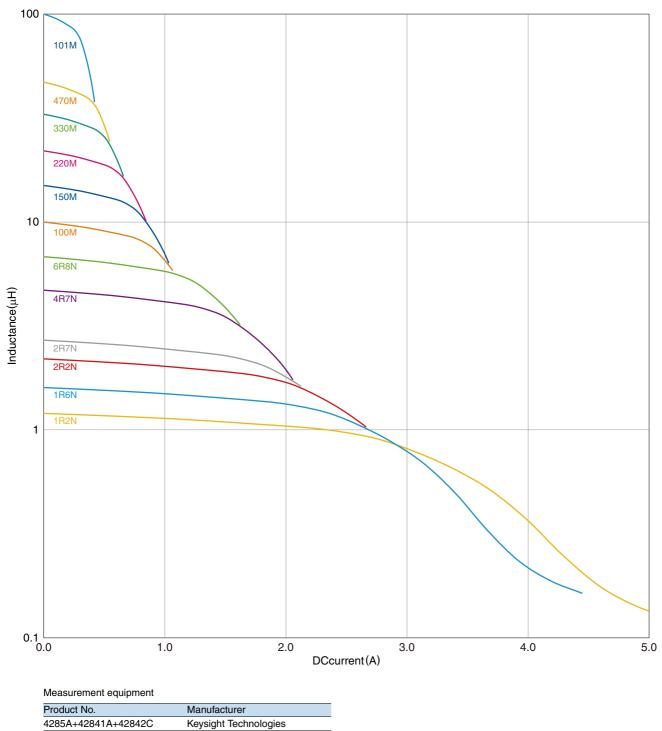


\* Equivalent measurement equipment may be used.

A Please be sure to request delivery specifications that provide further details on the features and specifications of the products for proper and safe use. (2/5) Please note that the contents may change without any prior notice due to reasons such as upgrading.

# VLCF4028-2 type

### **INDUCTANCE VS. DC BIAS CHARACTERISTICS**

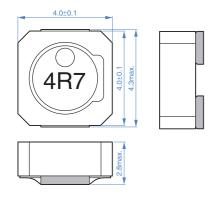


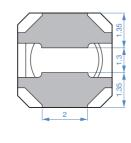
\* Equivalent measurement equipment may be used.

A Please be sure to request delivery specifications that provide further details on the features and specifications of the products for proper and safe use. Please note that the contents may change without any prior notice due to reasons such as upgrading. (3/5)

# VLCF4028-2 type

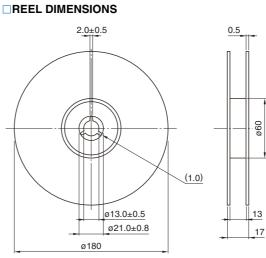
### SHAPE & DIMENSIONS





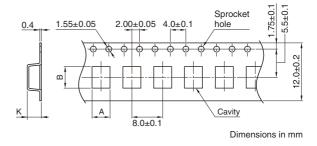
Dimensions in mm

### PACKAGING STYLE



Dimensions in mm

#### TAPE DIMENSIONS



Туре	Α	В	K
VLCF4028-2	4.4	4.4	3

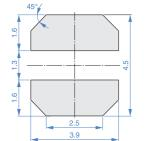
#### **PACKAGE QUANTITY**

Package quantity	500 pcs/reel

### **TEMPERATURE RANGE, INDIVIDUAL WEIGHT**

	Operating temperature range*	Storage temperature range**	Individual weight	
	-40 to 105 °C -40 to 105 °C 159 mg			
*	Operating temperature range includes self-temperature rise.			

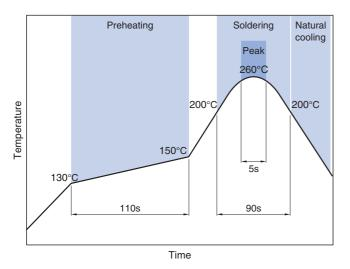
\*\* The storage temperature range is for after the assembly.



Dimensions in mm

RECOMMENDED LAND PATTERN

### RECOMMENDED REFLOW PROFILE



A Please be sure to request delivery specifications that provide further details on the features and specifications of the products for proper and safe use. (4/5) Please note that the contents may change without any prior notice due to reasons such as upgrading.

20180831

## **REMINDERS FOR USING THESE PRODUCTS**

Before using these products, be sure to request the delivery specifications.

## SAFETY REMINDERS

Please pay sufficient attention to the warnings for safe designing when using this products.

<ul> <li>The storage period is less than 6 months. Be sure to follow the stor less).</li> <li>If the storage period elapses, the soldering of the terminal electrod</li> </ul>				
O Do not use or store in locations where there are conditions such as				
O Before soldering, be sure to preheat components.				
	e difference between the solder temperature and chip temperature			
<ul> <li>Soldering corrections after mounting should be within the range of If overheated, a short circuit, performance deterioration, or lifespan</li> </ul>	-			
	When embedding a printed circuit board where a chip is mounted to a set, be sure that residual stress is not given to the chip due to the overall distortion of the printed circuit board and partial distortion such as at screw tightening portions.			
<ul> <li>Self heating (temperature increase) occurs when the power is tur design.</li> </ul>	ned ON, so the tolerance should be sufficient for the set thermal			
<ul> <li>Carefully lay out the coil for the circuit board design of the non-mag A malfunction may occur due to magnetic interference.</li> </ul>	netic shield type.			
$\bigcirc$ Use a wrist band to discharge static electricity in your body through	the grounding wire.			
$\bigcirc$ Do not expose the products to magnets or magnetic fields.				
$\bigcirc$ Do not use for a purpose outside of the contents regulated in the de	elivery specifications.			
ment, industrial robots) under a normal operation and use condition The products are not designed or warranted to meet the requirement ity require a more stringent level of safety or reliability, or whose fait person or property.	nent, personal equipment, office equipment, measurement equip-			
<ul> <li>(1) Aerospace/aviation equipment</li> <li>(2) Transportation equipment (cars, electric trains, ships, etc.)</li> <li>(3) Medical equipment</li> <li>(4) Power-generation control equipment</li> <li>(5) Atomic energy-related equipment</li> <li>(6) Seabed equipment</li> <li>(7) Transportation control equipment</li> <li>When designing your equipment even for general-purpose application tection circuit/device or providing backup circuits in your equipment.</li> </ul>	<ul> <li>(8) Public information-processing equipment</li> <li>(9) Military equipment</li> <li>(10) Electric heating apparatus, burning equipment</li> <li>(11) Disaster prevention/crime prevention equipment</li> <li>(12) Safety equipment</li> <li>(13) Other applications that are not considered general-purpose applications</li> <li>applications</li> </ul>			

## **Mouser Electronics**

Authorized Distributor

Click to View Pricing, Inventory, Delivery & Lifecycle Information:

### TDK:

 VLCF4028T-101MR33-2
 VLCF4028T-471MR14-2
 VLCF4028T-1R2N2R7-2
 VLCF4028T-1R6N2R3-2
 VLCF4028T 

 2R2N1R9-2
 VLCF4028T-2R7N1R8-2
 VLCF4028T-4R7N1R5-2
 VLCF4028T-6R8N1R3-2
 VLCF4028T-100M1R0-2

 VLCF4028T-150MR88-2
 VLCF4028T-220MR72-2
 VLCF4028T-330MR61-2
 VLCF4028T-470MR48-2