Electronics

OPB900 through OPB913 Series (L, W_Z)

Features:

- 0.375" (9.5 mm) wide gap
- Choice of logical output configurations
- Choice of opaque or IR transmissive housing material
- · Choice of PCBoard or 26 AWG, UL rated wire
- Data rates to 250 kBaud



Description:

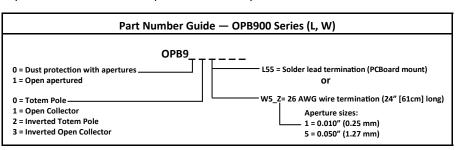
The **OPB900** - **OPB913** series of Photologic® Integrated Circuit Switches provide optimum flexibility for the design engineer. Building from a standard housing with a 0.375" (9.5mm) wide slot, a user can specify the type and polarity of the TTL output and the type of shell material.

Electrical output can be specified as either TTL Totem Pole (buffered) or TTL Open Collector, either of which can be supplied with an inverted output polarity.

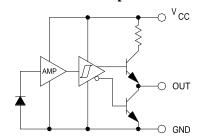
All versions have the added stability of hysteresis built into the amplification circuitry.

Applications:

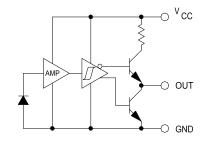
- Mechanical switch replacement
- Speed indication (tachometer)
- Mechanical limit indication
- Edge sensing
- Object sensing



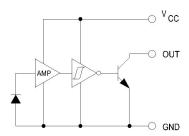
Totem-Pole-Output



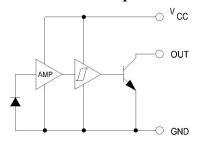
Inverted Totem-Pole



Open-Collector-Output



Inverted Open Collector





General Note

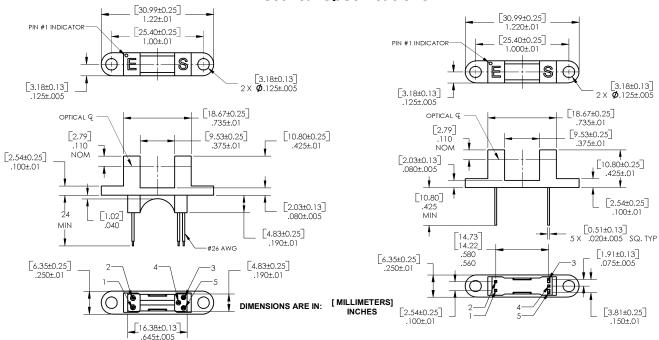
© TT electronics plo

TT Electronics reserves the right to make changes in product specification without notice or liability. All information is subject to TT Electronics' own data and is considered accurate at time of going to print.



OPB900 through OPB913 Series (L, W_Z)

Electrical Specifications



	Color-Pin#	Description	Color-Pin #	Description	Color-Pin #	Description	Color-Pin #	Description	Color-Pin #	Description
ĺ	Red-1	Anode	Black-2	Cathode	White-3	V _{cc}	Blue-4	Output	Green-5	Ground

Absolute Maximum Ratings (T_A = -40°C to + 70° Unless otherwise noted)

Storage Temperature	-40° C to +85° C
Operating Temperature	-40° C to +70° C
Lead Soldering Temperature (1/16" (1.6 mm) from case for 5 seconds with soldering iron) ⁽¹⁾	260° C

Input Infrared LED

DC Forward Diode (LED) Current	40 mA
DC Reverse Diode (LED) Voltage	2 V
Input Diode Power Dissipation ⁽¹⁾	100 mW

Output Photologic®

Supply Voltage, V _{CC} (not to exceed 3 seconds)	10V
Voltage at Output Lead (Open Collector Output version)	35 V
Output Photologic® Power Dissipation ⁽²⁾	200 mW
Total Device Power Dissipation ⁽³⁾	300 mW

Notes:

- (1) Derate linearly 2.22 mW/°C above 25°C
- (2) Derate linearly 4.44 mW/°C above 25°C
- (3) Derate linearly 6.66 mW/°C above 25°C
- (4) RMA flux is recommended. Duration can be extended to 10 seconds maximum when flow soldering.
- (5) Methanol or isopropanol are recommended as cleaning agents. The plastic housing is soluble in chlorinated hydrocarbons and keytones.



OPB900 through OPB913 Series (L, W_Z)

Electrical Characteristics (T_A = -40°C to + 70° Unless otherwise noted)

SYMBOL	PARAMETER	MIN	TYP	MAX	UNITS	TEST CONDITIONS	
Input Diode (See OP240B for more information — for reference only)							
V _F	Forward Voltage	-	-	1.7	V	I _F = 20 mA, T _A = 25° C	
I _R	Reverse Current	-	-	100	μΑ	V _R = 2 V, T _A = 25° C	
Output Photologic® Sensor (See OPL560 for more information — for reference only)							
V _{cc}	Operating D.C. Supply Voltage	4.75	-	5.25	V		
I _{CCL}	Low Level Supply Current: Buffered Totem-Pole Output Buffered Open-Collector Output	-	-	15	mA	$V_{CC} = 5.25 \text{ V, } I_F = 0 \text{ mA}^{(1)}$	
	Inverted Totem-Pole Output Inverted Open-Collector Output	-	-	15	mA	V _{CC} = 5.25 V, I _F = 20 mA ⁽¹⁾	
I _{ссн}	High Level Supply Current: Buffered Totem-Pole Output Buffered Open-Collector Output	-	-	15	mA	$V_{CC} = 5.25 \text{ V}, I_F = 20 \text{ mA}^{(1)}$	
	Inverted Totem-Pole Output Inverted Open-Collector Output	-	-	15	mA	V _{CC} = 5.25 V, I _F = 0 mA ⁽¹⁾	
V _{oL}	Low Level Supply Current: Buffered Totem-Pole Output Buffered Open-Collector Output	-	-	0.4	V	$V_{CC} = 4.75 \text{ V, } I_{OL} = 12.8 \text{ mA, } I_F = 0 \text{ mA}^{(1)}$	
	Inverted Totem-Pole Output Inverted Open-Collector Output	-	-	0.4	V	$V_{CC} = 4.75 \text{ V, } I_{OL} = 12.8 \text{ mA , } I_F = 20 \text{ mA}^{(1)}$	
V_{OH}	High Level Output Voltage: Buffered Totem-Pole Output	2.4	-	1	V	V_{CC} = 4.75 V, I_{OH} = -800 μ A, I_F = 20 $mA^{(1)}$	
	Inverted Totem-Pole Output	2.4	-	-	V	$V_{CC} = 4.75 \text{ V}, I_{OH} = -800 \mu\text{A}, I_F = 0 \text{mA}^{(1)}$	
I _{OH}	High Level Output Current: Buffered Open-Collector Output	-	-	100	μА	V _{CC} = 4.75 V, V _{OH} = 30 V, T _A = 25° C	
-011	Inverted Open-Collector Output	-	-	100	μА	V _{CC} = 4.75 V, V _{OH} = 30 V, T _A = 25° C	
I _F (+)	LED Positive-Going Threshold Current	-	-	20	mA	V _{CC} = 5 V, T _A = 25° C	
I _F (+)/I _F (-)	Hysteresis	-	2	-	-	V _{CC} = 5 V	
	Short Circuit Output Current: Buffered Totem-Pole Output	-30	-	-100	mA	V _{CC} = 5.25 V, I _F = 20 mA Output = GND	

-30

70

5

-100

ns

Notes

 I_{os}

 t_r , t_f

 t_{PLH} , t_{PHL}

(1) Normal application would be with light source blocked, simulated by $I_F = 0$ mA.

Inverted Totem-Pole Output

Output Rise Time, Output Fall Time

Propagation Delay Low-High and High-Low

 $V_{CC} = 5.25 \text{ V, } I_F = 0 \text{ mA}$

 V_{CC} = 5 V, T_A = 25° C

R_L = 8 TTL Loads (Totem-Pole)

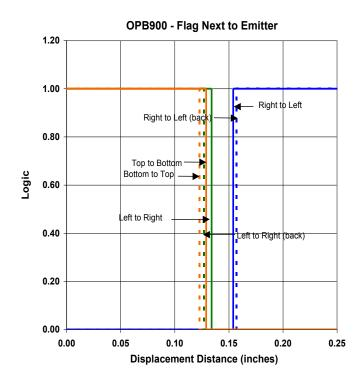
 $R_L = 360 \Omega$ (Open-Collector)

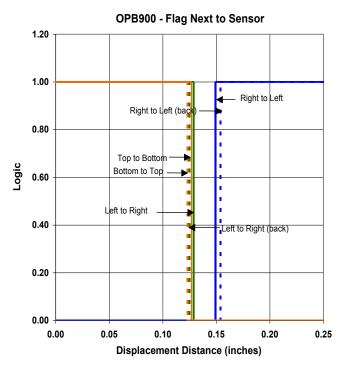
Output = GND

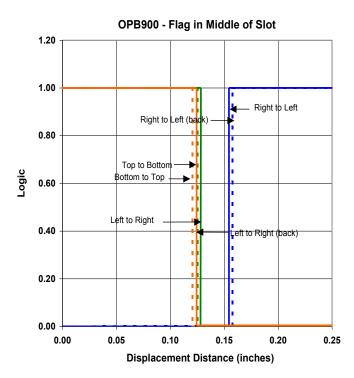
 $I_F = 0$ or 20 mA

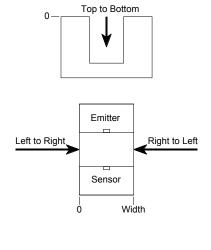


OPB900 through OPB913 Series (L, W_Z)











OPB900 through OPB913 Series (L, W_Z)

Issue	Change Description	Approval	Date
Α	Initial Release. Formatted for new template. Added W51Z device. Changed wording in Description section on page 1. Changed Ordering Information table on page 1.	Mark Miller	06/26/06
A.1	Changed block diagrams	Steve Coble	09/14/06
A.2	Fixed Aperture size form 0.060" to 0.050" on page 1	Bob Procsal	09/28/06
В	Update datasheet template and add "or" to the part number guide between L55 and W5_Z	Tom Osborne	1/7/16

Mouser Electronics

Authorized Distributor

Click to View Pricing, Inventory, Delivery & Lifecycle Information:

TT Electronics:

 OPB910W55
 OPB900W55
 OPB900W55Z
 OPB901W55Z
 OPB902W55Z
 OPB903W55Z
 OPB910W55Z

 OPB911W55Z
 OPB913W55Z
 OPB913W55Z
 OPB900W51Z
 OPB901L55
 OPB902L55
 OPB903L55
 OPB910L55

 OPB912L55
 OPB913L55
 OPB911L55
 OPB900L55
 OPB900L55