KW Supercapacitors Coin cells









Description

Eaton supercapacitors are unique, ultrahigh capacitance devices utilizing electrochemical double layer capacitor (EDLC) construction combined with new, high performance materials. This combination of advanced technologies allows Eaton to offer a wide variety of capacitor solutions tailored to specific applications that range from a few microamps for several days to several milliamps formilliseconds.

Features and benefits

- · High specific capacitance
- · Low leakage current
- · Long cycle life
- · Eco-friendly
- Broad operating range, full specification -40 °C to +85 °C

Applications

- · Electric utilitymeters
- · Motor control units
- Solar inverters
- · Real-Time Clock (RTC) backup
- Programmable Logic Controllers (PLCs)
- · Irrigation and water control systems



Specifications

Capacitance	0.1 F to 1.0 F
Working voltage	5.5 V
Surge voltage	6.3 V
Capacitance tolerance	-20% to +80% (+20 °C)
Operating temperature range	-40 °C to +85 °C

Standard Product

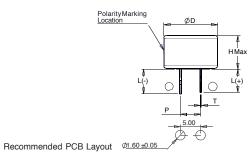
Capacitance (F)	Part number	Lead length	Max. initial DC ESR (Ω) (Equivalent Series Resistance) measured @ 1kHz	Typical mass (g)
0.1	KW-5R5C104-R	Standard	50	3.7
0.1	KW-5R5C104H-R	Short	50	3.7
0.22	KW-5R5C224-R	Standard	50	3.7
0.22	KW-5R5C224H-R	Short	50	3.7
0.33	KW-5R5C334-R	Standard	50	3.7
0.33	KW-5R5C334H-R	Short	50	3.7
0.68	KW-5R5C684-R	Standard	30	10.2
0.68	KW-5R5C684H-R	Short	30	10.2
1.0	KW-5R5C105-R	Standard	30	10.4
1.0	KW-5R5C105H-R	Short	30	10.4

Performance

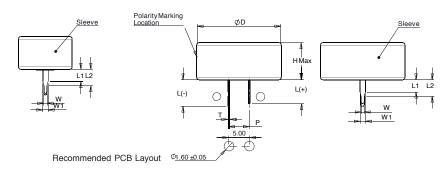
Parameter	Capacitance Change (% of initial value)	ESR (% of max. initial value)
Life — +85 °C @ 5.5 Vdc, 2000 hours	≤ 30%	≤ 200%
Storage Life — -40 °C to +85 °C, 2000 hours	≤ 30%	≤ 200%

Dimensions (mm)

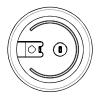
KW-5R5C104/224/334-R



KW-5R5C684/105-R







Part Number	ØD Max	H Max	L(-) ±0.2	L(+) ±0.2	P ±0.3	T ±0.1	L1 ±0.1	L2 ±0.1	W ±0.06	W1 ±0.06
KW-5R5C104-R			6.1	5.7			3.0	4.0		
KW-5R5C104H-R			3.3	3.3			0.9	1.9		
KW-5R5C224-R	10.5	0.00	6.1	5.7	5.0		3.0 0.9 3.0 0.9	4.0	0.8	1.3
KW-5R5C224H-R	13.5	8.30	3.3	3.3				1.9		
KW-5R5C334-R			6.1	5.7		0.4		4.0		
KW-5R5C334H-R			3.3	3.3		0.4		1.9		
KW-5R5C684-R		0.05	6.5	5.8			3.0	4.0		
KW-5R5C684H-R	21.5		3.3	3.3			0.8	1.8		
KW-5R5C105-R		8.85	6.5	5.8			3.0	4.0		
KW-5R5C105H-R			3.3	3.3			0.8	1.8		

Part numbering system

KW	_	5	R	5	С				H*	-R
Voltage (V)			Configuration	Capacitance (µF)						
R = Decimal		Configuration	Value	Multiplier		D 110 0 11 1				
Family Code 5		5R5	5R5 = 5.5 V			V = Vertical H = Horizontal C=Cylindrical	Example: 474 = 47 x 104 μF or 0.47 F		Short lead length	RoHS Compliant

^{*} If ordering standard lead length, omit "H" from part number.

Packaging information

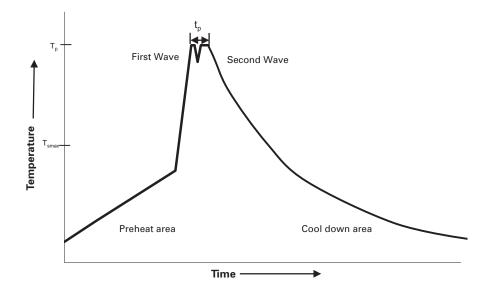
Standard bulk packaging:

- KW-5R5C104/224/334-R-400 units
- KW-5R5C684/105-R—500 units

Part marking

- Manufacturer
- Capacitance (F)
- Max operating voltage (V)
- Polarity

Wave solder profile



Profile Feature	Standard SnPb Solder	Lead (Pb) Free Solder		
Preheat and soak • Temperature max. (T _{smax})	100 °C	100 °C		
Time max.	60 seconds	60 seconds		
Δ preheat to max Temperature	160 °C max.	160 °C max.		
Peak temperature (Tp)*	235 °C − 260 °C	250 °C − 260 °C		
Time at peak temperature (t _p)	10 seconds max 5 seconds max each wave	10 seconds max 5 seconds max each wave		
Ramp-down rate	~ 2 K/s min ~3.5 K/s typ ~5 K/s max	~ 2 K/s min ~3.5 K/s typ ~5 K/s max		
Time 25 °C to 25 °C	4 minutes	4 minutes		

Manual solder

Do not touch the supercapacitor's external sleeve with the soldering rod or the sleeve will melt or crack. The recommended temperature of the soldering rod tip is less than 260 °C (maximum: 350 °C) and the soldering duration should be less than 5 seconds. Minimize the time that the soldering iron is in direct contact with the terminals of the supercapacitor as excessive heating of the leads may lead to higher equivalent series resistance (ESR).

Reflow soldering

Do not use reflow soldering using infrared or convection oven heating methods.

Cleaning/Washing

Avoid cleaning of circuit boards, however if the circuit board must be cleaned use static or ultrasonic immersion in a standard circuit board cleaning fluid for no more than 5 minutes and a maximum temperature of +60 °C. Afterwards thoroughly rinse and dry the circuit boards. In general, treat supercapacitors in the same manner you would an aluminum electrolytic capacitor.

Life Support Policy: Eaton does not authorize the use of any of its products for use in life support devices or systems without the express written approval of an officer of the Company. Life support systems are devices which support or sustain life, and whose failure to perform, when properly used in accordance with instructions for use provided in the labeling, can be reasonably expected to result in significant injury to the user.

Eaton reserves the right, without notice, to change design or construction of any products and to discontinue or limit distribution of any products. Eaton also reserves the right to change or update, without notice, any technical information contained in this bulletin.

Eaton Electronics Division 1000 Eaton Boulevard Cleveland, OH 44122 United States

www.eaton.com/electronics





Mouser Electronics

Authorized Distributor

Click to View Pricing, Inventory, Delivery & Lifecycle Information:

Eaton:

KW-5R5C104-R KW-5R5C105-R KW-5R5C224-R KW-5R5C334-R KW-5R5C684-R