


807 Series Fuse











Agency Approvals

Agency Agency File Number		Ampere Range		
c FU °us	E67006	0.80A - 6.3A		
	SU05024-10005 SU05024-10004 SU05024-10006	0.8A 1-2.5A 3.15-6.3A		
PS E	NBK121217-JP1021A NBK121217-JP1021B NBK121217-JP1021C	1A-2.5A 3.15A-5A 6.3A		

Electrical Characteristics for Series

% of Ampere Rating	Opening Time	
125%	3600 secs., Minimum	
200%	120 secs., Maximum	
1000%	100 milliseconds Minimum 1 secs., Maximum	

Description

The 807 Series is a time-lag type subminiature fuse designed for overcurrent protection.

Features

- Lead-free, Halogen-free and RoHS compliant
- Reduced PCB space requirements
- Direct solderable or plug-in versions
- · Low internal resistance
- · Shock safe casing
- Vibration resistant
- Excellent surge tolerance due to high i2t values

Applications

- Battery Charger
- Power Supplies
- Consumer Electronics
- Industrial Controllers

Additional Information







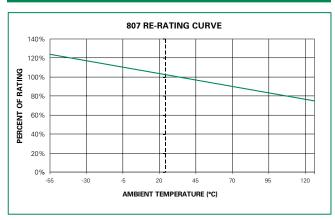
Electrical Characteristic Specifications by Item

		Voltage	Interrupting	Nominal Cold	Voltage Drop	Power	Melting	3 3 3 1 1 1 1 1 1 1 1 1 1 1 1 1 1 1 1 1		
Amp Code	Amp Rating	Rating (V)	Rating	Resistance (Ohms)	1.0×I _N max [mV]	Dissipation 1.25×I _N max [mW]	Integral 10×I _N max [A²s]	c 91 2 us		PSE
0800	0.80A	300V		0.1887	218	332	12.480	×	×	
1100	1.00A	300V		0.1166	171	324	20.000	х	х	×
1125	1.25A	300V		0.0816	151	352	30.00	X	х	×
1160	1.60A	300V		0.0569	135	464	51.00	×	x	×
1200	2.00A	300V	100A	0.0458	183	486	88.00	х	х	X
1250	2.50A	300V	@300VAC	0.0349	118	675	137.50	х	х	×
1315	3.15A	300V		0.0228	163	818	212.94	х	х	×
1400	4.00A	300V		0.0174	128	945	368.00	×	×	×
1500	5.00A	300V		0.0138	98	1091	748.00	×	х	×
1630	6.30A	300V		0.0100	78	1125	1099.00	×	x	X

^{1.} Resistance is measured at 10% of rated current, 25°C.



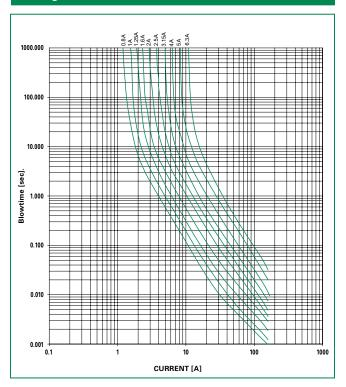
Temperature De-rating Curve



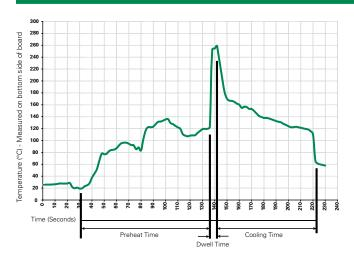
Note:

1. Rerating depicted in this curve is in addition to the standard derating of 25% for continuous operation.

Average Time Current Curves



Soldering Parameters - Wave Soldering



Recommended Process Parameters:

Wave Parameter	Lead-Free Recommendation		
Preheat:			
(Depends on Flux Activation Temperature)	(Typical Industry Recommendation)		
Temperature Minimum:	100°C		
Temperature Maximum:	150°C		
Preheat Time:	60-180 seconds		
Solder Pot Temperature:	260°C Maximum		
Solder Dwell Time:	2-5 seconds		

Recommended Hand-Solder Parameters:

Solder Iron Temperature: 350°C ± 5°C Heating Time: 5 seconds maximum

Note: These devices are not recommended for IR or Convection Reflow Process.

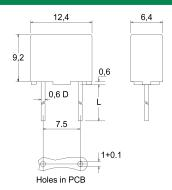


Product Characteristics

Materials	Base/Cap: Brown Thermoplastic Polyamide, UL 94V-0 Round Pins: Copper, Sn Plated		
Lead Pull Strength	10 N (IEC 60068-2-21)		
Solderability	260°C, ≤ 3s (Wave) 350°C, ≤ 1s (Soldering Iron)		
Soldering Heat Resistance	260°C, 10s (IEC 60068-2-20) 350°C, 3s (Soldering Iron)		

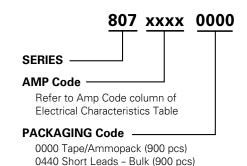
Operating Temperature	-40°C to +125°C (Consider re-rating)	
Climatic Category	-40°C/+85°C/21 days (IEC 60068-1, -2-1, -2-2, -2-78)	
Stock Conditions	+10°C to +60°C relative humidity 75% yearly average, without dew, maximum value for 30 days – 95%	
Vibration Resistance	24 cycles at 15 min. each (IEC 60068-2-6) 10 - 60Hz at 0.75mm amplitude 20 – 2000Hz at 10g acceleration	

Dimensions



LONG LEADS (L=18.8 +/-0.3mm) SHORT LEADS (L=4.3 +/-0.3mm)

Part Numbering System



Packaging

Packaging Option	Packaging Specification	Quantity	Quantity & Packaging Code	Reel Size
807 Series				
Tape & Ammopack	N/A	1,000	0000	N/A
Short Leads	N/A	1,000	0440	N/A

Disclaimer Notice - Information furnished is believed to be accurate and reliable. However, users should independently evaluate the suitability of and test each product selected for their own applications. Littelfuse products are not designed for, and may not be used in, all applications. Read complete Disclaimer Notice at: www.littelfuse.com/disclaimer-electronics.