SERIES 500 SWITCHES

SLIDE SWITCHES

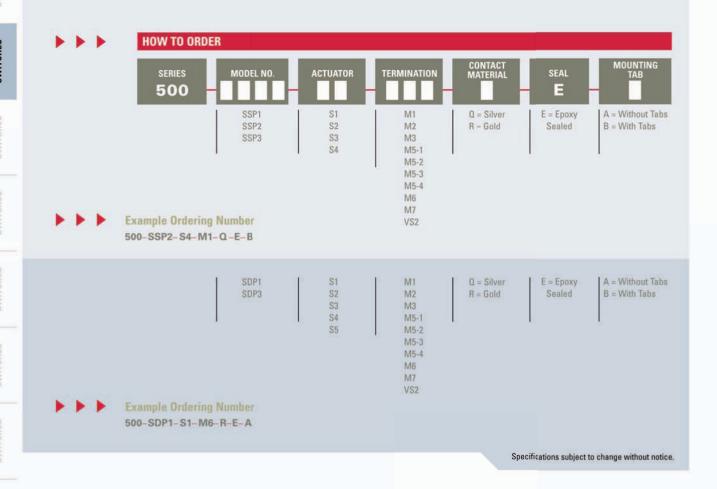


Contact Rating:	Gold, 0.4 VA @ 20 VAC or DC Silver, 5A @ 120 VAC, 2A @ 250 VAC cURus
Life Expectancy:	30,000 make-and-break cycles at full load
Contact Resistance:	10 m Ω max. typical @ 2-4 VDC 100mA for both silver and gold plated contacts
Insulation Resistance:	1,000 MΩ min.
Dielectric Strength:	1,000 V rms at sea level
Operating Temperature:	-30°C to 85°C

FEATURES & BENEFITS

- ► Single & double pole options
- ▶ Multiple actuator height options
- ► Panel & PC board mountable
- APPLICATIONS/MARKETS
- ► Computer servers/peripherals
- ► Consumer electronics
- ► Instrumentation
- ► Test & measurement

MATERIALS	
Case:	Diallyl phthalate (DAP), UL 94V0
Housing:	Stainless steel
Slide Handle:	Nylon UL 94HB
Contacts:	Silver or gold plated copper alloy



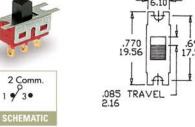
E+SWITCH

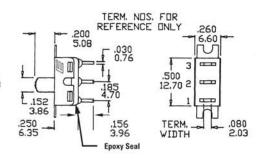
178

Phone: 800-867-2717 Fax: 763-531-8235

SPDT









Model No.	POS 1	POS 2	POS 3
SSP-1	ON	NONE	ON
SSP-2	ON	NONE	(ON)
SSP-3	ON	OFF	ON
Term, Comm.	2-1	OPEN	2-3

() = Momentary

DPDT

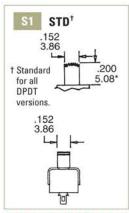


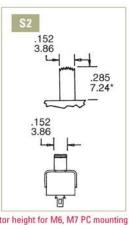


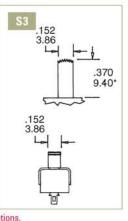


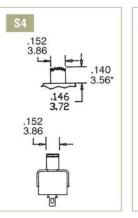
Model No.	POS 1	POS 2	POS 3
SDP-1	ON	NONE	ON
SDP-3	ON	OFF	ON
Term. Comm.	2-1, 5-4	OPEN	2-3, 5-6

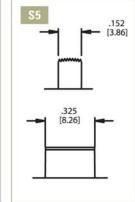
ACTUATOR OPTIONS





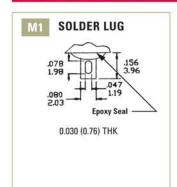


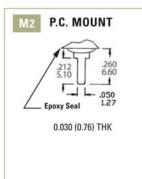


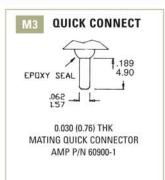


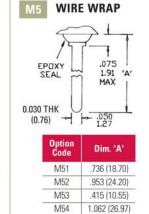
* Subtract 0.012 (0.301) from actuator height for M6, M7 PC mounting options.

TERMINATION OPTIONS









TACT

NAVIGATION SWITCHES

PUSHBUTTON SWITCHES

ROCKER SWITCHES

SLIDE SWITCHES

SNAP-ACTION SWITCHES

DIP

KEYLOCK SWITCHES

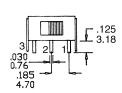
SERIES 500 SWITCHES

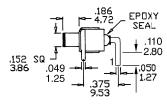
SLIDE SWITCHES

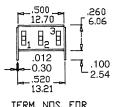
M6

SPDT

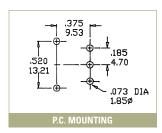








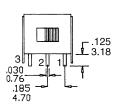


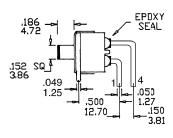


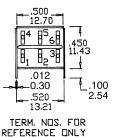
M6

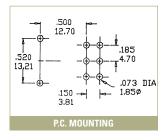
DPDT





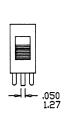


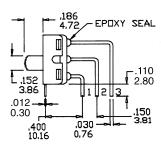


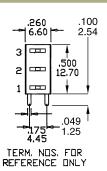


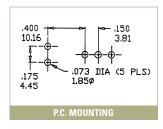
M7







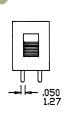


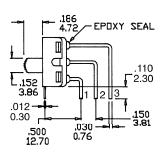


M7

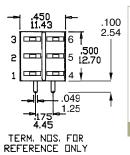
DPDT

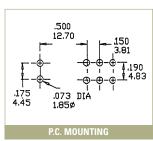






Phone: 800-867-2717



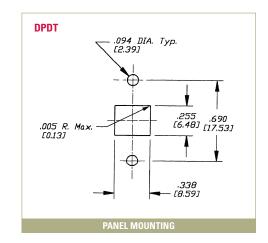


CAP

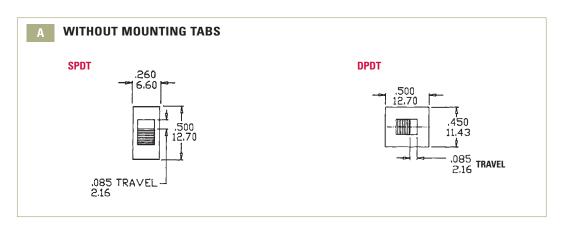
DETECTOR SWITCHES

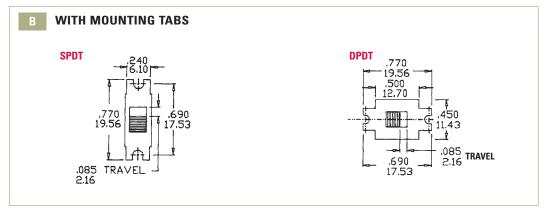
180

E+SWITCH®



MOUNTING TABS





CONTACT MATERIAL OPTIONS

Q

Fixed Terminal:	Silver plated copper alloy
Moving Contact:	Silver plated copper alloy
Rating:	5 Amps with resistive load @ 120VAC or 28VDC 2 Amps with resistive load @ 250VAC

R

Fixed Terminal:	Copper alloy with gold plate over nickel plate
Moving Contact:	Copper alloy with gold plate over nickel plate
Rating:	0.4 Volt-Amps (VA) max. @ 20V max. (AC or DC)

Mouser Electronics

Authorized Distributor

Click to View Pricing, Inventory, Delivery & Lifecycle Information:

E-Switch:

```
500SSP1S2M6QEA 500SSP3S1M2QEA 500SSP1S1M7REA 500SSP1S1M1QEB 500SSP3S1M7REA
500SSP1S3M6QEA 500SSP1S2M7QEA 500SSP1S1M6QEA 500SSP1S1M2QEA 500SSP1S1M6REA
500SSP1S1M2REA 500SSP1S1M7QEA 500SDP1S1M2QEA 500SDP1S1M2REA 500SSP3S2M1QEB
500SSP3S2M7QEA 500SSP3S3M1QEA 500SSP3S3M7REA 500SSP3S4M6QEA 500SSP3S4M6QEB
500SSP3S4M7QEA 500SDP1S1M51QEA 500SDP1S1M53QEA 500SDP1S1M6QEA 500SDP1S1M6REA
500SDP1S1M7REA 500SDP1S2M1QEB 500SDP1S2M2QEA 500SDP1S2M3QEB 500SDP1S2M6QEA
500SDP1S2M7QEA 500SDP1S3M2QEA 500SDP1S3M2REA 500SDP1S3M7REA 500SDP1S4M1QEB
500SDP1S4M2QEA 500SDP3S1M2QEB 500SDP3S1M6QEA 500SDP3S1M6QEB 500SDP3S1M7QEA
500SDP3S3M2QEA 500SDP3S4M2QEA 500SSP1S1M1REB 500SSP1S1M2QEB 500SSP1S1M2REB
500SSP1S1M51REA 500SSP1S1M6REB 500SSP1S2M2QEA 500SSP1S2M2REA 500SSP1S2M6QEB
500SSP1S2M6REA 500SSP1S2M7REA 500SSP1S3M1QEB 500SSP1S3M2QEA 500SSP1S3M6QEB
500SSP1S4M1QEA 500SSP1S4M1REB 500SSP1S4M2REA 500SSP1S4M6QEA 500SSP1S4M6QEB
500SSP1S4M6REA 500SSP1S4M7REA 500SSP2S1M2REA 500SSP2S2M7QEA 500SSP2S3M2REA
500SSP2S3M6REA 500SSP2S4M1QEB 500SSP2S4M6QEA 500SSP2S4M6REB 500SSP2S4M7QEA
500SSP2S4M7REB 500SSP3S1M1QEB 500SSP3S1M2REA 500SSP3S1M6QEA 500SSP3S1M6REA
500SSP3S1M7QEA 500SDP1S1M2QEB 500SDP1S3M1QEB 500SDP1S3M7QEA 500SDP1S4M7QEA
500SSP1S1M1QEA 500SSP1S1M1REA 500SSP1S1M7QEB 500SSP1S3M6REA 500SSP1S3M7QEA
500SSP1S3M7REA 500SSP1S4M1QEB 500SSP1S4M2QEA
                                             500SSP2S1M1QEB 500SSP2S4M1REB
500SSP3S1M1REB 500SSP3S2M1QEA 500SSP3S2M2QEA 500SSP3S3M1QEB 500SSP3S3M2QEA
500SSP3S3M7QEA 500SSP1S1M6QEB 500SSP1S4VS2REA 500SSP3S1M2REB 500SDP1S3M6REA
```