REVISION AX DESIGNED & DIMENSIONED IN MILLIMETERS[INCHES] -01 LEAD STYLE "THREADING" (SEE TABLE 7) DO NOT SCALE FROM THIS PRINT \emptyset 6.35 [.250] MS-01-02-L SHOWN (SEE NOTE 8) "A" REF (SEE TABLE 1) SUB-SO-XXXX-01-01-02 (SEE NOTE 8) 4.67±0.05 [.184±.002] NOTES: SO-XXXX-01-01-02-L SHOWN 1. DELETED 2. DELETED 3. DELETED 4. STANDOFFS TO BE USED WITH 1.57[.062]MIN THICK BOARDS THICK BOARDS. THREADED OPTIONS PCB MAX THICKNESS OF 3.16[.124] NOTE DELETED. 6. -01 LEAD STYLE ONLY AVAILABLE FOR BOARD STACK HEIGHTS -0515 THRU -0965. 7. -02 LEAD STYLE ONLY AVAILABLE FOR TOOLED BOARD STACK HEIGHTS, SEE TABLE 3, SHT 2 FOR TOOLED STACKS. 8. COMPONENTS ARE TO BE PACKAGED IN SEPARATE BAGS UNASSEMBLED AND NOT LABELED. COMBINE SEPARATE BAGS

BOARD STACK HEIGHT

FOR -01: SEE TABLE 1

FOR -02: SEE TABLE 3, SHEET 2 FOR -03: SEE TABLE 4, SHEET 3

FOR -04: SEE TABLE 5, SHEET 4 FOR -05: SEE TABLE 6, SHEET 5 FOR -06: SEE TABLE 8, SHEET 6

LEAD STYLE

-01: FEMALE THREAD/PRESS-IN (SEE FIG 1, SHT 1)

SEE NOTE 6

-02: MALE/MALE THREADED (SEE FIG 2, SHT 2) SEE NOTE 7

-03: MALE/FEMALE THREADED (SEE FIG 3, SHT 3) SEE NOTE 10

-04: FEMALE/PRESS-IN (SEE FIG 4, SHT 4) SFF NOTE 9

-05: FEMALE/FEMALE **THREADED** (SEE FIG 5 SHT 5)

a

-06: MALE/MALE THREADED (SEE FIG 6, SHT 6)

KIT OPTION

-N: NO HARDWARE (STANDOFF ONLY; SEE TABLE 2) LEAVE BLANK FOR KIT

LOCKING OPTION

-L: LOCKING COMPOUND (NOT AVAILABLE WITH -04 OR -N OPTION ON -01 AND -05 LEAD STYLES)

MATERIAL -01: 6061 ALUMINUM -02: 303 STAINLESS STEEL

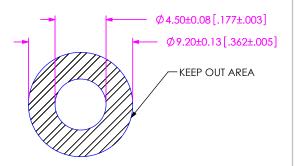
THREADING

SO-XXXX-XX-XX-XX-X

-01: #4-40

-02: M3 x 0.5 x 4.76mm

-03: M2 x 0.4 x 4.76mm



RECOMMENDED BOARD CUTOUT (PRESS-IN)

TABLE 1		
01 LEAD STYLE	AVAILABILITY	
BOARD STACK HEIGHT	"A"	
-0515	5.15 [0.203]	
-0575	5.75 [0.226]	
-0600	6.00 [0.236]	
-0690	6.90 [0.272]	
-0715	7.15 [0.281]	
-0815	8.15 [0.321]	
-0865	8.65 [0.341]	
-0915	9.15 [0.360]	
-0965	9.65 [0.380]	

TABLE 7					
STYLE	STYLE THREADING				
-01	#4-40 UNC 2A #4-40 UNC 2B				
-02	M3 x 0.5 6g M3 x 0.5 6H				
-03	M2 x 0.4 6g M2 x 0.4 6H				

UNLESS OTHERWISE SPECIFIED. DIMENSIONS ARE IN MILLIMETERS. TOLERANCES ARE:

DECIMALS **ANGLES** X.X: ±0.25 [.01] X.XX: ±0.05 [.002]

THIS DOCUMENT CONTAINS CONFIDENTIAL AND PROPRIETARY INFORMATION AND ALL DESIGN.

MANUFACTURING, REPRODUCTION, USE, PATENT RIGHTS AND SALES RIGHTS ARE EXPRESSLY RESERVED BY SAMTEC, INC. THIS DOCUMENT SHALL NOT BE DISCLOSED, IN WHOLE OR PART. TO ANY LINAUTHORIZED PERSON OR ENTITY NOR REPRODUCED, TRANSFERRED OR INCORPORATED IN AN OTHER PROJECT IN ANY MANNER WITHOUT THE EXPRESS

520 PARK EAST BLVD, NEW ALBANY, IN 47150 PHONE: 812-944-6733 FAX: 812-948-5047 e-Mail info@SAMTEC.com code 55322

DESCRIPTION

BOARD TO BOARD STANDOFF

DWG. NO

SO-XXXX-XX-XX-XX

BY: T.NEWTON 12/6/2007 SHEET 1 OF 7

FOR TOOLED HEIGHTS. 11. NOTE DELETED. REPRESENTS A CRITICAL DIMENSION.

9. -04 LEAD STYLE ONLY AVAILABLE FOR BOARD STACK HEIGHT -0165, -0175, -0310 AND -0318. 10. -03 LEAD STYLE ONLY AVAILABLE FOR TOOLED

BOARD STACK HEIGHTS, SEE TABLE 4, SHT 3.

IN ONE LARGER BAG WITH PART NUMBER AND QUANTITY.

13. STANDOFFS ARE DESIGNED .15MM LONGER THAN CONNECTOR STACK HEIGHTS TO ALLOW FOR PROCESSING VARIABLES.
 14. TORQUE TO 2.5 – 3.5 IN*LBS TO SECURE FASTENER IN A STATIC ENVIRONMENT

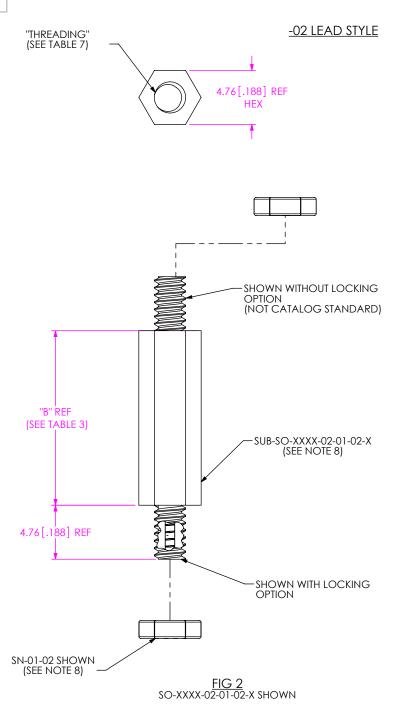
ASSUMING RECOMMENDED BOARD TO BOARD DISTANCES ARE ACHIEVED WITHOUT DAMAGE TO THE PCB, HARDWARE OR OTHER COMPONENTS.

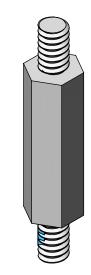
15. FOR -L OPTION, SPREAD LOCKING COMPOUND OVER 5 THREADS OR AT LEAST 0.105".

F:\DWG\MISC\MKTG\SO-XXXX-XX-XX-XX-MKT.SLDDRW

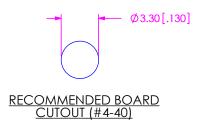
SEE PART CALL OUT FOR MATERIAL

DO NOT SCALE DRAWING





TAB	BLE 3	
02 LEAD STYLE		
AVAILA	ABILITY	
BOARD		
STACK		
HEIGHT	"B"	
-0515	5.15[.203]	
-0715	7.15[.282]	
-0865	8.65[.341]	
-1015	10.15[.400]	
-1115	11.15[.439]	
-1215	12.15[.478]	
-1315	13.15[.518]	
-1415	14.15[.557]	
-1515	15.15[.597]	
-1524	15.24[.600]	
-1615	16.15[.636]	
-1715	17.15[.675]	
-1890	18.90[.744]	
-1915	19.15[.754]	
-2015	20.15[.793]	
-2215	22.15[.872]	
-2515	25.15[.990]	
-3015	30.15[1.187]	



PROPRIETARY NOTE

THIS DOCUMENT CONTANS CONFIDENTIAL AND PROPRIETARY INFORMATION AND ALL DESIGN, MANUFACTURING, REPRODUCTION, USE, PATENT RIGHTS AND SALES RIGHTS ARE EXPRESSLY RESERVED BY SAMITEC, NC. THIS DOCUMENT SHALL NOT BE DISCLOSED, IN WHOLE OR PART, TO ANY UNAUTHORIZED PERSON OR ENTITY NOR REPRODUCED, TRANSFERRED OR INCORPORATED IN ANY OTHER PROJECT IN ANY MANNER WITHOUT THE EXPRESS WRITTEN CONSENT OF SAMITEC, IN samtec

520 PARK EAST BLVD, NEW ALBANY, IN 47150 PHONE: 812-944-6733 FAX: 812-948-5047 e-Mail info@SAMTEC.com code 55322

DO NOT SCALE DRAWING

DESCRIPTION:

BOARD TO BOARD STANDOFF

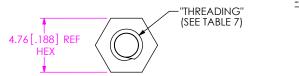
DWG. NO.

SO-XXXX-XX-XX-XX

SHEET SCALE: 1:0.333333

BY: T.NEWTON 12/6/2007

SHEET 2 OF 7



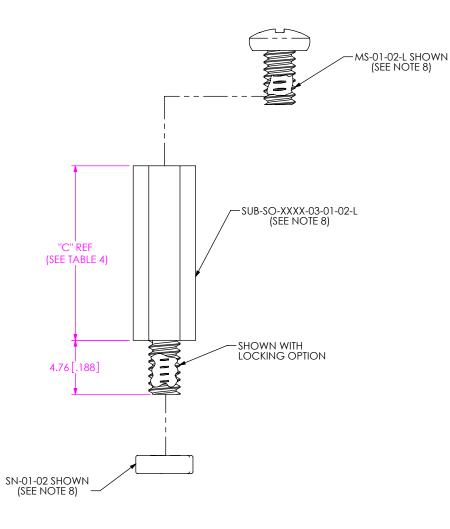
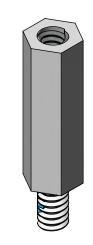


FIG 3
SO-XXXX-03-01-02-X SHOWN
(SAME AS -02 LEAD STYLE,
EXCEPT WHERE STATED)

TABLE 4			
03 LEA	O STYLE		
AVAILA	ABILITY		
BOARD			
STACK			
HEIGHT	"C"		
-0815	8.15[.321]		
-0865	8.65[.341]		
-0915	9.15[.360]		
-0965	9.65[.380]		
-1015	10.15[.400]		
-1115	11.15[.439]		
-1215	12.15[.478]		
-1315	13.15[.518]		
-1415	14.15[.557]		
-1515	15.15[.597]		
-1524	15.24[.600]		
-1615	16.15[.636]		
-1715	17.15[.675]		
-1890	18.90[.744]		
-1915	19.15[.754]		
-2015	20.15[.793]		
-2200	22.00[.866]		
-2215	22.15[.872]		
-2515	25.15[.990]		
-3015	30.15[1.187]		



PROPRIETARY NOTI

THIS DOCUMENT CONTAINS COMPIDENTIAL AND PROPRIETARY INFORMATION AND ALL BESIGN, MANUFACTURING, REPRODUCTION, USE, PATENT RIGHTS AND SALES RIGHTS ARE EXPRESSLY RESERVED BY SAMTEC, INC. THIS DOCUMENT SHALL NOT BE DESCLOSED, IN WHOLE OR PART, TO ANY UNAUTHORIZED PERSON OR ENTITY NOR REPRODUCET, THANSFERRE OR INCOPPORATE ON THE AVOITING THE EXPRESS WRITTEN CONSENSOR OF SAMTEC, INC.

samtec

520 PARK EAST BLVD, NEW ALBANY, IN 47150 PHONE: 812-944-6733 FAX: 812-948-5047 e-Mail info@SAMTEC.com code 55322

SHEET 3 OF 7

DO NOT SCALE DRAWING

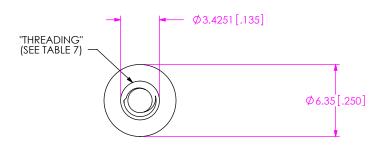
DESCRIPTION: BOARD TO BOARD STANDOFF

DWG. NO. SO-XXXX-XX-XX-XX-X

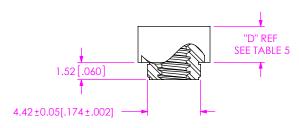
SHEET SCALE: 3:1

BY: T.NEWTON 12/6/2007

-04 LEAD STYLE

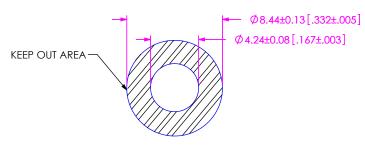






<u>FIG 4</u> SO-XXXX-04-01-02 SHOWN

TABLE 5			
04 LEAD STYLE			
AVAILABILITY			
BOARD			
STACK	"D"		
HEIGHT			
-0165	1.65[.065]		
-0175	1.75[.069]		
-0310	3.10[.122]		
-0318	3.18[.125]		



RECOMMENDED BOARD CUTOUT (PRESS-IN)

*	PROPRIETARY NOTE	*
THIS DO	CUMENT CONTAINS CONFIDENTIAL AND	
PROPRIE	ETARY INFORMATION AND ALL DESIGN,	
MANUFA	ACTURING, REPRODUCTION, USE, PATENT R	IGHTS
AND SAL	LES RIGHTS ARE EXPRESSLY RESERVED BY SA	MTEC,
INC. THIS	IS DOCUMENT SHALL NOT BE DISCLOSED, IN	WHOLE
OR PART	T, TO ANY UNAUTHORIZED PERSON OR ENTI	TY NOR
REPROD	DUCED, TRANSFERRED OR INCORPORATED IN	IANY
OTHER P	PROJECT IN ANY MANNER WITHOUT THE EX	PRESS
WRITTE	N CONSENT OF SAMTEC, INC.	

520 PARK EAST BLVD, NEW ALBANY, IN 47150 PHONE: 812-944-6733 FAX: 812-948-5047 e-Mail info@SAMTEC.com code 55322

TEN CONSENT OF SAMTEC, INC.

DO NOT SCALE DRAWING

DESCRIPTION:

BOARD TO BOARD STANDOFF

DWG. NO. SO-XXXX-XX-XX-XX-X

SHEET SCALE: 1:0.333333

BY: T.NEWTON 12/6/2007

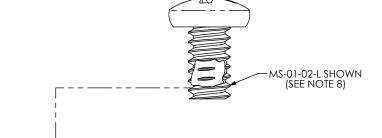
SHEET 4 OF 7

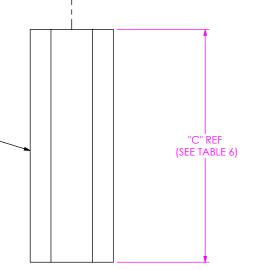


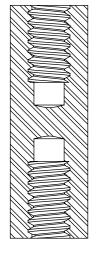
SUB-SO-XXXX-05-01-02-X

(SEE NOTE 8) -

-05 LEAD STYLE







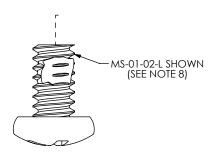
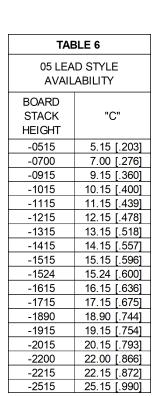


FIG 5 SO-XXXX-05-01-02-X SHOWN (SAME AS -02 LEAD STYLE, EXCEPT WHERE STATED)



PROPRIETARY NOTE

THIS DOCUMENT CONTAINS CONFIDENTIAL AND PROPRIETARY INFORMATION AND ALL DESIGN, MANUFACTURING, REPRODUCTION, USE, PATENT RIGHTS AND SALES RIGHTS ARE EXPRESSLY RESERVED BY SAMTEC, INC. THIS DOCUMENT SHALL NOT BE DISCLOSED, IN WHOLE OR PART, TO ANY UNAUTHORIZED PERSON OR ENTITY NOR REPRODUCED, TRANSFERRED OR INCORPORATED IN ANY OTHER PROJECT IN ANY MANNER WITHOUT THE EXPRESS WRITTEN CONSENT OF SAMTEC, INC.

520 PARK EAST BLVD, NEW ALBANY, IN 47150 PHONE: 812-944-6733 FAX: 812-948-5047 e-Mail info@SAMTEC.com code 55322

DO NOT SCALE DRAWING

DESCRIPTION:

BOARD TO BOARD STANDOFF

DWG. NO.

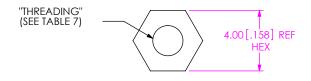
SO-XXXX-XX-XX-XX

SHEET SCALE: 1:1

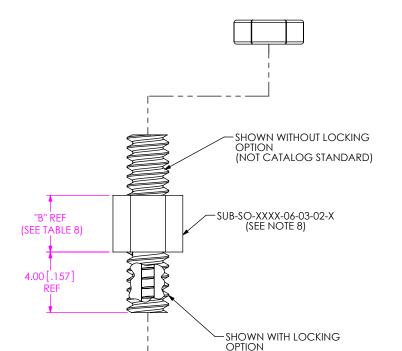
BY: T.NEWTON 12/6/2007

SHEET 5 OF 7

-06 LEAD STYLE



SN-03-02 SHOWN (SEE NOTE 8)



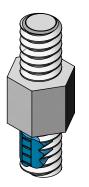
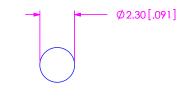


TABLE 8		
06 LEAD STYLE		
AVAILABILITY		
BOARD		
STACK		
HEIGHT	"B"	
-0375	3.75[.148]	



RECOMMENDED BOARD CUTOUT (M2 x 0.4)

PROPRIETARY NOTE

THIS DOCUMENT CONTANS CONFIDENTIAL AND PROPRIETARY INFORMATION AND ALL DESIGN, MANUFACTURING, REPRODUCTION, USE, PATENT RIGHTS AND SALES RIGHTS ANE EXPRESSLY RESERVED BY SAMITE, CIN. THIS DOCUMENT SHALL NOT BE DECLOSED, IN WHOLE OR PART, TO ANY UNAUTHORIZED PERSON OR ENTITY NOR REPRODUCED, TRANSFERRED OR INCORPORATED IN ANY WOTHER PROJECT IN ANY MANNER WITHOUT THE EXPRESS WRITTEN CONSENSOR OF SAMITE.

samtec

520 PARK EAST BLVD, NEW ALBANY, IN 47150 PHONE: 812-944-6733 FAX: 812-948-5047 e-Mail info@SAMTEC.com code 55322

DO NOT SCALE DRAWING

DESCRIPTION: BOARD TO BOARD STANDOFF

SO-XXXX-XX-XX-XX-X

SHEET SCALE: 4:1

BY: T.NEWTON 12/6/2007 SHEET 6 OF 7

FIG 6

SO-XXXX-06-03-02-X SHOWN (SAME AS -02 LEAD STYLE, EXCEPT WHERE STATED)

	TABL	E 2 - BON	1			
FINISHED GOOD	STANDOFF	QTY	SCREW	QTY	NUT	QTY
SO-XXXX-01-01-XX	SUB-SO-XXXX-01-01-XX	1	MS-01-XX	1	N/A	
SO-XXXX-01-01-XX-N	SUB-SO-XXXX-01-01-XX	1	N/A		N/A	
SO-XXXX-01-01-XX-L	SUB-SO-XXXX-01-01-XX	1	MS-01-XX-L	1	N/A	
SO-XXXX-02-01-XX	SUB-SO-XXXX-02-01-XX	1	N/A		SN-01-XX	2
SO-XXXX-02-01-XX-N	SUB-SO-XXXX-02-01-XX	1	N/A		N/A	
SO-XXXX-02-01-XX-L	SUB-SO-XXXX-02-01-XX-L	1	N/A		SN-01-XX	2
SO-XXXX-02-01-XX-L-N	SUB-SO-XXXX-02-01-XX-L	1	N/A		N/A	
SO-XXXX-03-01-XX	SUB-SO-XXXX-03-01-XX	1	MS-01-XX	1	SN-01-XX	1
SO-XXXX-03-01-XX-N	SUB-SO-XXXX-03-01-XX	1	N/A		N/A	
SO-XXXX-03-01-XX-L	SUB-SO-XXXX-03-01-XX-L	1	MS-01-XX-L	1	SN-01-XX	1
SO-XXXX-03-01-XX-L-N	SUB-SO-XXXX-03-01-XX-L	1	N/A		N/A	
SO-XXXX-05-01-XX	SUB-SO-XXXX-05-01-XX	1	MS-01-XX	2	N/A	
SO-XXXX-05-01-XX-N	SUB-SO-XXXX-05-01-XX	1	N/A		N/A	
SO-XXX-05-01-XX-L	SUB-SO-XXX-05-01-XX	1	MS-01-XX-L	2	N/A	
SO-XXXX-01-02-XX	SUB-SO-XXXX-01-02-XX	1	MS-02-XX	1	N/A	
SO-XXXX-01-02-XX-N	SUB-SO-XXXX-01-02-XX	1	N/A		N/A	
SO-XXXX-01-02-XX-L	SUB-SO-XXXX-01-02-XX	1	MS-02-XX-L	1	N/A	
SO-XXXX-02-02-XX	SUB-SO-XXXX-02-02-XX	1	N/A		SN-02-XX	2
SO-XXXX-02-02-XX-N	SUB-SO-XXXX-02-02-XX	1	N/A		N/A	
SO-XXXX-02-02-XX-L	SUB-SO-XXXX-02-02-XX-L	1	N/A		SN-02-XX	2
SO-XXXX-02-02-XX-L-N	SUB-SO-XXXX-02-02-XX-L	1	N/A		N/A	
SO-XXXX-02-03-XX-L	SUB-SO-XXXX-02-03-XX-L	1	N/A		SN-03-XX	2
SO-XXXX-03-02-XX	SUB-SO-XXXX-03-02-XX	1	MS-02-XX	1	SN-02-XX	1
SO-XXXX-03-02-XX-N	SUB-SO-XXXX-03-02-XX	1	N/A		N/A	
SO-XXXX-03-02-XX-L	SUB-SO-XXXX-03-02-XX-L	1	MS-02-XX-L	1	SN-02-XX	1
SO-XXXX-03-02-XX-L-N	SUB-SO-XXXX-03-02-XX-L	1	N/A		N/A	
SO-XXXX-03-03-XX	SUB-SO-XXXX-03-03-XX	1	MS-06-XX	1	SN-03-XX	1
SO-XXXX-03-03-XX-N	SUB-SO-XXXX-03-03-XX	1	N/A		N/A	
SO-XXXX-03-03-XX-L	SUB-SO-XXXX-03-03-XX-L	1	MS-06-XX-L	1	SN-03-XX	1
SO-XXXX-03-03-XX-L-N	SUB-SO-XXXX-03-03-XX-L	1	N/A		N/A	
SO-XXXX-05-02-XX	SUB-SO-XXXX-05-02-XX	1	MS-02-XX	2	N/A	
SO-XXXX-05-02-XX-N	SUB-SO-XXXX-05-02-XX	1	N/A		N/A	
SO-XXX-05-02-XX-L	SUB-SO-XXX-05-02-XX	1	MS-02-XX-L	2	N/A	
SO-XXX-05-03-XX	SUB-SO-XXX-05-03-XX	1	MS-06-XX	2	N/A	
SO-XXX-05-03-XX-L	SUB-SO-XXX-05-03-XX	1	MS-06-XX-L	2	N/A	
SO-XXXX-01-03-XX	SUB-SO-XXXX-01-03-XX	1	MS-06-XX	1	N/A	

PROPRIETARY NOTE

PROPRIETARY NOTE

THIS DOCUMENT CONTAINS CONFIDENTIAL AND
PROPRIETARY INFORMATION AND ALL DESIGN,
MANUFACTURING, REPRODUCTION, USE, PATENT RIGHTS
AND SALES RIGHTS ARE EXPRESSLY RESERVED BY SAMTEC,
INC. THIS DOCUMENT SHALL NOT BE DISCLOSED, IN WHOLE
OF PART, TO ANY UNAUTHORIZED PESCON OR ENTITY MOR
REPRODUCED, TRANSFERRED OR INCOMPORATED IN ANY
OTHER PROJECT IN ANY MANNEW MITHOUT THE EXPRESS
WRITTEN CONSENT OF SAMTEC, INC.

520 PARK EAST BLVD, NEW ALBANY, IN 47150

PHONE: 812-944-6733 FAX: 812-948-5047 e-Mail info@SAMTEC.com code 55322

DO NOT SCALE DRAWING

DESCRIPTION:

BY: T.NEWTON

BOARD TO BOARD STANDOFF

DWG. NO.

SO-XXXX-XX-XX-XX 12/6/2007 SHEET 7 OF 7

SHEET SCALE: 4:1